EVOLVE

VIDEO RESOURCE BOOK

Carolyn Clarke Flores, Noah Schwartzberg, and Stephanie Thornton

2



CAMBRIDGE UNIVERSITY PRESS

University Printing House, Cambridge CB2 8BS, United Kingdom

One Liberty Plaza, 20th Floor, New York, NY 10006, USA

477 Williamstown Road, Port Melbourne, VIC 3207, Australia

314-321, 3rd Floor, Plot 3, Splendor Forum, Jasola District Centre, New Delhi - 110025, India

79 Anson Road, #06-04/06, Singapore 079906

Cambridge University Press is part of the University of Cambridge.

It furthers the University's mission by disseminating knowledge in the pursuit of education, learning and research at the highest international levels of excellence.

www.cambridge.org

Information on this title: www.cambridge.org/9781108407885

© Cambridge University Press 2019

This publication is in copyright. Subject to statutory exception and to the provisions of relevant collective licensing agreements, no reproduction of any part may take place without the written permission of Cambridge University Press.

First published 2019

20 19 18 17 16 15 14 13 12 11 10 9 8 7 6 5 4 3 2 1

Printed in the United Kingdom by Latimer Trend

A catalogue record for this publication is available from the British Library

ISBN 978-1-108-40524-9 Student's Book

ISBN 978-1-108-40505-8 Student's Book A

ISBN 978-1-108-40917-9 Student's Book B

ISBN 978-1-108-40526-3 Student's Book with Practice Extra

ISBN 978-1-108-40506-5 Student's Book with Practice Extra A

ISBN 978-1-108-40919-3 Student's Book with Practice Extra B

ISBN 978-1-108-40898-1 Workbook with Audio

ISBN 978-1-108-40863-9 Workbook with Audio A

ISBN 978-1-108-41192-9 Workbook with Audio B

ISBN 978-1-108-40516-4 Teacher's Edition with Test Generator

ISBN 978-1-108-41065-6 Presentation Plus DVD-ROM

ISBN 978-1-108-41202-5 Class Audio CDs

ISBN 978-1-108-40788-5 Video Resource Book and DVD

ISBN 978-1-108-41446-3 Full Contact with DVD

ISBN 978-1-108-41153-0 Full Contact A with DVD

ISBN 978-1-108-41412-8 Full Contact B with DVD

Additional resources for this publication at www.cambridge.org/evolve

Cambridge University Press has no responsibility for the persistence or accuracy of URLs for external or third-party internet websites referred to in this publication, and does not guarantee that any content on such websites is, or will remain, accurate or appropriate. Information regarding prices, travel timetables, and other factual information given in this work is correct at the time of first printing but Cambridge University Press does not guarantee the accuracy of such information thereafter.

CONTENTS

INTRODUCTION	V
ABOUT THE EVOLVE VIDEO RESOURCE BOOK	ix
WORKSHEETS	
DRAMAS	
Episode 1: Connections	1
Episode 2: Work and study	5
Episode 3: Let's move	9
Episode 4: Good times	13
Episode 5: Firsts and lasts	17
Episode 6: Buy now, pay later	21
Episode 7: Eat, drink, be happy	25
Episode 8: Trips	29
Episode 9: Looking good	33
Episode 10: Risky business	37
Episode 11: Me, online	41
Episode 12: Outdoors	45
DOCUMENTARIES	
Unit 2: 24 hours in Tokyo	49
Unit 4: A year of festivals	53
Unit 6: The end of the mall?	57
Unit 8: Vacation time	61
Unit 10: Risks on the job	65
Unit 12: Extreme weather	69
TEACHING NOTES	
DRAMAS	74
DOCUMENTARIES	98
VIDEO SCRIPTS	110

ACKNOWLEDGMENTS

The authors and publishers acknowledge the following sources of copyright material and are grateful for the permissions granted. While every effort has been made, it has not always been possible to identify the sources of all the material used, or to trace all copyright holders. If any omissions are brought to our notice, we will be happy to include the appropriate acknowledgments on reprinting and in the next update to the digital edition, as applicable.

Key: B = Below, BR = Below Right, CL = Centre Left, CR = Centre Right, T = Top, TL = Top Left, TR = Top Right.

Photograph

The following photographs are sourced from Getty Images:

Video Resource Book: p.1 (L): Liang Hong/Moment; p.1 (R): Sungjin Kim/ Moment; p.12 (TL) Hero Images; p.12 (TR) Pete Saloutos/Blend Images; p.12 (CL): Christopher Kimmel; p.12 (CR): technotr/E+; p.17: KidStock/Blend Images; p.20 (L) martin-dm/E+; p.20 (C): David Sacks/DigitalVision; p.20 (R): GoodLifeStudio/E+; p.21 (TL): Hirun Laowisit/EyeEm; p.21 (TC): PhotoAlto/ Odilon Dimier/PhotoAlto Agency RF Collections; p.21 (TR): CreativeDream/ iStock/Getty Images Plus; p.21 (BL): Image Source; p.21 (BC): Paul Burns/ Blend Images; p.21 (BR): lan Maxwell/EyeEm; p.25 (L): LauriPatterson/E+; p.25 (C): Eugene Mymrin/Moment; p.25 (R): Alice Day/EyeEm; p.32: martin-dm/ E+; p.33: kamisoka/E+; p.40: Peoplelmages/E+; p.41: Busakorn Pongparnit/ Moment; p.45: nycshooter/E+; p.48: Andreas Ulvdell/Folio Images; p.49 (L): Jedrzej Kaminski/EyeEm; p.49 (R): Benjamin Van Der Spek/EyeEm; p.53 (TL): YouraPechkin/E+; p.53 (TR): Katsumi Murouchi/Moment; p.53 (CL): Jeremy Villasis/Moment; p.53 (CR): Jordan Gazdik/EyeEm; p.56 (L): Mirko Vitali/EyeEm; p.56 (C): Van Huong Mai/EyeEm; p.56 (R): Katama Mittkov/EyeEm; p.57 (TL): Vostok/Moment; p.57 (TC): Erik Isakson/Blend Images; p.57 (TR): Westend61; p.57 (CL): Kypros/Moment; p.57 (C): Darryl Leniuk/DivitalVision; p.59 (L): Paul Bradbury/Caiaimage; p.59 (C): mixetto/E+; p.59 (R): eclipse_image/E+; p.60: lain Masterton/Canopy; p.65: Hero Images. Videos: E5: Andrew Rowat/Stone; Gary Burke/Moment; Alfred Huber/EyeEm; jamesharrison/RooM. U2: Korkusung/ iStock Editorial/Getty Images Plus; U4: Westend61; John Elk III/Lonely Planet Images; U8: Yuri_Arcurs/E+.

Video

The following videos are sourced from Getty Images: E1: ABC Studios; Tribune Broadcasting - Joan De Jesus; Chuck and Sarah Fishbein/Iconica Video; E7: Will Campbell/Creatas Video; ReeldealHD Ltd./ Verve+; Brad S. Zerivitz - Footage/Getty Images; Tribune Broadcasting - Kelsey Kind; U2: vichie81/Creatas Video; Samuel Cockedey/one80; Rudy Maxa's World/Verve; Frank Datzer Jr./Verve; Yuji Kotani/Photodisc; basketman23/ Creatas Video; Toshi Sasaki/Image Bank Film; Gary Conner/Image Bank Film; The Film and Music Co./Verve; SimonSkafar/Creatas Video; NewsHour Productions – Footage/Getty Images Editorial Footage; Toshi Sasak/Photodisc; Bronek Kaminski/one80: Signature; thaiview/Creatas Video; Michael H/ Verve+; Discovery FootageSource; Fuji Television Network, Inc./Image Bank Film; Big Circle Pictures/Image Bank Film; Big Circle Pictures/Image Bank Film: Signature; staticnak1983/Creatas Video; mith 67/Creatas Video; Stereoscreen Audiovisual Productions GmbH/U/Image Bank Film; U4: phaitoons/Vetta; Gary Conner/Image Bank Film; Fraser Hall/Image Bank Film; Hin255/Vetta; Easy Company/Creatas Video; Dorian Weber/Photolibrary Video; [Genesis] – Korawee Ratchapakdee/Moment Video RF; ER Productions Ltd/DigitalVision; ER Productions Ltd/Iconica Video: Signature; RoGa_Pictures/Creatas Video; on the go/Moment Video RR; Brigitte Blättler/Moment Video RF; Geoff Tompkinson/one80; Dr. Morley Read/Oxford Scientific Video; A&E Television Networks/Image Bank Film; Dani Tapia/Moment Video RR; WW News/Image Bank Film; Roadtrippers Inc/Moment Video RR; Bart Sadowski/DigitalVision; aislan13/Creatas Video; Zig Urbanski/Oxford Scientific Video; benmoss/Creatas Video; Press Association; Joseph Carter – Footage/Getty Images Editorial Footage; NYonAir/DigitalVision; Faithfulshot/Image Bank Film; HACK CG/ Creatas Video; U6: cautionfilm/Creatas Video; SimonSkafar/Creatas Video; vichie81/Creatas Video; THRE3/Vetta; Gregory Christopher Lindsey/Image Bank Film; tawattiw/Creatas Video; The Lighthouse Film Co, Inc.; GMVozd/ Creatas Video; MADO Productions/Image Bank Film: Signature; gilaxia/ Vetta; Sitti_/Creatas Video; andresr/Creatas Video; querbeet/Creatas Video; The Lighthouse Film Co, Inc.; Thomas Barwick/Image Bank Film: Signature; andjic/Vetta; Rudy Maxa's World/Image Bank Film; sutichak/Creatas Video; jal/wlp/Image Bank Film; Geoff Tompkinson/Iconica Video; ReeldealHD Ltd./ Verve+; Henglein And Steets/Image Bank Film; Ambimotion/Creatas Video+/

Getty Images Plus: U8: Blend Motion/Photolibrary Video: Mark Andersen/ Image Bank Film: Signature; FilmColoratStudio/Creatas Video; Yellow Dog Productions Inc./Image Bank Film: Signature; Wenjie Dong/Creatas Video; WW News/Image Bank Film; Eastfootage/Image Bank Film; Ibnu Lukman/ Moment Video RR; luobin17/Creatas Video; WGBH Stock Sales/Image Bank Film; topnatthapon/Creatas Video; Eastfootage/Image Bank Film; Ariel Skelley/ Image Bank Film: Signature; DroneBase/DigitalVision; Blend Motion/Verve+; Jearayuth/Creatas Video; Chuck and Sarah Fishbein/Iconica Video; Chuck and Sarah Fishbein/Iconica Video: Signature; SimonSkafar/Creatas Video; Assembly/Image Bank Film: Signature; Spoonfilm/Moment Video RR; simonkr/ Creatas Video; U10: Laurence Dutton/Vetta; DonHammond/Vetta; Thomas Noesner/Image Bank Film; Calisproducties/Creatas Video+/Getty Images Plus; Alexevnovikov/Creatas Video+/Gettv Images Plus: Filming/Vetta: Gorodenkoff/ Creatas Video+/Getty Images Plus; Discovery FootageSource; Simonkr/ one 80: Signature; www.filmsbyben.com/Moment Video RR; Andresr/Creatas Video; ER Productions Ltd/DigitalVision; 7activestudio/Creatas Video+/Getty Images Plus; Arthur Cauty/Moment Video RF; Nanhatai8/Creatas Video; Marc Romanelli/Image Bank Film: Signature; Kardaska/Creatas Video+/Getty Images Plus; Stevecoleimages/Creatas Video; SimonSkafar/Vetta; Dennis Welsh/Image Bank Film; Mack2happy/Creatas Video; HeroImagesFootage/Creatas Video; Rocketclips/Verve+; Slavemotion/Creatas Video; Blacklight Productions LLC/ Image Bank Film; Sky News/Film Image Partner; Skyworks/Image Bank Film; U12: Steve Romano/Velocity Media Systems Inc./Image Bank Film; joakimbkk/ Creatas Video; imagodevita/Image Bank Film; Anurug/Creatas Video; plusphoto/Creatas Video; OlehSlepchenko/Creatas Video+/Getty Images Plus; simonkr/Creatas Video; Stu Forster/Getty Images Editorial Footage; ITN; Rufous52/Vetta; Alister Chapman Natural Extremes Specialist/Oxford Scientific Video; Jeff_Dotson/Creatas Video; David Fortney/Iconica Video; Elaine Ruiz -Footage/Image Bank Film; DroneBase/DigitalVision; Eric Overton/Creatas Video+/Getty Images Plus; Warren Faidley/Image Bank Film; Faithfulshot -Footage/Getty Images Editorial Footage; CrowdSpark; Photokanok/Creatas Video; Robert W Glusic/Corbis Video.

Audio

The following musical clips are sourced from Getty Images: Intro & E4: Dmitriy Shironosov/SoundExpress; E1: Sergii Pavkin/SoundExpress; E2: Jason Garner/SoundExpress; E3: Roman Gaditskii/SoundExpress; Andrea Bellina/SoundExpress; E4 & E5: Serhii Kot/SoundExpress; E6: supermonkey/ SoundExpress; E7: United Sonic Alliance/SoundExpress; Tim Morris/ SoundExpress; E8 & E9: Sergey Chuprina/SoundExpress; E10, E11 & E12: Serhii Kot/SoundExpress; U2: Adam Pasztor/SoundExpress; Andrzej Mielcarek/ SoundExpress; Bobby Bier/SoundExpress; Cuttlefish Music/SoundExpress; U4: piccadillyCircus/SoundExpress; Oleg Gorbunov/SoundExpress; Denbo/ SoundExpress; Acuna Digital/SoundExpress; Cuttlefish Music/SoundExpress; U6: softpiano/SoundExpress; RFM/SoundExpress; Cinematic Designs/ SoundExpress; Cuttlefish Music/SoundExpress; U8: Dmitri Skliarov/ SoundExpress; Golden Ear/SoundExpress; Erika Gonzalez/SoundExpress; Cuttlefish Music/SoundExpress; U10: Camera Sintetica/SoundExpress; Derridon/Sound Effects; David weston/Sound Effects; Alexey Korepanov/ SoundExpress; David Ternyik/Sound Effects; James Shepard/SoundExpress; Vytenis Misevicius/SoundExpress; U12: Andrzej Mielcarek/SoundExpress; craig goult/SoundExpress; John Campos/SoundExpress; Cuttlefish Music/ SoundExpress.

Audio production by CityVox, New York. Commissioned video by People's TV.

INTRODUCTION: TO THE TEACHER

VIDEO IN THE WORLD – AND IN THE CLASSROOM

Digital video has made a huge impact on all of our lives, both in the professional sphere and in our free time, because now videos can be made and shared through digital devices incredibly easily. New video genres are created all the time; videos go viral; and we can view videos on our smartphones, tablets, and laptops anytime. It is second nature now for students to see videos on platforms such as YouTube, social media, or news organizations – we are basically documenting our lives through the moving image. These days we communicate, socialize, do business, and learn all through the medium of video.

"We are basically documenting our lives through the moving image."

English language learning is, of course, no different; many students now study online with learning management systems, download apps that help them in class or with studying, and even (for good or bad) choose a teacher they learn from on video chat.

For all these reasons, we expect to see video in our courses, and we expect to teach with video. But why is video so important in the first place?

THE IMPORTANCE OF VIDEO

Video is an immersive and immediate medium, and nearly all learners respond well to its inclusion in class. Younger students, who are used to such visual stimuli from an early age, often find it especially engaging and motivating. Because people connect to visual content more immediately than to written text, video can be a perfect vehicle for fostering critical thinking, intercultural awareness, and other life skills. Similarly, information transmitted by visual media can be more memorable for students, and viewing images can ease the perceived cognitive challenge of learning the language.

DIFFERENT WAYS TO USE VIDEO

When video was first introduced in language classrooms, it was largely exploited in the same way as audio. Students would watch a clip and use it as a model for their spoken output or as a way of acquiring new grammar or vocabulary in context. This can be referred to as using video for **language focus**.

Subsequently, video was employed for other kinds of **skills practice** such as listening. Indeed, answering comprehension questions based on a video transcript has remained a very popular task type to this day. Closed-answer questions (e.g., true/false) may be useful, but including open-ended questions as well offers more opportunities for students to negotiate meaning.

While these are still valuable ways to exploit the form, there are other roles that video can play. For example, focusing on **visual stimuli** can be an interesting alternative. For basic level learners, this could take the form of a simple visual memory test in which students have to recall everything that they saw in the clip or check appropriate boxes. For more advanced learners, students could order the visual images, create a narrative based around them (which they could then role play if necessary), or have discussions or debates on the information in the video. Whatever the task, the idea is that students are engaged only with the visual content. This works well with students who are more visual learners and who often do not respond well to standard language-based tasks. Another advantage of this approach is that students take a more active role rather than passively answering questions.

Focusing on the visual aspect of video material can be very straightforward. For example, you could ask students to watch the clip without sound or subtitles or to freeze-frame a clip and ask students to describe what is going on or hypothesize about what will happen next. Working with "image only" also means that students can create their own dialogues based on body language, for example, and then compare that with the original.

Of course, these pedagogical uses – language focus, skills practice, visual stimuli – are not mutually exclusive. They can be combined easily in a longer task sequence that involves different activities. For example, one possible sequence could start with comprehension work, moving on to active response questions based on the visual elements, and then to a review of key vocabulary items that appear in the clip.

Finally, video can be used as a **resource**. In this case, the focus is purely on the content of the clip, and there is no language agenda. Such an approach is useful for a Content and Language Integrated Learning (CLIL) framework, as well as in a "flipped learning" scenario, where students can watch video material at home and then come prepared to work with it in a subsequent face-to-face class. This use of video has multiple benefits: it can make homework seem attractive, it saves classroom time, and it can allow for more interaction in class.

BUILDING ADDITIONAL SKILLS: VISUAL LITERACY

With our society becoming more dependent on the visual image, it is important to bear in mind the importance of **visual literacy** as a skill to be developed with students. Following is a framework of how this can be incorporated in a practical way into task design.

Essentially, we can view all images from three clear dimensions: **affective**, **compositional**, and **critical**. Affective questions ask students how the video made them feel, if they could identify with a particular character, if the clip was positive or negative in nature, and so on. Compositional questions focus on the cinematic elements that the student can see: for example, how the clip is framed, if there is any text that accompanies the image, and from what point of view the clip was shot. Finally, the critical dimension would focus on questions such as: What message does the video transmit? Who created it? For whom? For what purpose?

This three-pronged framework may be helpful when working with any moving images, especially for creating your own questions about videos that you find online and want to use in class.

AUTHENTICITY: THE IMPORTANCE OF LEVEL AND GENRE

Video is generally well received in the classroom, but what kind of material will get the best results? Generally speaking, authentic videos –videos that students might watch themselves – are hugely beneficial to learners because they bridge the gap between the classroom world and students' lives outside of class. However, if you are going to use authentic material, think carefully about how much listening comprehension is required on the students' part. It may well be too challenging in terms of language, length, context, or speed of delivery. If, however, the clip is visually rich and doesn't include too much difficult language, then it could be used for a variety of different purposes and levels. This is what is known as "grading the task, not the text."

Combining authentic material with videos deliberately made for the classroom is a good strategy, though the balance will necessarily vary from level to level. From intermediate level and above, it's a good idea to incorporate more authentic material. At more basic levels, students require the support of more language-controlled videos. A happy medium, or "semi-authentic" material, can also work well. For example, an authentic clip could be used with subtitles or have a new graded voice-over in which more simplified language is used. In this way, students get the exposure to authenticity but in a more accessible format.

It is a good idea to choose topics that engage students' interest, using the types of clips that students might watch themselves outside of class. For example, if your students are older teens, then vlog (video blog) categories such as *how-to videos*, *game walkthroughs*, *unboxing*, *react* or *challenge* videos are all genres that students would love. These videos could then become good models for your students' own video projects.

ENCOURAGING CREATIVITY: STUDENTS' OWN VIDEOS

There is a good chance that motivation and engagement will increase if students are given the chance to work with video in not just a critical but also a creative way. By creative, we refer to students' creative responses to a clip, but also to actually making their own videos and bringing them to class.

So, when using the video material in EVOLVE, consider ways in which the activities can be expanded upon by getting students to produce their own videos. For example, when an EVOLVE video shows an aspiring YouTube chef, students could respond by using that clip as a model for their own favorite video recipes. This is also an excellent way to encourage group work. Students can collaborate to brainstorm ideas and structure, shoot, and edit the clip, with each learner adopting a different role – scriptwriter, actor, filmmaker, editor, and so on.

Once students have made their videos, it can be beneficial to show the videos in class. This allows for a good deal of discussion, evaluation, and peer learning, as well as a lot of fun!

Students now expect video to play an important role in class, but choosing the video content and deciding how best to exploit it can be tricky even for experienced teachers. I hope that this short introduction has provided you with some useful ideas and support to make the most of video in and outside of class.

Ben Goldstein

ABOUT THE EVOLVE VIDEO RESOURCE BOOK

EVOLVE

EVOLVE is a six-level American English course for adults and young adults, taking students from beginner to advanced levels (CEFR A1 to C1). Drawing on insights from language teaching experts and real students, EVOLVE is a general English course that gets students speaking with confidence. This student-centered course covers all skills and focuses on the most effective and efficient ways to make progress in English.

What makes EVOLVE special?

- Peer models and content from real students.
- Bite-sized learning and mobile phone activities for inside and outside the classroom.
- Dedicated speaking lessons based on immersive tasks.
- Integrated teacher development in the Teacher's Edition.

The EVOLVE Video Resource Book with DVD supports the course and brings a fresh context to the language presented in the Student's Book.

THE EVOLVE VIDEO TYPES

The EVOLVE Video Resource Book with DVD offers two types of video to provide contextualized use of the language in the Student's Book and engage students' interest.

DRAMA

These delightful fictional episodes feature a cast of four main characters in relatable situations. The scenarios show clear, natural models for the target language from the Student's Book and provide a view into culture and everyday life in North America. Humorous and compelling storylines enhance student engagement and provide springboards for discussion. Each video is 3 to 5 minutes long.



DOCUMENTARY

These nonfiction videos use dynamic visuals and level-appropriate voice-over narration to bring target language from the Student's Book to life. They extend the theme in the Student's Book in new directions, allowing students to use and personalize the language they've learned in new contexts. The videos cover a range of thought-provoking nonfiction topics, including travel, human interest, and science. Each video is 2 to 3 minutes long.



The EVOLVE Level 2 Video Resource Book with DVD contains 18 videos. The following chart shows which videos correspond to each unit of the Student's Book. There are two videos each for Units 2, 4, 6, 8, 10, and 12.

Student's Book Unit	1	2	3	4	5	6	7	8	9	10	11	12
Drama	✓	1	1	1	1	1	1	1	1	1	1	1
Documentary		1		1		1		1		1		1

EVOLVE VIDEO RESOURCE BOOK

The EVOLVE Video Resource Book, for use by teachers only, contains photocopiable worksheets and teaching notes for each of the 18 videos.

WORKSHEETS

The video worksheets focus learners' attention and enable students to get the most out of their video lesson.

- The *Before you watch* section activates students' schema and previews and reviews key language in the video. It often includes a guessing or prediction task to build students' ability to predict or guess what will happen in the video.
- The While you watch section scaffolds and supports student understanding of the video. Learners complete comprehension activities, notice key language, and practice their critical thinking skills.
- In the After you watch section, students react to the video content and consolidate the target language with communicative, personalized activities. Students practice their critical thinking skills and connect the videos' content to their lives and the world around them.

If you wish to add supplementary tasks, the **timing** of these activities is all-important. Always bear in mind *when* you want the learners to carry them out. As a general rule, establish the purpose of the tasks prior to viewing, but don't overload the students while they are actually watching.

TEACHING NOTES

The teaching notes (two pages) for each video provide clear, step-by-step instructions for teaching with the video and the accompanying worksheets. Answer key boxes for each exercise make checking answers easy. A short paragraph summarizes the video's content, while the **Language summary** provides a list of the topics, functions, grammar, and vocabulary from the Student's Book that are used in the video.


VIDEO SCRIPTS

Full video transcripts in the back of the book can be used for reference or as springboards to your own classroom activities, such as role playing, cloze activities, and language focus tasks.

CONNECTIONS

BEFORE YOU WATCH

Read about Rick and the people in his life. Then put the words in order to write questions.



My name's Rick. I live and work in New York.



I'm from Seattle, but my grandparents live in Seoul, South Korea.



These are my friends, Eduardo, Noemi, and Christina. Noemi also works with me at my parents' business here in New York.



This is my favorite dish. It's vegetables and rice. I hope my friends like it!

1	his / name / is / What / ?
2	his / are / names / What / friends' / ?
3	is / Rick / Where / from / ?

4	Where /	his /	live /	grand	lparents	5 / C	lo/	:
---	---------	-------	--------	-------	----------	-------	-----	---

5	is / Who / Rick's / coworker / ?
6	his / favorite / is / dish / What / ?

В	Answer the o	uestions in	exercise A	about Rick's	friends	and family
---	--------------	-------------	------------	--------------	---------	------------

1	
2	
3	
4	
5	
6	

Do you have a favorite dish? What is it? Where do you eat it? Can you cook it?

A Who does these things? Check (/) the correct people. Then circle the correct possessive in each sentence. (You will check two people for some things.)









Who	Rick	Eduardo	Christina	Noemi
1 misses five calls on his her phone?		✓		
2 cooks his / her grandparents' favorite dish?				
3 calls Rick on his / her phone?				
4 gives his / her phone to Eduardo?				
5 lets his / her friends into the apartment?				
6 tells the girls where to put her / their umbrellas?				
7 puts away his / her umbrella?				
8 always makes extra food for his / her friend?				

- B Each sentence has two mistakes. Rewrite the sentences so they are correct.
 - 1 Christina has a problem with their phone.

Eduardo has a problem with his phone.

- 2 Christina says her apartment is very messy.
- 3 Rick and Noemi put away her umbrellas.
- 4 Eduardo brings dessert for his friends.
- 5 Eduardo always makes extra for their friend, Noemi.
- 6 Noemi hates her cooking.

C Who says these things? Check (✓) the correct people.

	Eduardo	Noemi	Rick	Christina
1 Wow. It smells great.				
2 Where's Eduardo? Where's his phone?				
3 Come on, Eduardo! Let us in!				
4 There's a lot of rain out there.				
5 OK, guys. Let's eat!				

D	Pu	ut the sentences in the order they happen in the video (1–7).							
		The friends sit down to eat.							
		Rick serves his grandparents' favorite dish.							
	Noemi and Christina arrive.								
		1 Eduardo looks out the window.							
		Christina puts away her umbrella.							
		Eduardo says the food smells great.							
		Rick and Eduardo speak on the phone with Noemi and Christina.							
Ε	Co	omplete the sentences with the words you hear. Which words show surprise?							
	1	! It smells great.							
	2	No. That's mine. That's							
	3	, Eduardo! Let us in!							
	4	! What do you mean?							
	5	It's my I Yoon family special							



AFTER YOU WATCH

A Answer the questions.



- 1 What does it mean when Christina says, "Very Eduardo"?
- 2 Are you tidy or messy?
- 3 How do your friends describe you? Is there something your friends make fun of?

GLOSSARY

make fun of (v) to make a joke about someone or something

PAIR WORK How would you describe Christina, Noemi, and Rick? Why? Share your answers with a partner. Did you describe them the same way or differently?

Eduardo is very tidy because everything has a place in his apartment.

Christina is ... because ...

Noemi is ... because ...

Rick is ... because ...

C PAIR WORK Choose a photo of a person on your phone. It can be a friend, family member, or coworker. Ask and answer questions about your pictures.



WORK AND STUDY

BEFORE YOU WATCH

- A Match the words (1-8) with the definitions (a-h).
 - 1 printer _____ a a request for something in return for payment
 - 2 labelb the planning of buildings
 - 3 course _____ c drawing to show how something is planned and made
 - 4 design ____ d a machine that produces writing on paper
 - 5 architecture _____ e a smaller copy of an object used to show how it works or what it looks like
 - 6 model f a small piece of paper that gives information about the thing it is fixed to
 - 7 spill g a series of lessons about a subject
 - 8 order h to pour liquid by mistake
- B Match the pictures (A–C) with the sentences (1–3). What expression shows unhappiness?







- 1 Those are the wrong ones. You need these ones.
- 2 Ugh. Rick! What does he want now? _____
- **3** What are all those models? And that textbook?
- C PREDICT Where is Noemi? What job does she do? Why is she unhappy?



- A Were your predictions from exercise C on page 5 correct? Where is Noemi? What job does she do? Why is she unhappy?
- B Who says or does these things? Check () the correct person. (You will check two people for one thing.)

Who	Noemi	Rick
1 needs a vacation?		
2 takes a course every Tuesday and Thursday?		
3 loves design?		
4 wants to get more coffee?		
5 spills coffee?		
6 runs from one room to another?		
7 has parents in South Korea?		

C Complete these questions with the words you hear. Notice how Noemi and Rick ask and repeat questions to get information and solve problems.

1	Rick	Noemi? Is that you? Is 1		?	
	Noemi	Yeah! I'm here! Everything's fine.			
	Rick	Hey, I can't hear you very well. It's the 2		! What?	
2	Rick	Those orders!			
	Noemi	³ ?			
	Rick	Yes! They're the wrong ones. You need these	e ones	5.	
	Noemi	Oh, OK. ⁴	?		
	Rick	Not important. Start with these ones.			
	Noemi	What about ⁵		_?	
	Rick	The picture? 6			?

D Complete the missing information about Noemi and Rick.

morning.
dolstart?
! Really?!

The ⁴	is OK,
but I love ⁵	and
6	
	•





E Put the sentences in the order they happen in the video (1–6).

- Noemi can't hear Rick, so she texts him.
- Rick explains he studies design on Tuesdays and Thursdays.
- Rick comes to speak with Noemi in person.
- 1 Noemi spills her coffee.
 - Noemi asks Rick about the picture of the textbook.
- Noemi and Rick agree to do some more work and then get coffee.

F Answer the questions.

- 1 What day is it? What time of day is it?
- 2 Why does Noemi say, "Oh no! My calendar!"
- 3 Why can't Rick hear Noemi very well?
- **4** Whose parents live in South Korea?
- 5 Does Rick love his job? What does he love?
- 6 What are Rick's models and textbook for?
- 7 Is this an easy morning for Noemi? Why or why not?

AFTER YOU WATCH

A What do Rick and Noemi do every day at work? What do they do <u>before</u> and <u>after</u> work? You can use your imagination.

Every day, I wake up at
and ride my bike to work.
l drink a lot of coffee. Usually I drink
a day.
l always leave work at
o'clock and go to
l hate Mondays!

192	Every day, I wake up at take the bus to work. I try not to drink too much coffee. Usually I have	and and
368	I leave work around On Tuesdays and Thursdays, I go to	_o'clock.
	after wor	·k.

В	PAIR WORK Put the words in order to make questions. Take turns role-playing as Noemi and Rick
	and ask and answer the questions using your answers in exercise A.

- 1 time / wake up / What / you / do / ?
 2 you / drink / Do / coffee / a lot / of /?
 3 many / How / do / drink / cups of coffee / you / each day / ?
 4 do / When / you / the office / leave / ?
 5 go / Where / you / do / work / after / ?
- 6 Fridays and Mondays / feel / How / about / you / do /?
- Answer the questions in exercise B for yourself. What is something you do every day? What is something you do about three times a week? What is something you never do? Now ask your partner. What do you have in common?

LET'S MOVE

BEFORE YOU WATCH

A Look at the pictures. What are they doing? Use the words to make sentences.



1 Noemi / Christina / practice / dance moves



2 Christina / speak / on the phone



3 Eduardo / enter / the room



4 Eduardo / lift / weights /

- B Where are Christina, Noemi, and Eduardo? Is this someplace you go? If not, where is a place you go for practice or exercise? How often do you go? What do you do there?
- C PREDICT Look at the pictures in exercise A. Who do you think Christina is speaking to? What are Eduardo and Noemi talking about?

Ą	Check yo	ur predictions from exercise C on page 9. Were you right?
3		the sentences that are true. Correct the false ones. with a partner.
		istina gets a call from her daughter.
	2 Noe	emi is learning dance steps with Christina.
	3 Noe	emi and Christina do not come to the gym often.
	4 Edu	ardo never lifts weights.
	5 Edu	ardo has a race next month.
	6 Edu	ardo feels ready for the race.
	7 Noe	emi watches dance videos every day.
	8 Noe	emi gives Eduardo a tour of the gym.
	9 Noe	emi and Christina make plans for Thursday.
_	Complete	the questions with the words you hear. Notice how the speakers use the present continuous.
	Noemi	Oh, Eduardo!
	Eduardo	Oh, hey, Noemi. ¹ ?
	Noemi	Good, thanks! It's nice to see you.
	Eduardo	Yeah, it's great to see you, too. ²
	Noemi	I'm learning some dance steps with Christina.

Watch for details. Then circle the correct answers in each column. There can be more than one correct answer.

Tanith	The food trucks	Christina	
is a teacher at the gym.	are closed during the week.	practices new dance steps with Noemi.	
makes a new video every Tuesday.	are open on the weekend.	watches new videos every Tuesday.	
is a dance vlogger.	are open only on Friday evenings.	talks on the phone with her aunt.	
posts videos every day.	are where Noemi goes every night.	asks her daughter a question.	

E		ntences in the order they hap			
		istina gets a call from her daug			
		ardo and Noemi make plans to	•	together.	
		emi learns new dance steps wit			
		emi offers to give Eduardo a to	ur.		
		ardo arrives at the gym.			
		iardo explains he is training for emi tells Eduardo who Tanith is			
_				The construction of the construction	
F	Correct the	e mistakes in the paragraph. T	nere are eight others	. Then compare with a parth	er.
	Christina a	Noemi nd Rick are at the gym. Christin	a is teaching Noemi ho	ow to lift weights.	
		, , , , , , , , , , , , , , , , , , ,	,		
	Christina st	ops to take a phone call from h	ner friend when Eduard	do leaves. Noemi greets	
	her, and th	ey start a competition about w	hy he's at the gym. He	explains he's training	
	for a swim	ming contest, and Noemi tells I	nim about the dance vi	ideos Christina makes.	
	Finally, No	emi and Eduardo make plans to	see each other Thurso	day night.	
G	Complete Why is it re	the conversation with the wo	ds you hear. What wo	ord is repeated?	
	Eduardo	What's a dance 1	?		
	Noemi	Well, it's a woman, Tanith. Sh makes dance videos. There's		, and she	
	Eduardo	Wow. Really? ⁴		?	tner.
	Noemi	I know, right? Christina watch She loves them, but I only wa	-	Tuesdays	
	Eduardo	Yeah, every day is for ⁷		dancers.	
	Noemi	Hey! OK, OK. I'm not a 8		dancer! But I'm good.	
		Well, pretty good.			

AFTER YOU WATCH

- Eduardo is training for something. What is he training for? What kinds of exercises does he do? Α
- Imagine that you are training for something. You can pick one of the activities below, or you can choose something new. Make up a weekly training routine.

GLOSSARY

routine (n) the things you regularly do and how and when you do them









Monday	Tuesday	Wednesday	Thursday	Friday	Saturday	Sunday

PAIR WORK Tell a partner about your routine. Ask them questions about their training. Ask how often they do exercises and on what days. Is it a good plan? How can they improve their training?

GLOSSARY

improve (v) make better



GOOD TIMES

BEFORE YOU WATCH

- A PREDICT Look at the picture. What kind of celebration is this? Who is it for?
- B Unscramble the letters to make words and phrases about gifts and celebrations.
 - 1 A CNDAEL





3	A THBRIDYA KACE	
4	A OBETUQU FO WERSFLO	
5	A IGFT DCRA	
6	MSOE JERYWEL	
7	SOEM ACYND	

C Imagine two good gifts to give Rick, Christina, Eduardo, and Noemi. For each person, use one word from exercise B and add one idea of your own. Say why each one is a good gift.

Rick	Christina	Eduardo	Noemi

Rick is/likes/plays ... so I'm getting him ...

I'm getting Christina a/some ... because she is/likes/plays ...

D Circle the phrase that matches the picture. What does it mean?

Say "photo!" Say "cheese!" Say "pizza!"



- A Check your predictions from exercise A on page 13. Were you correct?
- B Who does these things? Check (✓) the correct people. Some people do the same thing.

Who	Noemi	Rick	Christina	Eduardo
1 brings pizza?				
2 sets up decorations?				
3 has the gift card?				
4 posted "Great Workout"?				
5 texts Rick <u>not</u> to come to the gym?				
6 asks Noemi to meet the new office assistant?				
7 tells Noemi to open her gift card?				
8 needs a photo?				
9 asks everyone to say "cheese"?				

C	Complete the sentences with the words you hear. Take turns practicing the sentences
	with your partner.

1 Christina	Rick, ¹		the pizzas, ²	?
Rick	Yeah, no problem.			
2 Christina	3		Rick to tell him not to go to th	ne gym.
Eduardo	So, ⁴	Noemi ⁵	here after the gyn	า?
3 Christina	She left the gym.			
Rick	I know. I was there, b	out she wasn't. Is 6		now?
£ 1				

- D Circle the correct answers.
 - **1** Noemi ...
 - a knows about the party.b does not know about the party.
 - **2** Eduardo and Christina ...
 - **a** have everything they need. **b** need a gift card.
 - **3** Rick ...
 - a sees Noemi at the gym. b does not see Noemi at the gym.
 - 4 Eduardo and Rick ...
 - a hand Noemi her gifts.b hand Noemi a bouquet of flowers.

E Who says these things? Check (/) the correct names. Find which sentence uses present continuous to say what's happening now and which sentence uses present continuous for future actions.

		Rick	Christina	Noemi	Eduardo
1	Hey, Noemi still doesn't know?				
2	You don't have the gift card?				
3	See you soon!				
4	He's starting next week.				
5	Did you get my message?				
6	Is she coming now?				
7	And you bought me a cake, too!				
8	It's your birthday. We love you!				
9	Get the sign.				

F	Complete the sentences with the present simple or present continuous form of the word
	in parentheses. Then put the sentences in the correct order (1–6).

	Rick	(arrives)	with pizza.
	The friends are		(wonder) where Noemi is when suddenly she
		(arrive).	
1	Eduardo and Chr	istina are	(prepare) a surprise birthday party for Noemi
	They	(give) h	ner flowers and a gift card.
	They	(take) a	a selfie together.
	Christinaeverything for the		lk) to Rick on speaker phone, making sure they have
_			

G Complete the sentences with object pronouns.

1	Eduardo and Christina give the	gifts to (Noemi).
2	Noemi says, "And you bought _	(Noemi) a cake, too!
3	Eduardo gives	(the card) to Noemi.
4	Christina asks	(Rick) if he saw Noemi.
5	Noemi says she likes	(the gifts).

AFTER YOU WATCH

- A Who do you think would say these sentences? Write *E* (Eduardo), *R* (Rick), *C* (Christina), or *N* (Noemi).
 - 1 Thank you all so much! This was so nice of you to do for me!
 - 2 It's difficult carrying so many boxes of pizza!
 - 3 I bought the gift card at the music store.
 - 4 I helped Christina choose her new office assistant.
 - 5 I really hope my assistant does a good job.
- B Noemi's party is over. It's later that same day. Read the friends' text messages and match who sent them. How do they make invitations? How do they accept or decline?

GLOSSARY

decline (v) say no to an invitation

- a Rick and Eduardo
- **b** Noemi and Christina
- c Eduardo and Noemi







C PAIR WORK Create two invitations to ask your partner. Invite your partner. Then take turns accepting and declining your invitations. If you <u>can't</u> accept, say why not.

Would you like to go to the movies after class?

Sorry, I'd love to, but I'm meeting my parents for dinner.

FIRSTS AND LASTS

BEFORE YOU WATCH

A The following adjectives are used in the video. Circle the ones that are feelings.

amazing beautiful cool dangerous good happy perfect proud sad

Can you name other feelings? Talk about last weekend. What can you say about it using the adjectives in exercise A?



- C PAIR WORK Talk to your partner. Ask and answer the questions.
 - 1 Why do people like to make photo albums?
 - 2 What kind of photo albums does your family have?
 - 3 Is a photo album a good gift? For who? Why?

D	PREDICT	Christina's parents like to make photo albums to celebrate events in her life.
	Which ev	ents do you think they make photo albums about? Check (✓) your predictions

her first year of school	when she got her first apartmen
her 16th birthday	when she bought her first car
when she learned to drive	when she graduated
her first year at college	when she had a baby

E Why did you choose those events? Tell the class.

A Check your predictions from exercise D on page 17. Were they correct? Christina's parents like to make photo albums. Which events do they make photo albums about? What adjectives describe Christina's parents?



Check (\checkmark) the sentences that are true. Correct the false one. Compare with a partner.

_ 1	Noemi brought Christina a sandwich.
_ 2	Christina is making a photo album for Mother's Day.
3	Christina's parents are also grandparents.
4	This photo album is about when Christina's parents moved to New York.
5	They rode the train to the Statue of Liberty.
□ 6	Christina's mom thought it was cool to go to the top of the Empire State Building.
_ 7	Marina was sad on day four.
8	Christina thinks Noemi is amazing.
	tina talks about her family's trip to New York City. Listen carefully. On which day did things happen? Put the events in order (1–5). Her parents left.
	The family went to Central Park.
	The family went to the Statue of Liberty.
	The family went to the Empire State Building.
	The family went to Times Square, Fifth Avenue, and a Broadway show.

D Where did Christina and her family go? Use the adjectives in the box and the places below to complete the sentences that describe each day.







Here's your sandwich.



	amaz	ing	beautiful	cool	dangerous	happy	sad	
Da	y 1	They	went to 1		, and it wa	S ²		
Da	y 2	They	went to ³		Marina w	as so ⁴		that day.
Da	Pay 3 They went to the ⁵ It was so ⁶		•					
Da	y 4	They	went to the ⁷ _		. Her m	nom though	nt it was 8_	
		They l	had a(n) ⁹		lunch.			
Da	y 5	Christ	ina's parents l	eft. Marir	na was 10		_•	

E Complete the conversation. Christina uses two adjectives to describe Noemi. What are they? Why did she use those adjectives?

Christina	You ¹	my life, and you ²	me lunch. You're
Noemi	What are ⁴	for?	
Christina	Well, you're a ⁵	friend. Say hi to Ric	k for me.
Noemi	OK. ⁶		

Noemi

AFTER YOU WATCH

- Christina is making a photo album for her parents. What is it about? How many photos does she use in the album? How is she organizing it?
- Imagine that you are making a photo album for someone. It can be about a visit, a vacation, a special event, or you can choose something new. Organize your album in the notes below.



















You heard about Christina's parents and their trip to New York last year. Write questions to ask them about their trip to New York. Create three questions with do and four questions with be. Make some information questions.

1	Did you like the food?
2	
3	

5	
6	
7	

PAIR WORK Your classmate is one of Christina's parents. Use the questions you wrote and interview him or her about the visit to New York. Then switch roles.

8

Did you like the food?

Yes, it was amazing!

BUY NOW, PAY LATER

BEFORE YOU WATCH

A Match the words (1–6) with the pictures (A–F).













- 1 player ____
- 2 soccer ball A
- 3 net
- **4** team
- 5 sports drink
- **6** soccer gear
- Look at the advertisements. What kind of website are they on? Are these good sales for a player or for a team? Why?







Where do you like to shop? Can you remember a good sale there? What was the deal? How much did you spend?

Watch the video. Put the events in order (1–5).











В	Retell the story in pairs. Then write a sentence to describe each scene.
	Use adjectives in your sentence.

1	
2	
3	
4	
5	

C	Co	omplete the	senter	ces with the	e word	s you hear	·.				
	1	Rick	Look	at all this ext	ra stuf	f. Did you r	,				
							all this	? ²			
			all of	it?							
		Eduardo	3								
			most	of it.							
	2	Rick	So, ⁴ _				th	is happen?			
		Eduardo	l ⁵		son	ne new soo	cer gear, l	6	online,		
			and it	's great.							
	3	Rick	So, no	ow what?							
		Eduardo	7								
			most	of the balls,	all of th	ne T-shirts,	and one o	of the nets.			
D	Ch	neck (🗸) the	senter	ices that are	true. 0	Correct the	e false one	es. Compar	e with a partner.		
		1 Eduardo	o found	a website ca	alled "N	lon-stop S	occer."				
		2 Eduardo	o is goir	ng to return	all of th	ie stuff.					
		3 Eduardo	o needs	a net.							
		4 Eduardo	o wante	d three soco	er balls	5.					
		5 Eduardo saved \$15 on the sports drinks.									
		6 Rick is g	oing to	help Eduard	do retu	rn some st	uff.				
E	Lis	sten for det	ermine	rs in the cor	versat	ions. Com	plete the	sentences	with the correct		
	W	ords from th	ne box.	Some word	s are u	sed more	than once	·.			
		all of n	nany	most of	no	one	one of	some	two		
	1	And there	were so			great sale	es!				
	2	Look at		this	extra	stuff!					
	3										
3 I'm going to return it 4 I needed new soccer gear											
	5			r				1			
	6	, ,									
	7	-		า							
	•			the T-shirts				THE STATE OF THE S			
		the nets.									
	8			more onlin	e shop	ping for yo	ou!				

AFTER YOU WATCH

A Who said each of the lines in exercise E on page 23? Write E (Eduardo) or R (Rick). Write the letter next to each line in exercise E.



- B How does Rick feel when he walks into Eduardo's apartment? Why does he feel that way? Circle the correct answer.
 - a scared
- **b** confused
- **c** angry
- C Use some of the vocabulary from the box to complete this summary.

bought	paid back	return	sale	save	shopped online	spend	waste
Eduardo ¹		f . Custome		gear. Th	e website had a	noney if the	5V
bought ten of each item. Eduardo ⁴ decided he should ⁵				most of	too much stuf	•	•

- D PAIR WORK Ask and answer these questions with a partner. Then discuss them with the class.
 - 1 When you shop, do you shop like Eduardo?
 - 2 How do you shop online, and how do you shop in stores? Is there a difference? Why or why not?
 - 3 When did you last waste money? Did you return what you bought?

Do you shop like Eduardo?

I like to save money, but I don't buy ten soccer balls!

EAT, DRINK, BE HAPPY

BEFORE YOU WATCH

A Which countries do these dishes come from? Match the countries (1–3) to the dishes (A–C).







1 China

2 U.S.

- **3** Mexico
- B What other foods come from China, the United States, and Mexico? Name more dishes you have heard of or tried. Then name dishes that come from the countries in the box.

Brazil India Japan Peru

C Which of these adjectives can describe the foods in exercise A?

bitter boiled delicious fresh fried grilled raw roasted sour spicy

D PREDICT Look at the pictures from the video you are going to see. What day do you think everyone meets at the food trucks? What were Rick, Eduardo, Noemi, and Christina doing before they met at the food trucks? What is Eduardo going to do after they eat?







- Check your predictions from exercise D on page 25. Were you correct?
- What do the characters learn? Circle the correct answers
 - 1 Rick talks to Noemi about his work. What does Noemi think about it?
 - **a** He doesn't have any work to do.
 - **b** He has a little work to do.
 - **c** He has too much work to do.
 - 2 Eduardo learns two things about Noemi that he didn't know before. What does he learn?
 - a She likes to play soccer.
 - **b** She doesn't like eating outside.
 - **c** She likes to cook.
 - **d** She doesn't eat meat.



C Complete the conversation with the words you	hear.
--	-------

Christina	Hmm. It all looks so good!					
Eduardo		antastic! And that ²				
	they m	ake. Perfect.				
Christina	Ooh, Mexican! ³	with grilled salmon.				
	4	Rick, are you				
	5	?				
Rick	There are too many choices. I can't decide!					
Christina	Well, do you like to eat ⁶ _	?				
Rick	Not really.					
Christina	So maybe ⁷	isn't a good choice for you.				
	It's ⁸ pre	tty spicy. I like spicy food, so				
Eduardo	Same thing with ⁹	. It's not the same without the spicy sauce				
Rick	All right. So it's 10	for me then, too!				



D	Ma	Match the characters (1-4) to the dishes (a-c) they order. You will use one of the dishes twice.									
	1	Noemi	a	noodles							
	2	Christina	b	fried chicken with spicy sauce							
	3	Eduardo	c	fish tacos							
	4	Rick									
E		Complete the sentences about why the characters ordered the food they chose. Use likes or doesn't like.									
	1	Christina		to eat spicy food.							
	2	Eduardo		to eat spicy food.							
	3	Rick		to eat spicy food.							
	4	Noemi		to eat meat.							
F	Ar	nswer the questions. Write o	con	nplete sentences.							
	1	1 How many nights this week did Rick have classes?									
	2	How many projects does Rick have?									
	3	Who has new soccer gear?									
	4	What kind of sauce does Eduardo eat with his chicken?									
	5	5 What is Christina's favorite food?									
	6	Who doesn't like spicy food									

A Look at the pictures and read the dialogue. Think back to this scene in the video. Then answer the questions.



- 1 Who is calling Eduardo?
- 2 What does Rick think is happening?
- **3** What does Christina ask Eduardo?
- 4 What does Eduardo say when he gets off the phone?
- 5 What do you think will happen next?
- Use this language to write six sentences to describe food, suggest food, and talk about your food preferences.

I like / don't like is / isn't a good choice sweet

It's too ... It has too much / little ... spicy / hot

It has too many / few ... fantastic
Try ... perfect

C PAIR WORK Imagine it is Friday and you are at the food trucks. Use the sentences you wrote in exercise B to discuss what you want to eat and why.

Do you like to eat Thai food?

Thai food is fantastic! It's really spicy!



BEFORE YOU WATCH

A PREDICT Look at the picture. Who is this person? Where is she? How long will she stay?



В	Unscramble the letters to make words about traveling and transportation.
	1 PAARINLE
	2 SRDEDAS

- 3 UBS NTITSAO
- 4 PTRRAIO ______
- 5 ITXA

10 EEPOTLNHE BRUMEN

- 6 TPMRENTAA ______
- 9 CSTUIESA
- C Divide all of the vocabulary words in exercise B into these three columns.

Places	Transportation	Things

D PAIR WORK Can you remember a time you were lost in a city? What happened? Tell your partner.

- A Check your predictions from exercise A on page 29. Were you correct?
- B What is this person's problem? Why? Who helps her?
- C Check () the sentences that are true. Correct the false ones. Compare with a partner.

1	The woman	is in the Eas	t Village.
---	-----------	---------------	------------



- **2** Eva is going to Brazil.
- 3 The woman wants to borrow Eva's phone.
- **4** Eva wrote the address as Second Street.
- **5** Eva is on the right street.
- **6** Eduardo is at the airport.
- **7** Seventh Street is five blocks away.
- 8 The woman is very kind.
- D Who asks each of these questions? Write EV (Eva), W (the woman), or E (Eduardo).
 - 1 Are you a tourist?
 - 2 Can I help you?
 - 3 Where am I?
 - **4** Are you at the airport?
 - **5** Can you please tell me your address?







	1		
			help you.
_	Is this a two or a seven?		
Eva	I think two.		
Woman	OK, great. ³ , you're on the right	ctrootl	
Eva	Oh, good!	street:	
Lva Woman			
···	·		
Eva	Thank you! My phone 5		here.
Woman	Oh?		
Eva	It's my phone from Brazil. It doesn't wo	rk here.	
Woman			on the map. I know!
_	We can call your brother on <i>my</i> phone.		
Eva	Yes, yes! This is ⁷		Thank
	you. ⁸ his number		
	You have a lot of notebooks! ne if clauses from the video to make sent	tences. A	dd your own idea to the blank to
Match th	You have a lot of notebooks! ne if clauses from the video to make sent result.		·
Match th create a 1 If I ca	You have a lot of notebooks! ne if clauses from the video to make sent result. n find his number,	a	you're on the right street!
Match the create and I follows: I follows:	You have a lot of notebooks! ne if clauses from the video to make sent result. n find his number, a two,	a b	you're on the right street!
Match the reate a lift can lift sate. If it's a lift you	You have a lot of notebooks! ne if clauses from the video to make sent result. n find his number, a two, show me the address,	a b c	you're on the right street! maybe I can help you.
Match the create a 1 If I can 2 If it's a 3 If you Look at the create the cook at the create the cr	You have a lot of notebooks! ne if clauses from the video to make sent result. n find his number, a two, show me the address, the phrases below. Check () the phrase	a b c	you're on the right street! maybe I can help you.
Match the create and I of I can a lift it is a lift you at a lift you are a lift.	You have a lot of notebooks! ne if clauses from the video to make sent result. n find his number, a two, show me the address,	a b c	you're on the right street! maybe I can help you.
Match the create a 1 If I can 2 If it's a 3 If you be become Turn	You have a lot of notebooks! ne if clauses from the video to make sent result. n find his number, a two, show me the address, the phrases below. Check (/) the phrase nd street is seven blocks away. left at the corner.	a b c	you're on the right street! maybe I can help you.
Match the create a 1 If I can 2 If it's a 3 If you Look at 1 Seco Turn Walk	You have a lot of notebooks! ne if clauses from the video to make sent result. In find his number, a two, show me the address, the phrases below. Check (/) the phrase nd street is seven blocks away.	a b c	you're on the right street! maybe I can help you.
Match the create and 1 If I can 2 If it's and 3 If you be conditionally and the conditional to the condition	You have a lot of notebooks! ne if clauses from the video to make sent result. In find his number, a two, show me the address, the phrases below. Check () the phrase nd street is seven blocks away. left at the corner. up seven blocks.	a b c	you're on the right street! maybe I can help you.
Match the create a a 1 If I can 2 If it's a 3 If you be	You have a lot of notebooks! ne if clauses from the video to make sent result. In find his number, a two, show me the address, the phrases below. Check () the phrase nd street is seven blocks away. left at the corner. up seven blocks. up five blocks.	a b c	you're on the right street! maybe I can help you.
Match the create a 1 If I can 2 If it's a 3 If you 2 Seco Turn Walk Walk Catcl	You have a lot of notebooks! ne if clauses from the video to make sent result. In find his number, a two, show me the address, the phrases below. Check (/) the phrase nd street is seven blocks away. left at the corner. up seven blocks. up five blocks. In the bus at	a b c	you're on the right street! maybe I can help you.
Match the create a a 1 If I can 2 If it's a 3 If you be	You have a lot of notebooks! ne if clauses from the video to make sent result. In find his number, a two, show me the address, the phrases below. Check (/) the phrase nd street is seven blocks away. left at the corner. up seven blocks. up five blocks. n the bus at bout ten minutes.	a b c	you're on the right street! maybe I can help you.
Match the create a 1 If I can 2 If it's a 3 If you 2 Seco 3 Turn 4 Walk 5 Walk 5 Catch 6 It's an 1 It's an	You have a lot of notebooks! ne if clauses from the video to make sent result. In find his number, a two, show me the address, the phrases below. Check (/) the phrase nd street is seven blocks away. left at the corner. up seven blocks. up five blocks. In the bus at bout ten minutes. right at the corner.	a b c	you're on the right street! maybe I can help you.

Α	be	AIR WORK etween tl hat does	g =						
	Εv	a	Eduardo! I'm here!						
	Ed	luardo							
	Εv	a							
	Ed	luardo							
	Eva								
	Ed	luardo							
В	Th	Think of a friend or family member you visited in another city. Answer these questions.							
	1	What di	d you do together?						
	2 What transpo		ansportation did you use?						
	3	Did you	get lost?						
C	P	AIR WORK	What should you do if you are lost in a new city or town? Think of three ideas.						



LOOKING GOOD

BEFORE YOU WATCH

A PREDICT What problem do you see between Eva and Eduardo? How do you think they fix the problem?





- B Match the words with the correct definition. Decide if the word is an adjective, noun, or verb. Write A (adjective), N (noun), or V (verb).
 - 1 V fit
 2 guest
 3 house rules
 4 messy
 5 space
 6 audition
- a what you can or can't do at someone's house
- **b** an empty area
- c a person who is staying with you at your home
- **d** a short performance to get a job as an actor
- e to be the right size or shape for someone or something
- **f** dirty or not neat
- C Look at the suitcases. Complete the sentences with a comparative or superlative adjective. Use *less* or *more* where needed.

1	Suitcase 4 is	than suitcase 2
2	Suitcase 1 is the	suitcase.
3	There is	space in suitcase 3
	than in suitcase 2.	
4	Suitcases 1 and 2 are	
	than suitcases 3 and 4.	
5	Suitcase 4 is the	suitcase.
6	There is	space in suitcase 1
	than there is in suitcase 4.	




Α	Read the words. Check (✓) the clothes and accessories you see in the video.
	a belt a sock
	a bracelet a scarf
	a dress sunglasses
	a hat a tie
	a necklace
В	Check (✓) the sentences that are true. Correct the false ones. Compare with a partner.
	1 Noemi is Eduardo's sister.
	2 Eduardo is upset with his sister because of her mess.
	3 His sister's suitcases don't fit in her bedroom.
	4 Her bedroom is too big.
	5 His sister's things are all over Eduardo's bedroom.
	6 Noemi gives Eduardo a present.
С	Who is speaking? Write E (Eduardo), EV (Eva), or N (Noemi) beside each quote. What things are they asking or giving opinions about?
	1 Wow, cool!
	2 "Edu?" like it!
	3 What do you think of this, Noemi?
	4 Is the dress too colorful?
	5 love them!
	6 They're nice!

D Circle the correct words to complete the sentences.



- 1 Eva is a *guest / stranger* in Eduardo's home.
- 2 Her bedroom is *bigger / smaller* than her bedroom at home.
- 3 Eva asks Noemi if her hat / shoes go with her dress.
- 4 Noemi thinks Eduardo is right / wrong.
- 5 Eduardo was *more / less* relaxed before he moved to New York.
- 6 Eduardo's number one house rule will be the easiest / hardest for his sister to follow.

E PAIR WORK Answer the questions.



- 1 What does Eduardo want Eva to do?
- 2 What is rule number one?
- 3 What is Eva happy to know?
- 4 Why does Eva give Eduardo a present?

F GROUP WORK Discuss the questions.

- 1 Did you have a guest stay with you for more than one night? Talk about it.
- 2 Did your guests have their own space to put their suitcases and clothes in?
- 3 Do you have house rules for when you have guests? If so, what are they?

My cousin stayed with me for a month. He stayed in my room.

Was he messy?

- A Who do you think would say these sentences? Write *E* (Eduardo), *EV* (Eva), or *N* (Noemi) in the space provided.
 - 1 When I'm a famous actor, you can visit me.
 - 2 Hove your dress. It looks good with your scarf.
 - **3** You have too much stuff!
 - 4 I can understand why your brother is angry.
 - **5** I need a bigger bedroom!
 - 6 You are messy, but I still love you.
- B GROUP WORK Discuss the questions.
 - 1 Why does Eduardo wait to let Noemi into his apartment?
 - 2 Do you agree with Eduardo about his sister's stuff? Why or why not?
 - 3 Why do you think looking good is important for an audition?
 - 4 When do people wear formal clothes in your country? What about casual clothes?
- C What are Eduardo, Noemi, and Eva wearing? Do you like what they are wearing? Why or why not?



D GROUP WORK What do you wear if you are ...?

relaxing at home at a fitness club vacationing at the beach at a business meeting

a guest at a wedding



RISKY BUSINESS

BEFORE YOU WATCH

- A PAIR WORK Look at the picture and answer the questions.
 - 1 What kind of job do you think Noemi has?
 - 2 What dangers does this job have?
 - **3** What should people do when someone gets hurt at work?
 - 4 Did you ever hurt yourself at work? What happened?



B Complete the sentences with the words from the box.

		emergency	immediate	ely par	amedics	stiff	strange	stressed	
	1 2 3 4 5	You call 911 for When you are The Some people When your no Try not to mo	e really hurt, y get eck gets	ou should help	call people g \	when they , it hurt	ospital whe are working s to move it.		n injury.
С	_	ing the verbs be put or	in the box to	help you. wash	wear		ead and ans	swer the ques	rtions
	2	What do man	y engineers n	eed to do	when the	y are at wo	ork?		
	3	What do som	e paramedics	have to de	o when th	ey help inj	ured people	?	
	4	What do car r	nechanics hav	ve to do w	hen they v	vork with o	dangerous t	hings?	
	5	In most jobs,	what do peop	ole have to	do when	they have	the flu?		

A Match the questions (1–6) with the answers (a–f).



1	How does Noemi get hurt at work?	a	the paramedics
2	What does Noemi hurt?	b	in a strange way
3	Who does Rick call?	c	her vacation plans
4	How did Noemi get injured when she was in college?	d	her back
5	How did she fall when she was in college?	e	she reaches for her coffee
5	What may Noemi have to change?	f	she was playing soccer

PAIR WORK Complete each sentence with a word from the box. Watch the video again to check your answers.

		le e el	la a al	l	-1: <i>66</i>	la a mal	. 1:00	-t			
		bad	bad	better	different	nard	STITT	stressed	worse		
	1	Noemi	hurt her	back really		•					
	2	Noemi	thinks th	nis is a		_ problem					
	3	Most of	the time	e, she has a		nec	ck.				
	4 Noemi feels				when sl	ne is worki					
	5	The pai	n gets _		when	she is wor	d.				
	6	When F	Rick was	in college, l	nis stomach v	vas	all the tir	me.			
	7	Rick ha	d to stop	working s	0	<u> </u> •					
	8	Rick kn	ows Noe	mi will get		for	her vaca	tion.			
C	Pu	it the se	ntences	in the orde	er they happ	en in the v	video.				
	Noemi's pain is killing her.										
		The	e parame	edics arrive	at the office.						
		Noemi tells Rick how she got injured in college.									
	Noemi reaches for her coffee.										
		Rick calls 911 and tells them his friend needs help.									
		Ric	k tells No	oemi not to	move.						

Rick writes down what happened to Noemi for the paramedics. Correct the mistakes in his notes.

Noemi hurt her neck when she reached for her coffee.

I told Noemi to move in one place while she waited for help.

Noemi broke her ankle when she played soccer in college.

She got up in a strange way.

She is still having problems with her ankle.

Noemi's back gets better when she is stressed.

- Ε PAIR WORK In the video, Rick says, "I'm afraid you may have to change your vacation plans, Noemi." What do you think he means when he says he is afraid? Circle the best answer.
 - **a** He feels scared that she might have to change her vacation plans.
 - **b** He thinks it is a bad idea to change her vacation plans.
 - **c** He feels bad that she may have to change her vacation plans.



Complete the conversation with the sentences you hear. What questions does the 9-1-1 operator ask?

Nine-one-one operator.	
Well my friend she needs help.	
OK. ² ?	
Rick. Uh, I mean, Richard Yoon.	
OK, Mr. Yoon. ³	_?
Yes. It's my friend. She can't move. Something's wrong with her back.	
OK. ⁴ ?	
Yes, she is.	
OK. Don't move her. The paramedics are on their way. I see you're at Yoon Printing House. 5	?
Yes, we both work here. Hey,	
Probably about five minutes, Mr. Yoon.	
	Well my friend she needs help. OK. 2? Rick. Uh, I mean, Richard Yoon. OK, Mr. Yoon. 3 Yes. It's my friend. She can't move. Something's wrong with her back. OK. 4? Yes, she is. OK. Don't move her. The paramedics are on their way. I see you're at Yoon Printing House. 5 Yes, we both work here. Hey, 6?

- A PAIR WORK Make predictions for each sentence about Noemi's future with your own ideas. Use may/might or probably won't.
 - 1 Noemi's back doesn't get better after she goes to the hospital.
 - 2 She is excited about her vacation plans, but her back really hurts.
 - 3 The doctor tells Noemi that she has to take time off from work.
 - 4 Noemi has important work that she has to get done by next week.
- B PAIR WORK Complete the conversation with the correct expressions from the box. Then practice the conversation with a partner.

Can you I have a lot of pain I need What do you want me to do What's wrong Where exactly is your pain

- A You look terrible. 1
- **B** I don't feel well. I think I might have the flu. My head hurts, and
- A Really?³
- **B** I have pain in my stomach. And my eyes hurt, too.
- **A** 4
- **B** 5 bring me some water?
- **A** Yes, sure. I'll be right back.
- C GROUP WORK Discuss the questions.
 - Noemi's neck gets stiff when she feels stressed. What happens to you when you feel stressed?
 - 2 Have you ever had a job that made you feel stressed? What was it like?
 - 3 Describe some stressful jobs in your country. What makes them stressful?
 - 4 What are some things you might do after a stressful day at work?




ME, ONLINE

BEFORE YOU WATCH

You are going to watch a video about two people having an informal meeting. Look at the picture. Then answer the questions.



- 1 Where is the meeting?
- 2 Which person do you think has made a request? How do you know?
- 3 Which person do you think has responded to the request? How do you know?
- Read the sentences. Then circle the correct definition for the words in **bold**.
 - 1 There are a lot of online **sites** today about how to make your own videos.
 - a an area that is used for something or where something happens
 - **b** a place where something important happened in the past
 - 2 I only follow people on social media who have a good **image**.
 - a a photograph
 - **b** the way other people think about someone
 - 3 It's hard for her to **focus** on one thing to do in her life.
 - a to give one's attention to something
 - **b** to make the picture clear
 - 4 She is good at technology and a lot of other **stuff**.
 - a what is inside of something like a pillow or toy
 - **b** a group of things, ideas, or actions
- GROUP WORK Are you or is someone you know good at using social media? What are some adjectives to describe someone who's good at using social media?





			L		ĮE.
Α	_	rcle the correct answers.		_	
	1	Why are Christina and Eduardo me		_	
		·	b	She needs some h	elp.
	2	Who is the meeting about?			
			b	Christina's sister	
	3	What is Eva always doing?			
		a She's always acting.	b	She's always online	e.
	4	What does Christina like to watch?			
		a videos of herself	b	videos of other pe	ople
	5	How can Eva make videos of herse	elf?		
		a with her phone	b	with a tablet	
	6	Who loves technology and social r	ne	dia?	
		a Eduardo	b	Christina	
В	M	atch the correct words to complet	e t	ne questions Chris	tina asks Eduardo.
	1	What's her again?		a	vlog
	2	Has she ever had a?		b	online
	3	Has she ever looked at any	job	sites? c	actor's
	4	Has she ever uploaded a?		d	video
	5	Why doesn't she do a?		e	name
	6	So what about an vlog?		f	job
C	F	PAIR WORK Complete the sentence	2S \	vith the words in t	he box .
		read make watch writ	te		
	1	A blog is a record of your activities internet for other people to	or	opinions that you	and put on the

2 A vlog is a record of your activities or opinions that you

put on the internet for other people to

a video of and





)	Who says these things? Write C (Christina making or responding to a request.	It help you with? It maybe you can help me Illy? Is not a bad idea Ither problem. Her phone doesn't work here Is great Is great In I love this stuff Is in the correct column of the chart that describes Eva's past experiences bresent experiences in New York. I work in the correct working. Her phone doesn't work.		
	1 So, what can I help you with?			
	2 So, I thought maybe you can help m	e		
	3 A vlog? Really?			
	4 Wow! That's not a bad idea.			
	5 That's the other problem. Her phone	doe	sn't work here	
	6 Yeah! We'll fix her phone.			
	7 Wow. That's great.			
	8 No problem. I love this stuff.			
E	Put the sentences in the correct column of in Brazil and her present experiences in N		• •	
	She's had some experience working.	Her	phone doesn't work.	
	She's always online.	She	's had a job.	
	She's never looked for a job before.	She	needs a job.	
	In Brazil		In New York	
	I and the second		1	

- PAIR WORK (circle) the best summary for the main idea of the video.
 - a Christina comes up with a great idea for Eva to start her own vlog.
 - **b** Christina is learning about social media.
 - c Eduardo doesn't think Eva has been the easiest person to live with.



Α	Check (🗸) the sentences that are true. Correct the false ones. Compare with a partner. 1 At the beginning of the video, Christina is waiting to meet with Eduardo.	
	2 Christina and Eva are friends.	
	3 Eduardo doesn't know how to help Christina.	
	4 Eva worked at a bank in Brazil.	
	5 Eduardo has seen Eva's videos.	
	6 Noemi told Eduardo about the dance vlogs.	
	7 Eduardo has an idea for a vlog.	
	8 Christina can fix Eva's phone.	
В	GROUP WORK Discuss the questions.	
	1 Why do you think Eduardo wants to help his sister find a job?	
	2 Do you think Eva will be able to focus on doing a vlog? Why or why not?	
	3 Imagine you are Christina. What advice can you give to Eduardo? What about to Eva?	
	4 Have you ever had a blog or a vlog that tells people about yourself? If so, describe it.	
С	Christina is good at using technology and social media. She also likes to dance. Write down five questions that you would ask her about her past and present experiences. Share your work with the rest of the class. 1	
	2	_
	5 4	_
	5	—
D	PAIR WORK Imagine you are Eva and you are meeting Christina (your partner) for the first time. Ask Christina the questions you wrote in exercise C. "Christina" answers and then asks you questions about your life in Brazil. Then change roles.	
	Christina, how did you learn about social media?	
	I started when I was in school. I loved it, so I took classes in college.	

BEFORE YOU WATCH

PAIR WORK Look at the pictures from the video and then read the weather warning alert headline below. Answer the questions.





Weather Alert for New York City

- 1 What is the headline for?
- 2 What are three adjectives to describe this type of weather?
- 3 What cityscape features do you see?
- 4 What kind of weather does a place like New York City get?

В	PAIR WORK Complete the sentences with who, wh and decide which ones you agree or disagree with	•	
	Weather alerts are important for people	//	do not believe
	dangerous weather is coming.		

reads or listens to weather alerts is safe. 2 Everyone

3 People / live in a city with a weather alert need to stay indoors.

4 The one thing people should do when bad weather is coming is go shopping for food.

Complete the sentences with your own ideas about dangerous weather.

1 People have to

2 It is important that people

3 People should

4 People who are in traffic need to

EVOLVE 2 Episode 12



A Circle the correct words to complete the sentences.



- 1 The weather outside is wet / windy when Rick gets to Eduardo's apartment.
- 2 The weather is going to get worse / better later tonight.
- 3 Rick has some *good / bad* news to tell everyone.
- 4 Rick has decided to keep / change his career.
- 5 Noemi is worried / happy about her job.
- **6** Everyone *hears / reads* the weather alert for New York City on their phones.
- 7 The weather alert says there is *light / heavy* traffic and bridges are *closed / opened*.
- 8 Eduardo wants everyone to meet Eva at the café / at her audition.
- B Read what Rick says to Noemi. Watch the video again and fill in the missing words. Check your answers with a partner.

They love you, N	loemi. You know that. They think	you're the ¹
We all do. You co	ould hire an assistant, someone w	ho can really ²
and that would	make the job less ³	. Look, just
4	about it. You're goin	g to the Adirondacks next week for
5	. You can take some	ong ⁶ ,
think about wha	it it's like to be the ⁷	. Decide when you
8	back.	

C	Match the questions (1–8) with the answers	(a–h).

- 1 What is Rick ready for?
- 2 What looks really stormy?
- **3** What is Rick going to be?
- 4 What does Rick want Noemi to be?
- **5** What has Christina helped Eva with? _____
- **6** What does Eva have?
- **7** What is on the way?
- **8** What does Eduardo say is in Rick's backpack? _____

- **a** his new life
- **b** the sky
- **c** Hurricane Eva
- **d** an architect
- e a thousand followers
- **f** the storm
- **q** the new boss
- **h** her online image
- D Choose the correct words from the box to complete the sentences.

	careers	check	like	office	pick	set	storm	think
1	What's it				c	ut there	now?	
2	You weren	't at the _						
3	I've decide	ed to chan	ge				•	
4	That's a lot	t to				abo	ut on vacat	tion.
5	She's even	helped he	er				up a v	log.
6	I have to _				u	p my da	ughter soc	on.
7	Maybe I'll,	uh, you kr	now,				tha	t out.
8	Here I go, i	into the _					,	

E Look at the pictures from the video. Match the words to the pictures of how Noemi is feeling when Rick tells her his news. Why do you think she feels this way?










- 1 nervous
- 2 confident
- **3** surprised
- 4 worried

A Imagine you are stuck in dangerous weather and need to get home. Complete the conversation with your friend, who is driving you home. Use the phrases from the box.

Are we going in the right Go straight is next to see the station on the left
Then drive The subway station to turn back toward Which way do I go
Yes, turn left



Α	1	direction to your house?
В	No, you need ²	the church.
	My house ³	the subway station.
Α	4	near King Street?
В	5	after the next intersection.
	6	for a couple of blocks.
	You'll ⁷	·
Α	Oh, I know that area. 8	
В	9	My house is right across from it
Α	OK. That's not too far.	
H	My life is like a sunny day. It feels warm and full o	
	AIR WORK Like Noemi, write down two reasons w	• • •
	hat do you think Noemi's new life will be like as a	boss?
W 1	nat do you think Noemi's new life will be like as a	boss?
1	nat do you think Noemi's new life will be like as a	boss?
	nat do you think Noemi's new life will be like as a	boss?

24 HOURS IN TOKYO

BEFORE YOU WATCH

- Match the words (1-7) with their definitions (a-g).
 - 1 live music
 - **2** karaoke
 - **3** district
 - 4 commute
 - 5 market
 - 6 bento box
 - **7** crossing

- a meal in a container that you eat at school or work
- **b** a place where people go to buy or sell things
- **c** to travel regularly between home and work
- **d** songs you hear performed in person
- e singing songs with recorded music that is played by a machine
- **f** where people can go from one side of a street to the other
- g a part of a city or country
- What are the daily habits and activities in the city where you live? Complete the sentences with what people generally do.





- 1 Around 7 a.m., 2 At noon, 3 In the afternoon, **4** By eight o'clock in the evening, 5 Late at night,
- A night owl is someone who likes to stay up late at night. What is a good job for a night owl? What are some nighttime jobs in your city?
- PREDICT Look at the picture. What is this place? Where is it? What do you think the video is about? Choose one of the predictions.



- a daily routines in a city
- **b** shopping in Tokyo
- **c** where our food comes from

- A Watch the video. What is it about? Was your prediction from exercise D on page 49 correct? What is the place in the picture?
- B Draw lines to match the information in the two columns.









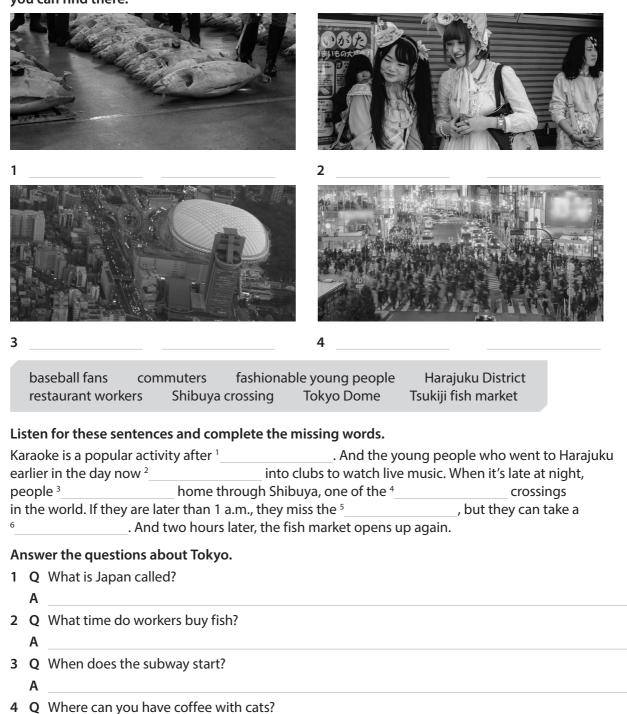
traditional
the biggest in the world
starts after 5 a.m.
one of the busiest crossings in the world
sell for hundreds of dollars
famous for shopping
non-traditional

Harajuku District Shibuya the Tokyo subway large tuna cat café tea ceremony Tsukiji fish market

C Put the sentences in the order they happen in the video (1–9).

	The morning commute begins.
I	Meetings happen over dinner.
F	Fans go to the Tokyo Dome.
F	People head home through Shibuya.
F	People take a taxi home.
	The fish market opens.
	The fish market opens up again.
F	People go shopping
F	People eat from a bento box.

D Look at the pictures and the words in the box. Write the name of each place and the people you can find there.



5 Q What district is famous for shopping?

6 Q When do the trains stop?

Α

A PAIR WORK Imagine you live and work in Tokyo. Complete a daily planner for one day. Write at least six activities from the video with the right times. Then compare your planner with a partner's.



B PAIR WORK Compare your city to Tokyo. Write down places in your city that are similar to the places mentioned in the video. Share your list with a partner.

Tokyo	My city
Tokyo Dome	
Cat Café	
Harajuku District	
Tsukiji fish market	
Shibuya	

C Compare a typical day in Tokyo with a typical day in your city. What routines and activities are similar? What are different? Make notes.

A YEAR OF FESTIVALS

BEFORE YOU WATCH









- Look at the pictures and captions. Write the correct expression next to the definition.
 - 1 a large flying object that has a container below where people can travel
 - 2 the shortest day and longest night of the year
 - 3 objects in the sky that produce a loud noise and bright, colorful light
 - 4 clothes that someone wears to look like someone else
- PAIR WORK Think of a celebration that happens once a year. What is the celebration for? How do people celebrate? Share what you know with a partner.
- PREDICT Look at the picture. What do you see? What do you think the video is about? Make a prediction.
 - a different ways to travel
 - **b** a race around the world
 - c different kinds of celebrations



Ą	Watch the video. What is it about? Was you What is the event in the picture on page 53?	-	ction from exercise C on page 53 correct?
3	Match the activities (1–8) with the places whin more than one place.	here th	ney happen (a-f). Some activities happen
	1 buying flowers	a	Albuquerque
	2 fireworks	b	Australia
	3 artists gather	c	Brazil
	4 dragons dancing	d	Hong Kong
	5 races	е	South America
	6 eating melted cheese	f	Switzerland
	7 music, dancing, and costumes		
	8 eating Mexican food		
_	Correct the mistake in each sentence to ma	ke it tr	ue.
	1 People in Switzerland give money, flowers	s, and f	ruit.
	People come to New Mexico from all over	r the wo	orld to make music.
	The winter solstice takes place on the day	with th	ne most sunlight hours.
	4 At the Balloon Fiesta, there's music and da	ancing.	
	5 In North American countries, the month o	of June	is in winter.
	6 New Year's is celebrated on the last day of	f Janua	ry.
)	Order the festivals (1–4) from earliest in the	e year t	o the latest.
	winter solstice (South America)		
	Chinese New Year		
	New Year's (global)		
	Balloon Fiesta		

	sten for these sentences and cor e missing words.	mplete				
	early October, people from all ov	ver	*			
	see the ²	one -	y v			
ba Fie	alloons at the Albuquerque Balloons esta. There are over 600 balloons alloon ³	1B) ¥	<i>9</i> ₹			
	nd rides. At Albuquerque's Old To visito					
ca	n enjoy ⁵					
M	exican food.					
Ar	nd then, at the end of every year,	many countries celebrate the same	e			
6		ast day of December is when you o				
7		apore, the U.K., Brazil, the U.S.A., 8_	,			
an	ıd ⁹	Happy New Year!				
۸.	nswer the questions based on th	so information in the video				
	•					
1	What gifts do people give in Ho	ing Kong in late February!				
2	What instruments do people play at the Interlaken music festival?					
3	Where are Ecuador and Peru? Where is New Mexico?					
4	How many balloons are in the B	alloon Fiesta?				
5	What two festivals have people dancing in costumes?					
6	What is the Swiss food called "fo	ondue"?				
	neck (🗸) the descriptions in each an one correct answer.	n column that are true for the fest	ival. There can be more			
	Chinese New Year	Interlaken Music Festival	Winter solstice			
	People buy lots of flowers.	popular fall festival	happens on the day with the fewest sunlight hours			
	There's a huge fireworks show.	Musicians from all over the world play folk music.	happens on the day with the most sunlight hours			

A What does a fun festival need to have? Make a list.







- B PAIR WORK Create a celebration using the list you made in exercise A. It can be an imaginary holiday or festival. Answer the questions about it.
 - 1 What does it celebrate?
 - 2 Where and when does it take place?
 - 3 What special food do people eat?
 - 4 What do people do?
- C PAIR WORK With your partner, make an advertisement for your celebration. Include details from exercise B. Then share your advertisements with the class and take a vote about which celebration is the most interesting.

BEFORE YOU WATCH











A Write the words in the box next to the correct definitions. Then match the definitions to the pictures above.

department store drone experience mall online shop

1 a place to buy something on the internet
2 something that happens to you
3 a large shop divided into parts that sell different things
4 a remote-controlled aircraft
5 a large indoor shopping area

B Match the words in each column to make sentences.

Go —	a manicure	at the grocery store.
Get	shopping —	at the nail salon.
Do	electronics	at the gym.
Buy	exercise	at the department store.

- C Where do you do your shopping? Make a list of things you buy at each place. Compare your list with a partner.
 - a grocery store online a shopping mall a department store
- D PREDICT Look at the picture. What does it show? What do you think the video will be about? Make a prediction.
 - a cool gadgets
 - **b** the future of shopping
 - c robots and technology



	Watch the video. What is it about? Was your prediction from exercise D on page 57 correct? What does the picture on page 57 show?					
В	Read the definitions. Write one of these words from the video next to the correct definition: compete, deals, hobbies, survive. 1 low prices to pay for something 2 to continue to exist 3 to try to be better than someone or something else 4 activities to do during free time					
C	Check (/) the shopping experience that completes the sentence correctly. Online shops Shopping malls are closing stores let people find good deals mail things for free need to offer new things to survive offer things to touch and feel in real life hurt sales at department stores must compete with the internet.					
O	 Correct the mistake in each sentence to make it true. Many department stores in malls are opening new stores. Young people like to spend money on clothes. People today spend less money on sports and travel. 					
	 A lot of people say online sales are helping sales at the mall. For online shops to survive, they are going to have to offer new things. 					







E	Name three types of experiences the video says your Then name four things the video says malls in other of Youth experiences: International malls:	countries offer.				
F	Complete the sentences with the words you hear.					
	1 of the malls in the U.S. are going	to close by the year				
	2 A lot of people say online shopping is	the				
	3 Online shops often things to you for					
	4 So are malls going to	? Probably not.				
	5 People still like to go to the store and	and see things in				
G PAIR WORK Ask and answer the questions about shopping with your partner. 1 Q What is going to happen to the big department stores?						
	2 Q What do people say is going to kill the mall?					
	A					
	3 Q What do people spend more money on these da	ys?				
	Α					
	4 Q What are malls going to have to do to survive?					
	A					



- A PAIR WORK Discuss the questions from the video. What is the mall of the future going to look like? What will people buy there: things or experiences?
- B PAIR WORK Imagine a mall of the future. What things will it sell? What experiences will it offer? How will it compete with online shopping? Work with a partner and take notes.

MALL OF THE FUTURE	
Types of stores	Types of experiences
How is it better than online shopping?	

C PAIR WORK What other things that happen now in real life are going to happen online in the future? Is this change a good thing or a bad thing? Why?

VACATION TIME

BEFORE YOU WATCH

A PAIR WORK Look at the pictures. Do these make good vacation destinations? What do people do when they go to these places?







- B Circle the correct meaning for the word in **bold**.
 - 1 When they go away on vacation, they always want it to be an **adventure**.
 - a exciting experience

- **b** new experience
- 2 Some vacations are **challenging** when the weather isn't nice.
 - a boring

- **b** difficult
- 3 When I go skiing, I need to take all my **equipment**.
 - a things for an activity or purpose
- **b** travel bags
- 4 I like to go **hiking** in the mountains if the weather is not too hot.
 - a walking a short distance

- **b** walking a long distance
- 5 I take my guests **sightseeing** when they want a local guide.
 - a meeting new people

- **b** visiting interesting places
- 6 If you plan a **trip**, you get a better idea of what you want to see and do.
 - **a** going somewhere and returning home
- **b** going somewhere and staying there
- C PAIR WORK Read the statements. Do you agree or disagree? Explain to a partner.



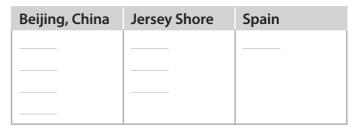
- 1 Choosing where to go on vacation is easy.
- 2 You have to go far away to have a good vacation.
- 3 You should get advice when you plan a vacation.

A Watch the video. Then match the questions (1–6) with the answers (a–f).



	 1 What do people do most of the time? 2 What people do after working for a while? 3 What is Cindy going to do? 4 What does Cindy plan to do? 5 What don't Josh and his family want to do? 6 What do Tina and Mark want to do on their vacation? 		 a go on a business trip b work or study a lot c have an adventure d go on a vacation far away from home e go on vacation f stay for an outro wookend 		
		·	f stay for an extra weekend		
3	Check (\checkmark) the sentences that are true. Correct the false ones.				
	1 Cindy plans to do some hiking on the weekend.				
	Cindy can look in a guidebook for restaurants.				
 The Jersey Shore is only a four-hour drive from where Josh and his family live. Josh's family has a dog, so they can rent a hotel near the beach. 					
	6 Some of the hikes are very easy.				
	7 Tina and Mark have a lot of equipment.				
-	Match the questions (1–6) with the answers (a–f).				
	1 What should Cindy see?	a	delicious snacks		
	2 What can Cindy take a taxi to?	b	Spain		
	3 What should Cindy ask about?	c	the Temple of Heaven		
	4 What can Josh's family enjoy?	d	the best local restaurants		
	5 Where do Josh and his family not need to go?	е	the Forbidden City		
	6 Where should Tina and Mark go?	f	restaurants		

- Read the activities mentioned in the video. Put the letter for each activity in the correct column of the table in the order you hear it.
 - a see Tiananmen Square
 - **b** go to the boardwalk
 - c cook at the house
 - d see the Great Wall
 - e hike in beautiful places
 - f rent a place near the beach
 - **g** try Peking roast duck
 - h see the Temple of Heaven





E How can Cindy find a restaurant that has delicious Peking roast duck? Circle the option that is <u>not</u> mentioned.



- a Look in a guidebook.
- **b** Try the restaurant that is closest to her hotel.
- **c** Ask her coworkers from China which restaurants are best.

AFTER YOU WATCH

A PAIR WORK Look at the picture and the model sentence. Write down four reasons why people take a vacation. Use *to* and *for*. Share your list with a partner.



People take a vacation to take a break from work.

- 1 People take a vacation
- 2 People take a vacation
- **3** People take a vacation
- 4 People take a vacation
- PAIR WORK Tina and Mark use equipment for their vacation. Look at the pictures. Write down some things you might need to use at these vacation places.







1

2

3

- GROUP WORK Discuss the questions.
 - 1 What advice can you give to someone who takes a vacation in your home country?
 - 2 Have you ever had an adventure for your vacation? If so, what did you do?
 - 3 What was your idea of a great vacation when you were young? What about now?

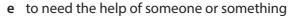
RISKS ON THE JOB

BEFORE YOU WATCH

- Look at the picture. What job is this person doing? What do you think is good and bad about this job?
- Match the words (1–6) with the definitions (a–f). Then decide if the word is an adjective, noun, or verb. Complete the chart.

1	depend on	
2	expect	
3	risk	
4	risky	
5	training	
6	volume	

- a to think that something will happen
- **b** the amount of sound something makes
- **c** dangerous because something bad might happen
- **d** the process of learning a new skill








C PAIR WORK What jobs do you see in the pictures? What is risky about these jobs? Discuss with a partner.







WHILE YOU WATCH

A	Read the list of jobs. Check (✓) the jobs you see in the video. □ athlete □ construction worker □ firefighter □ musician □ painter □ paramedic □ park ranger □ pet store worker □ pilot □ police officer □ taxi driver □ teacher
В	Circle the correct words to complete the sentences.
	 1 The danger of some jobs, like a firefighter, is clear / unclear. 2 Some jobs, like a musician, have risks / rewards we don't expect. 3 A movie star / rock star is more likely to have problems with their hearing than other jobs.
	4 Pet store workers have a <i>safe / risky</i> job.
	 5 Professional athletes have high-risk / low-risk jobs. 6 People have to think about possible risks of a job before / after they start working.
C	Check (/) the sentences that are true. Correct the false ones.
	1 Musicians depend on their eyesight.
	2 Paramedics are four times more likely to have hearing problems than people in other jobs.
	Working in a pet store is a risky job.
	4 There are over 10,000 injuries to pet store owners every year.
	5 Construction workers get more injuries than pet store owners.
	6 Athletes are strong, so they don't get injuries.

D Complete the sentences (1–6) with the correct words

- 1 Musicians have to
- 2 Musicians have problems with
- **3** Pet store workers get all kinds of injuries, like _____
- 4 Jobs like police officer and driver may be
- 5 Jobs like firefighter and bridge worker are clearly
- **6** Athletes have to

- a bites.
- **b** dangerous.
- **c** their hearing.
- **d** work very hard when training.
- **e** perform at high volumes.
- f risky.
- E Complete the paragraph about professional athletes with the words from the box. Then watch the video and check your answers.

accidents	twist				
When athletes are ¹ , sometimes ² happen. Athletes can ³ an ankle, ⁴					
their shoulders or arms, or get a head ⁵ an athlete can mean they won't ever play ⁶				. An injury for again.	



F PAIR WORK Under each picture, write the job and one way to make it safer. Then discuss ideas with your partner.







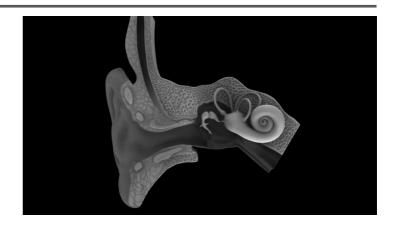


Hmm, a firefighter. Well, firefighters can wear safety suits.

And firefighters can exercise to make sure they're in good shape.

AFTER YOU WATCH

A PAIR WORK In the video, the narrator says musicians depend on their hearing. What other risky jobs do people depend on their hearing for? What could happen if they had trouble hearing?



В	PAIR WORK	Write jobs you might not want to do if you were afraid of
	animals	
	blood	
	heights	
	insects	
	loud noises	



GROUP WORK What risks can you think of for these jobs? Think of three more jobs that look safe but can have risks. What are they?

awyer office worker priotographici taxi anver	lawyer	office worker	photographer	taxi driver
---	--------	---------------	--------------	-------------

EXTREME WEATHER

BEFORE YOU WATCH



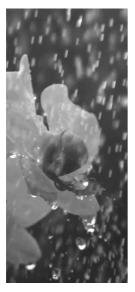




- A PAIR WORK Look at the pictures above. Describe the landscapes you see. What do you think the weather is usually like in these places?
- B Complete the sentences with words from the box.

	damage heavy pattern seasonal seasons wildfires						
1	There are fo	our	:	winter, spring	ı, summer, aı	nd fall.	
2	occur when an area burns strongly and out of control.						
3	Weather is when it lasts only during a certain time of the year					e year.	
4	A is something that repeats regularly in a certain way.						
5		rai	n falls hard a	and in a large	amount.		
6	Extreme we	ather like 1	flooding can	cause		to cars and ho	uses.

C PAIR WORK What different kinds of weather do you see in the pictures? What are the dangers in each kind of weather? Discuss with a partner.









WHILE YOU WATCH

A Watch the video and circle the correct answer to complete the sente	ntences.
---	----------

- 1 Seasonal weather depends on _____.
 - **a** where you live
- **b** what you do
- 2 In places where there are four seasons, you can expect one season to have
 - a sand

- **b** snow
- **3** Weather is considered extreme when
 - **a** there isn't a lot of rain
- **b** there isn't a lot of wind
- 4 The result of too much rain can be . .
 - **a** fires

- **b** floods
- **5** A tropical storm with very high winds is a ___
 - **a** sand storm

- **b** hurricane
- 6 North America had a lot of _____ in 2017.
 - a extreme weather
- **b** warm weather

B Circle the correct words to complete the sentences.

- 1 Seasonal weather *never / usually* follows a pattern.
- 2 In some places in the world, it is rainy for *all / part* of the year.
- 3 The *landscape / cityscape* and the weather combine to create extreme weather.
- 4 Plants grow / die when there is a drought.
- 5 Places where the ground is *low / high* can flood.
- **6** Hurricanes usually happen over oceans that are warm / cold.



C Read the extreme weather mentioned in the video. Put the corresponding letter in the correct column of the table in the order you hear.

- a It takes years of rain to end it.
- **b** Cars and houses are all in danger.
- c High temperatures make it worse.
- **d** It has very high winds.
- e Lakes dry up.
- f It can happen in places near a river.
- **q** It can happen in places like California and Australia.
- **h** Warm water spins with the winds.

Drought	Flood	Hurricane

Look at the pictures. Write the kind of extreme weather that happened in each place. Then write three things that can be damaged after extreme weather like this.





Match the first parts of the sentences (1–6) with the second parts (a–f) to make correct statements about the video.



- 1 Dry heat can
- 2 High temperatures can
- 3 Melting snow can
- 4 Droughts can
- 5 Hurricanes like Harvey and Irma can
- 6 High winds in dry areas can
- Read the statements below. Check (✓) the one that best summarizes the main idea of the video.
 - Floods can cause a lot of damage.
 - Hurricane Irma is an example of extreme weather.
 - In some places of the world, extreme weather can happen.

- **a** cause sand storms.
- **b** last for years.
- **c** cause fires.
- **d** cause floods.
- **e** make droughts worse.
- f cause a lot of damage.



AFTER YOU WATCH

- A PAIR WORK In the video, the narrator says that extreme weather seems to be on the rise. What does he mean? What might be some reasons why?
- B GROUP WORK Discuss the questions.
 - 1 What is the weather usually like in your home country?
 - 2 Have you ever experienced extreme weather? If so, describe what happened.
 - 3 What would be the best landscape to live in? What about the worst? Why?
- C GROUP WORK Imagine you have just heard about a hurricane coming your way. What would you do to prepare yourself and your family for it?



VIDEO TEACHING NOTES

1

CONNECTIONS

Story summary

Eduardo and Rick are preparing for a dinner party. Rick is cooking a meal of rice and vegetables for his friends. He explains that it is his grandparents' favorite dish. Rick's phone rings, and we find out Noemi and Christina are waiting downstairs to be let inside. Eduardo buzzes them in, and Noemi and Christina arrive at the door. They put away their umbrellas, and Christina comments that Eduardo is very organized. Then Rick serves the dish that he has prepared, and the friends sit down to eat.

Language summary

Grammar	Vocabulary	Functional language
be (affirmative, negative, questions)	People you know	Greet someone for the first time
Possessive adjectives	Everyday things	Greet someone who you know
Whose ?		Start conversations
Possessive pronouns		
Possessive 's		

BEFORE YOU WATCH p. 1

A **Review the language** Read the instructions aloud. Review *be* (affirmative, negative, and questions), and possessive adjectives. Have Ss ask and answer questions about themselves and then report on each other's answers to practice possessives.

be			
	Affirmative	Negative	Questions
I	am	'm not	Am I ?
He / She / It	is	's not	Is he/she/it
You / We / They	are	're not	Are you/we/ they ?

Possessi	ive adjectives			
I / my	you / your	he / his	she / her	
it / its	we / our	they / their		

Do the task Ss read the sentences aloud before they begin. Make sure they understand *coworker*. Ss write questions based on the reading and the words provided.

Review the task Ss share their answers with the class. Write the correct answers on the board. Review contractions: he is = he's, who is = who's, what is = what's, etc.

Answers

- 1 What is his name?
- 2 What are his friends' names?
- 3 Where is Rick from?
- 4 Where do his grandparents live?
- 5 Who is Rick's coworker?
- 6 What is his favorite dish?
- B Introduce the task Read the instructions aloud.

Do the task Ss answer the questions from exercise A.

Review the task Ss share their answers aloud. Write the correct answers on the board.

Answers

- 1 His name is Rick.
- 2 His friends' names / Their names are Eduardo, Christina, and Noemi.
- 3 Rick / He is from Seattle.
- 4 His grandparents / They live in Seoul, South Korea.
- 5 Noemi is Rick's coworker.
- 6 His favorite dish is vegetables and rice.
- C Introduce the topic Read the instructions aloud. As a class, think of some favorite dishes. What dishes are hard to cook? Easy to cook? Where do Ss eat them?

Do the task Ss ask each other about their favorite dishes and take notes.

Review the task Ss share their partners' answers aloud. What is the overall favorite dish?

WHILE YOU WATCH pp. 2-3

A **Introduce the task** Read the instructions aloud. Do the first example together and practice possessives.

Do the task Play the video. Ss check the correct people and circle the correct possessive in each sentence.

Review answers Ss read their answers aloud by forming complete sentences in the simple present, e.g., *Eduardo misses five calls on his phone*.

Answers

- 1 Eduardo, his 2 Rick, his 3 Noemi, her
- 4 Rick, his 5 Eduardo, his 6 Eduardo, their
- 7 Christina, her 8 Rick, his
- B **Introduce the task** Read the instructions and example sentence aloud.

Do the task Play the video. Ss listen for the sentences and rewrite them so they're correct.

Review answers Ask volunteers to read the corrected sentences aloud.

Answers

- 1 Eduardo has a problem with his phone.
- 2 Christina says <u>his (Eduardo's)</u> apartment is very <u>organized / tidy</u>.
- 3 **Christina** and Noemi put away **their** umbrellas.
- 4 Noemi brings dessert for her friends.
- 5 Rick always makes extra for his friend, Noemi
- 6 Noemi loves his (Rick's) cooking.
- C Introduce the task Read the instructions aloud. Ask individual Ss to read the sentences aloud. Correct for pronunciation and emphasis.

Do the task Play the video. Ss identify the speakers.

Review answers Ss read their answers aloud.

Answers

- 1 Eduardo 2 Noemi 3 Christina 4 Christina 5 Rick
- D **Introduce the task** Read the instructions aloud. Check Ss understand the verb *to serve*.

Do the task Play the video. Ss order the sentences.

Review the task Ss read the answers aloud.

Answers

- 7 The friends sit down to eat.
- 6 Rick serves his grandparents' favorite dish.
- 4 Noemi and Christina arrive.
- 1 Eduardo looks out the window.
- 5 Christina puts away her umbrella.
- 2 Eduardo says the food smells great.
- 3 Rick and Eduardo speak on the phone with Noemi and Christina.
- E **Introduce the task** Read the instructions aloud. Make sure Ss understand the word *surprise*. Review possessive pronouns: *mine*, *yours*, *his*, *hers*.

Do the task Play the video. Ss complete the sentences.

Review the task Ss read their answers aloud. For number 3, explain that the expression *come on* is used to encourage someone to do something. Ss think of other words used to express surprise or show encouragement.

Answers

1 Wow 2 yours 3 Come on 4 Hey 5 favorite 6 eat

Words that show surprise: Wow, Hey

AFTER YOU WATCH p. 4

A **Introduce the task** Read the questions aloud. Point out the Glossary box that explains the meaning of *make fun of*.

Do the task Play the video. Ss can do this individually, in pairs, or as a class.

Review answers Ss share their answers with the class.

Answers

1 It means his apartment is very tidy, and so is Eduardo!

Answers to 2 and 3 will vary.

B PAIR WORK Introduce the task Read the instructions aloud. Ask Ss to say words to describe personality. Make a list on the board.

Do the task Ss do the task individually and then share answers in pairs.

Review answers Ss share their answers with the class.

C PAIR WORK Introduce the task Read the instructions aloud. Use an example from exercise B to practice asking and answering the questions.

Do the task Ss do the task in pairs.

Review answers Ss share their answers with the class.

WORK AND STUDY

Story summary

It's Monday again, and Noemi and Rick are about to start work at Rick's office. Rick has to get the printer started. Meanwhile, Noemi is confused about the orders. They text back and forth about the tasks, and it's causing further confusion. Finally, Rick comes to Noemi's desk to help solve the misunderstanding. Noemi asks Rick about some textbooks and design models she saw in his text message, and Rick explains that he is taking a design course. They decide to do a little work before getting more coffee.

Language summary

Grammar	Vocabulary	Functional language
Simple present for habits and routines (affirmative, negative, questions)	Expressions with <i>do, have,</i> and <i>make</i> Work and study items	Explain, check, and solve a technology problem
this / that one		
these / those ones		

BEFORE YOU WATCH p. 5

A **Review the language** The words in this exercise preview the video and will be necessary for comprehension. Read the instructions aloud. Do one or two examples as a class. Can Ss guess what the topic is about?

Do the task Ss match the words and their definitions.

Review answers Ss read their answers aloud. Go over any unfamiliar vocabulary in the definitions. As an extension, ask Ss which items have to do with office work (*printer*, *label*) and ask them to think of more office-work vocabulary.

Answers

1d 2f 3g 4c 5b 6e 7h 8a

B **Introduce the task** Read the instructions aloud. Ss match the photos with the sentences. Make sure they understand *unhappiness*.

Do the task Ss match the photos with the sentences.

Review answers Ss read their answers aloud and say which expression shows unhappiness. Review *this, that, these,* and *those.*

Answers

1 B 2 A 3 C *Ugh* = shows unhappiness

C PREDICT Introduce the task Ss look at a picture of Noemi at her desk looking frustrated. Ss say what they think she is doing and guess why she is upset. Read the instructions aloud.

Do the task Ss discuss the questions about Noemi with each other and take notes.

Review answers Ss read their answers aloud. Do they guess she is at work? Do they guess she is confused about something? Get ready to watch the video and learn why she is upset.

WHILE YOU WATCH pp. 6-7

A **Review answers** Read the instructions aloud. Play the video. Did Ss correctly predict where Noemi is, what job she does, and why she is unhappy?

Answers

Noemi works in an office with Rick. She is at her desk. She is unhappy because it is Monday morning and she is confused about the orders.

B **Introduce the task** Ss match Rick and Noemi with certain things they do. Read the instructions aloud.

Do the task Play the video. Ss complete the task individually or in pairs.

Review answers Ss read their answers aloud. They should read each item as a question (e.g., *Who needs a vacation?*) and then answer it in a complete sentence (e.g., *Noemi needs a vacation*).

Answers

1 Noemi 2 Rick 3 Rick 4 Noemi and Rick

5 Noemi 6 Rick 7 Rick

C **Introduce the task** Ss listen to complete missing information. Read aloud the instructions. Ss guess the missing words, then watch Episode 2.

Do the task Play the video. Ss watch and complete the missing information.

Review answers Ss read the dialogue aloud in pairs. Correct mistakes as a class. Point out the emphasis on question words and on *these / that*. Point out how Noemi and Rick ask and repeat questions to get information and solve problems.

Answers

- 1 everything OK 2 printer 3 These 4 And these
- 5 that picture 6 What about it
- D **Introduce the task** Ss complete the missing information about Noemi and Rick. Read the instructions aloud. Ss predict their answers.

Do the task Play the video again. Ss complete the task.

Review answers Ss read their answers aloud.

Answers

- 1 Monday 2 Where 3 calendar
- 4 job 5 design 6 architecture
- E **Introduce the task** This task asks Ss to order sentences. Read the instructions aloud.

Do the task Ss complete the activity.

Review answers Have Ss read aloud the answers in the correct order. Check that Ss understand *spill* and the phrase *in person*.

Answers

- 2 Noemi can't hear Rick, so she texts him.
- 5 Rick explains he studies design on Tuesdays and Thursdays.
- 3 Rick comes to speak with Noemi in person.
- 1 Noemi spills her coffee.
- 4 Noemi asks Rick about the picture of the textbook.
- 6 Noemi and Rick agree to do some more work and then get coffee.
- F **Introduce the task** Ss answer questions based on the video. Read the instructions aloud. Review the simple present.

Do the task Ss complete the task individually or in pairs.

Review answers Volunteers write their answers on the board. Check that Ss understand *loud/noisy*. Ask: *What word means the opposite?* (quiet)

Answers

- 1 It is Monday morning.
- 2 Noemi spills coffee on her calendar.
- 3 Rick can't hear Noemi because the printer is too loud/noisy.
- 4 Rick's parents live in South Korea.
- 5 No, Rick doesn't love his job. He loves design and architecture.
- 6 Rick's models and textbook are for his design course.
- 7 It's is a hard morning for Noemi. She spills her coffee and she is confused about the orders.

AFTER YOU WATCH p. 8

A **Introduce the task** Ss complete sentences to say what Rick and Noemi do at work and what they do *before* and *after* work. They can use their imaginations. Read the instructions aloud.

Do the task Ss complete the task.

Review answers Ss will use their answers in the next task, exercise B.

B PAIR WORK Introduce the task Ss put the words in order to make questions. Then they take turns role-playing as Noemi and Rick and asking and answering the questions based on their answers to exercise A. Read the instructions aloud.

Do the task Ss complete the task.

Review answers Ss read their answers aloud.

Answers

- 1 What time do you wake up?
- 2 Do you drink a lot of coffee?
- 3 How many cups of coffee do you drink each day?
- 4 When do you leave the office?
- 5 Where do you go after work?
- 6 How do you feel about Fridays and Mondays?
- C **Introduce the task** Ss answer the questions in exercise B for themselves. Then they ask their partners the same questions and see what they have in common. Read the instructions aloud.

Do the task Ss complete the task, first individually, then in pairs.

Review answers Ss share what they have in common. Ask questions to see what the class has in common, e.g., *Who drinks a lot of coffee? Who takes the bus to class?* etc.

LET'S MOVE

Story summary

Christina and Noemi are at the gym. Christina is teaching Noemi some dance steps. Christina stops to take a phone call from her daughter when Eduardo arrives. Noemi greets Eduardo, and they start a conversation about why he's at the gym. He explains he is training for a race, and Noemi explains her routine practicing dance with Christina. Noemi and Eduardo make plans to see each other Friday.

Language summary

Grammar	Vocabulary	Functional language
Present continuous	Sports	Ask for information
Simple present and present continuous	Exercising	

BEFORE YOU WATCH p. 9

A **Review the language** Review the present continuous for actions in progress and make sure Ss understand the vocabulary: practice, dance moves, enter, lifts weights.

Do the task Ss look at the pictures and say what Eduardo, Noemi, and Christina are doing. Read the instructions aloud. Ss complete the sentences.

Review answers Ss read their answers aloud.

Answers

- 1 Noemi and Christina are practicing dance moves.
- 2 Christina is speaking on the phone.
- 3 Eduardo is entering the room.
- 4 Eduardo is lifting weights.
- B Introduce the task Read the instructions aloud. Introduce the topic of exercise and training. It can be sports, exercise, or learning and getting better at something. Review sports and exercise vocabulary, and make sure Ss understand the words *practice* and *training*. Review the simple present for regular activities.

Do the task Ss answer the questions.

Review answers Ss share their answers with the class.

Answers

Christina, Noemi, and Eduardo are in the gym. Answers to the other questions will vary.

C PREDICT Introduce the task Read the instructions aloud.

Do the task Ss answer the questions and share their predictions with the class.

Review answers Ss will check their answers in the next activity.

WHILE YOU WATCH pp. 10-11

A **Review answers** Read the instructions aloud. Ss watch the video to see if their predictions to exercise C on page 9 were correct. Discuss the answers as a class. Since Eduardo and Noemi talk about many topics, list them on the board and explain any difficult vocabulary.

Answers

Christina is speaking to her daughter, Marina. Eduardo and Noemi are talking about their exercise routines.

B Introduce the task Read the instructions aloud. Ss check the true sentences and then correct the false ones.

Do the task Play the video. Ss complete the task.

Review answers Volunteers share their answers with the class, reading the corrected sentences aloud.

Answers

- 1 /
- 2 /
- 3 Noemi and Christina do not come to the gym often.
- 4 Eduardo lifts weights now.
- 5 🗸
- 6 Eduardo does not feel ready for the race.
- 7 **Christina** watches dance videos every day. / Noemi watches videos on Tuesday.
- 8 Noemi **doesn't give** Eduardo a tour of the gym.
- 9 Noemi and **Eduardo** make plans for **Friday**.

C **Introduce the task** Read the instructions aloud. Ss listen for the questions and complete the missing words.

Do the task Play the video and have Ss complete the missing information.

Review answers Have Ss read their answers aloud.

Answers

- 1 How's it going 2 What are you doing
- D Introduce the task Read the instructions aloud.

Do the task Play the video. Ss complete the task.

Review answers Ss share their answers with the class.

Answers

Tanith is a dance vlogger. / posts videos every day. The food trucks are open only on Friday evenings. Christina practices new dance steps with Noemi. / asks her daughter a question.

E **Introduce the task** Read the instructions aloud. Ss put sentences in order as they happen in Episode 3.

Do the task Play the video. Ss order the sentences.

Review answers Ss read their answers aloud.

Answers

- 2 Christina gets a call from her daughter.
- 7 Eduardo and Noemi make plans to go to the food trucks together.
- 1 Noemi learns new dance steps with Christina.
- 5 Noemi offers to give Eduardo a tour.
- 3 Eduardo arrives at the gym.
- 4 Eduardo explains he is training for a race.
- 6 Noemi tells Eduardo who Tanith is.
- F Introduce the task Read the instructions aloud.

Do the task Play the video. Ss read and correct the mistakes in the paragraph. This is a challenging task, and they may work in pairs.

Review answers Ss compare their answers in pairs and then as a class.

Answers

Christina and <u>Noemi</u> are at the gym. Christina is teaching Noemi <u>dance steps</u>. Christina stops to take a phone call from her <u>daughter</u>, when Eduardo <u>arrives</u>. Noemi greets <u>him</u>, and they start a <u>conversation</u> about why he's at the gym. He explains he's training for a <u>race</u>, and Noemi tells him about the dance videos <u>Tanith</u> makes. Finally, Noemi and Eduardo make plans to see each other <u>Friday</u> night.

G Introduce the task Read the instructions aloud.

Do the task Play the video. Ss complete the missing information.

Review answers Ss read the conversation aloud. Discuss why the word *real* is repeated. Ask Ss if they can spot which word shows surprise. (*Hey!*)

Answers

1 vlogger 2 dancer 3 every day 4 Every day 5 That's a lot 6 day 7 real 8 real

AFTER YOU WATCH p. 12

A **Introduce the task** Read the questions aloud. Make sure Ss understand the verb *train*. Review different types of exercises.

Do the task Ss answer the questions in pairs.

Review answers Ss share their answers aloud.

Answers

Eduardo is training for a race. He is swimming and lifting weights at the gym.

B **Introduce the task** Read the questions aloud. Review sports and exercise vocabulary. Tell Ss they do not have to choose a sports event. (For example, they can practice for a singing or art contest.)

Do the task Ss complete the chart.

Review answers Ss share their answers aloud.

C PAIR WORK Introduce the task Read the instructions aloud. Explain *improve*. Write example suggestions on the board using either *should* + infinitive or using simple imperatives.

Do the task Ss ask their partners questions and take notes.

79

Review answers Ss share their answers aloud.

GOOD TIMES

Story summary

Eduardo and Christina are at Christina's office preparing a surprise birthday party for Noemi. Christina is speaking to Rick on speaker phone, making sure they have everything they need. The friends discuss Noemi's whereabouts. Later, Rick shows up with pizza for the surprise party. The friends are wondering where Noemi is when she finally arrives. They give her flowers and a card, and then the friends take a selfie together to commemorate the occasion.

Language summary

Grammar	Vocabulary	Functional language
Present continuous for future plans	Pop culture	Make and accept invitations
(affirmative, negative, questions)	Gift items	Plan where and when to meet
Object pronouns		

BEFORE YOU WATCH p. 13

A PREDICT Introduce the task Read the instructions aloud, asking Ss the questions. Ask them about other celebrations and write a list on the board.

Do the task Ss do the task as a class.

Review answers Ss share their answers. They will probably guess it is a birthday party but *not* a surprise party. Wait to discuss *surprise party* until *While you watch*, exercise A, when Ss check their answers to this activity.

B **Introduce the task** Review vocabulary. Read the instructions aloud.

Do the task Ss unscramble the words.

Review answers Ss share answers. Check that they know the meaning of the vocabulary words. Tell Ss to add more gift vocabulary to the board. This leads in to exercise C.

Answers

- 1 a candle 2 some perfume 3 a birthday cake
 4 a bouquet of flowers 5 a gift card 6 some jewelry
 7 some candy
- C Introduce the task Read the instructions aloud. Review gift vocabulary. Do some examples together as a class using the exercise models.

Do the task Ss choose gifts and explain their choices to a partner.

Review answers Ss share their answers aloud. As a class, decide which is the *most fun* gift, the *most useful* gift, and the *weirdest* gift?

D Introduce the task Read the instructions aloud.

Do the task Ss circle the phrase individually and then share with a partner.

Review answers Ss raise their hands to indicate the phrase they circled as you say each one.

Answer

Say cheese! It means people should smile for a photo.

WHILE YOU WATCH pp. 14-15

A **Review answers** Read the instructions aloud. Ss watch the video to see if their predictions to exercise A on page 13 were correct.

Answe

Eduardo, Rick, and Christina are having a surprise party for Noemi.

B **Introduce the task** Read the instructions aloud. You may want to read aloud the sentences and make sure everyone understands the phrasal verb *set up* and the verb *post* (to social media).

Do the task Play the video. Ss complete the activity.

Review answer Ss share their answers aloud. They should use complete sentences, e.g., *Rick brings the pizza. Eduardo and Christina set up decorations.*, etc.

Answers

- 1 Rick 2 Eduardo and Christina 3 Eduardo
- 4 Noemi 5 Christina 6 Christina 7 Rick
- 8 Noemi 9 Eduardo

C Introduce the task Read the instructions aloud.

Do the task Play the video. Ss complete the activity.

Review answer Ss share their answers aloud and practice the conversation in pairs. Encourage Ss to identify which examples of present continuous refer to the present and which refer to the future.

Answers

- 1 you're bringing 2 right 3 I'm texting 4 is 5 coming 6 she coming
- D **Introduce the task** Read the instructions aloud. Ss circle the correct answers.

Do the task Play the video. Ss complete the activity.

Review answer Ss read their answers aloud in complete sentences.

Answers

1b 2a 3b 4a

E Introduce the task Read the instructions aloud.

Do the task Play the video. Ss complete the task.

Review answer Ss read their answers aloud.

Answers

- 1 Rick 2 Christina 3 Rick 4 Christina
- 5 Christina 6 Rick 7 Noemi 8 Christina
- 9 Christina

Happening now: *Is she coming now?* Future action: *He's starting next week.*

F **Introduce the task** Read the instructions aloud. Check Ss understand the verbs *prepare* and *wonder*.

Do the task Play the video. Ss complete the task.

Review answer Ss read their answers aloud.

Answers

- 3 Rick arrives with pizza.
- 4 The friends are <u>wondering</u> where Noemi is when suddenly she **arrives**.
- 1 Eduardo and Christina are **preparing** a surprise birthday party for Noemi.
- 5 They **give** her flowers and a gift card.
- 6 They <u>take</u> a selfie together.
- 2 Christina <u>talks</u> to Rick on speaker phone, making sure they have everything for the party.

G Introduce the task Read the instructions aloud. Review object pronouns.

Do the task Play the video. Ss complete the task.

Review answer Ss read their answers aloud.

Answers

1 her 2 me 3 it 4 him 5 them

AFTER YOU WATCH p. 16

A **Introduce the task** Read the instructions aloud. Tell Ss they must guess who says each of these things based upon what they know from the video. Encourage Ss to use complete sentences with *because*.

Do the task Ss complete the task.

Review answer Ss share their answers aloud.

Answers

1N 2R 3E 4N 5C

B **Introduce the task** Read the instructions aloud. Make sure Ss understand *accept* and *decline*.

Do the task Ss match the messages with the speakers.

Review answer Ss read the answers aloud. Make sure Ss understand how "Are you kidding?" is used. (Eduardo means he loves the pizza.)

Answers

- 1 c, Want to lift weights with me ...(invitation) / I'd love to but ... Maybe next time. (decline)
- 2 b, Would you like to join me? (invitation) / Sorry, but I have to ... (decline)
- 3 a, Would you like another slice? (invitation) / I guess I can have another. (accept)
- C PAIR WORK Introduce the task Read the instructions aloud. Model sentences on the board for inviting, accepting, declining, and suggesting a meeting place or time.

Do the task Ss make invitations in pairs and accept or decline.

Review answer Ss share their conversations with the class.

FIRSTS AND LASTS

Story summary

Christina has been working on a photo album as a Father's Day gift for her dad. She's getting overwhelmed by the process when Noemi shows up with lunch for her and helps her get it sorted out. They choose ten photos to illustrate each of the five days that Christina's parents were visiting.

Language summary

Grammar	Vocabulary	Functional language
Simple past	Opinions and feelings	React to good and bad news
Simple past negative and questions	Live events	

BEFORE YOU WATCH p. 17

A **Review the language** Ask Ss to read each of the adjectives aloud and check pronunciation and understanding.

Do the task Ss identify the adjectives that are feelings.

Review answers Ss give their answers. Elicit other emotions and write them on the board. Notice: Ss may ask about the difference between *bored* and *boring* or *excited* and *exciting*. Explain this by separating them into opinions and feelings.

Answers

happy, proud, sad

B Introduce the task Give Ss one minute to think about last weekend. Ask them to think about ways they can use the adjectives here and any new ones on the board. Demonstrate with two sentences – one with a feeling and the other with an opinion.

Do the task Ss talk about their weekends using the adjectives in exercise A and those written on the board.

Review answers Volunteers share two sentences about their weekend with the class – one with a feeling adjective and another with an opinion adjective.

C PAIR WORK Introduce the task Draw Ss' attention to the image of a family looking at a photo album and elicit the vocabulary photo album.

Do the task Ss ask and answer the questions in pairs.

Review answers Ss discuss their answers with the class.

D PREDICT Introduce the task Read the instructions aloud. Check Ss' understanding of the events. Draw their attention to the past tense verbs.

Do the task Ss check their predictions.

Review answers Ss discuss their predictions with the class. They will check answers in exercise A on page 18.

E **Do the task** Ss discuss as a class the reasons why they checked the events in exercise D.

WHILE YOU WATCH pp. 18–19

A **Review answers** Revisit exercise D on page 17. Play the video. Did Ss correctly predict the events Christina's parents made photo albums about? Look at the adjectives in exercise A on page 17 and elicit which adjectives describe Christina's parents.

Answers

All items should be checked.

B Introduce the task Read the instructions aloud.

Do the task Play the video. Ss complete the task.

Review answers Ss share answers, reading the corrected sentences aloud.

Answers

- 1 🗸
- 2 Christina is making a photo album for **Father's Day**.
- 3 /
- 4 The photo album is about when Christina's parents <u>visited</u> New York.
- 5 They took the boat to the Statue of Liberty.
- 6 Christina's mom thought it was <u>dangerous</u> to go to the top of the Empire State Building.
- 7 Marina was sad on day five.
- 8 🗸

C **Introduce the task** Ss identify the order of events. Read the instructions and the sentences to aloud confirm understanding.

Do the task Play the video. Ss complete the task.

Review answers Ss share answers, reading the sentences in the correct order aloud.

Answers

- 5 Her parents left.
- 1 The family went to Central Park.
- 3 The family went to the Statue of Liberty.
- 4 The family went to the Empire State Building.
- 2 The family went to Times Square, Fifth Avenue, and a Broadway show.
- D **Introduce the task** Read the instructions aloud and ask student to look at the photos and then read the adjectives.

Do the task Play the video. Ss complete the task.

Review answers Ss share answers, reading the completed sentences aloud.

Answers

- 1 Central Park 2 beautiful 3 Times Square 4 happy 5 Statue of Liberty 6 cool 7 Empire State Building 8 dangerous 9 amazing 10 sad
- E **Introduce the task** Read the instructions aloud. Ss need to watch the video from 3:55 to 4:11 to do the exercise.

Do the task Play this section of the video. Ss complete the activity.

Review answers Ss share their answers aloud and practice the conversation in pairs. Ss discuss the two adjectives Christina used to describe Noemi and why she used them.

Answers

1 fix 2 bring 3 amazing 4 friends 5 good 6 See you soon

Adjectives to describe Noemi: amazing, good

AFTER YOU WATCH p. 20

A **Introduce the task** Read the questions aloud. Confirm that Ss understand *organizing*.

Do the task Ss discuss the questions in pairs.

Review answers As a class, discuss Ss' responses to the questions.

Answers

The photo album is about her parents' visit to New York. The album has 50 photos in it. It is organized by day. They visited for five days. There are ten photos for each day.

B **Introduce the task** Read the task aloud and have Ss brainstorm some possible subjects for photo albums and who they might make a photo album for.

Do the task On each note Ss write the event that each photo would describe.

Review answers Ss share their photo album ideas with a group. Encourage them to use adjectives in their descriptions of the events. Ask volunteers to share with the class.

C **Review the language** Guide Ss through creating *yes/no* questions and information questions. Draw a plus sign on the board and divide it into the following: *to be* – informational, *to be* – *yes/no*, *do* – informational, and *do* – *yes/no*.

Do the task Ss write the questions.

Review answers Ss will use the questions when they write in exercise D.

D PAIR WORK Introduce the task Read the instructions and put Ss in pairs.

Do the task Ss take the role of interviewer or the parent, ask and answer the questions, and then switch roles. Then ask Ss to find a new partner. Monitor for use of past tense verbs and question forms.

Review answers Ask volunteers to ask and answer their questions for the class.

BUY NOW, PAY LATER

Story summary

Eduardo has just bought a great deal of new soccer gear online, and some of it wasn't what he wanted. He bought more than he wanted due to online sales. Rick comes by and teases him about his "problem" with online shopping. Eduardo tries to explain. At the end, the delivery guy comes with even more boxes. Eduardo then asks Rick to help him start preparing return labels.

Language summary

Grammar	Vocabulary	Functional language
be going to	Money	Explain your language problem
Determiners	Shopping	Explain the function of the thing you
		want

BEFORE YOU WATCH p. 21

A **Review the language** Draw Ss' attention to the pictures. Then elicit the words they know.

Do the task Ss match the picture with the words.

Review answers Ss share their answers with the class. Monitor for pronunciation.

Answers

1 E 2 A 3 B 4 D 5 C 6 F

B **Introduce the task** Read the instructions aloud. Ss then look at the ads.

Do the task Ss discuss the questions in pairs.

Review answers Ss share their answers with the class, explaining why the deals are good for a team, not a single player. Write any "sales" vocabulary on the board. Notice: The grammar used in advertisements is truncated. Ensure that Ss understand what words are missing from advertisements, e.g., articles and verbs.

Suggested answers

The ads are probably on a sporting goods website. They are good for a team because they are selling ten balls and giving away a free net.

C **Introduce the task** Read the questions aloud. Encourage Ss to think about their personal shopping habits.

Do the task Ss discuss the questions in pairs.

Review answers Ss discuss their habits with the class. See if any Ss have any of the same habits.

WHILE YOU WATCH pp. 22-23

A **Introduce the task** Ss look at the pictures first and imagine the plot.

Do the task Play the video. Ss do the task.

Review answers Ss discuss their answers in pairs and then report to the class.

Answers

A 3, B 5, C 2, D 1, E 4

B **Introduce the task** Read the instructions aloud. Ss use their own words to retell the story. Ask: *How does Rick feel in the first picture? How about the second? And the third?* Possible answers: *surprised, confused, helpful, nice, hopeful.*

Do the task Play the video. Ss do the task with a partner. Monitor language use and provide vocabulary if needed.

Review answers Ss discuss their answers with the class.

C **Introduce the task** Read the instructions. Ask Ss to listen for *be going to* and past tense verb forms.

Do the task Play the video. Ss do the task.

Review answers Ss discuss their answers with the class. Talk about the difference between the two verb tenses in the conversation.

Answers

- 1 want to buy 2 Are you going to use
- 3 I'm going to return 4 how did 5 needed
- 6 ordered 7 I'm going to return

D Introduce the task Ss check the sentences that are true and correct the false ones. Read the instructions aloud.

Do the task Play the video. Ss complete the task.

Review answers Ss share answers, reading the correct sentences aloud.

Answers

- 2 Eduardo is going to return most of the stuff.
- 3 Eduardo doesn't need a net.
- 5 Eduardo saved **\$5** on the sports drinks.
- 6 **/**
- E Introduce the task Read the instructions aloud. Draw Ss' attention to the determiners in the word box.

Do the task Play the video. Ss complete the task with the determiners they know and then compare answers in pairs.

Review answers Play the video again. Pause after each sentence in the exercise is stated in the video so that Ss can check their answers.

Answers

1 many 2 all 3 most of 4 some 5 two 6 one 7 most of, all of, one of 8 No

AFTER YOU WATCH p. 24

A **Introduce the task** Read the instructions aloud. Help Ss to remember which character was Eduardo and which was Rick. Ask: Which one shopped too much? (Eduardo). Draw their attention to the phrases in the previous exercise.

Do the task Ss do the task and then compare their answers with a partner.

Review answers Ss report their answers to the class. Use this as an opportunity to do choral repetition of the lines to practice pronunciation and emphatic stress.

1 E 2 R 3 E 4 E 5 R 6 R 7 E 8 R

B **Introduce the task** Read the instructions aloud.

Do the task Ss discuss the questions as a class.

Review answers Help Ss articulate why Rick is confused. He is confused because there is so much soccer stuff in the apartment.

Answer

C Introduce the task Read the instructions. Ask Ss to chorally repeat the words in the word box to practice pronunciation. Clarify any vocabulary misunderstandings.

Do the task Ss do the task and then compare their answers in pairs.

Review answers Ss share their answers with the class.

Answers

1 shopped online 2 sale 3 save 4 bought 5 return

D PAIR WORK Introduce the task Read the instructions and the questions aloud. Ask a volunteer to read the model conversation with you.

Do the task Ss discuss the questions in pairs.

Review answers Ss share their discussions with the class. Ask who in the class is similar to Eduardo.

7

EAT, DRINK, BE HAPPY

Story summary

All four characters are meeting for a quick dinner at the food trucks on a Friday night after work. Noemi and Rick arrive together. Eduardo enters carrying his soccer gear. Christina arrives a little after that. They are all tired and hungry. They discuss what they want to eat and what their preferences are. At the end, Eduardo receives a phone call which seems to be about a serious matter, and everyone is concerned.

Language summary

Grammar	Vocabulary	Functional language
Quantifiers	Naming food	Order food
Verb patterns	Describing food	Take an order
		Ask questions about food
		Ask for the check

BEFORE YOU WATCH p. 25

A **Introduce the task** Read the instructions aloud. Direct Ss to look at the photos. Ask if they usually eat any of these dishes.

Do the task As a class, match the foods with the countries.

Review answers Ss share answers as a class.

Answers

1b 2c 3a

B **Introduce the task** Read the instructions aloud. Encourage Ss to name traditional dishes from their cultures as a starter.

Do the task In pairs, student name dishes from the various countries.

Review answers Ss share their answers with the class. Write their responses in columns on the board for the next exercise.

Possible answers

China – dumplings, wonton soup, sweet and sour soup

U.S. – mashed potatoes, corn, ham, string beans

Mexico – burritos, enchiladas, tortas

Brazil - rice and beans, barbecue

India – biryani, naan, paneer

Japan – sushi, miso soup

Peru - ceviche, chicken

C **Introduce the task** Read the instructions aloud. Ask Ss to read the adjectives aloud, and confirm pronunciation and understanding. Give examples using the dishes on the board from exercise A.

Do the task Ss do the task with a partner.

Review answers Ss share their answers with the class. Write their responses next to the foods on the board. Check that Ss use all of the adjectives from the box.

D PREDICT Introduce the task Direct Ss to the pictures from the video. Read the questions with the class and check for understanding.

Do the task Ss discuss the questions and take notes.

Review answers Ss share their predictions with the class. Ss will check answers in the next activity.

WHILE YOU WATCH pp. 26-27

A **Introduce the task** Read the instructions. Ss check their predictions from exercise D on page 25. Were Ss predictions correct?

Do the task Play the video. Ss discuss their predictions and the correct answers.

Review answers Ss share their answers with the class.

Answers

Friday; Noemi says, "I am so glad it's Friday." Rick, Noemi, and Christina were at work. Eduardo is going to play soccer after they eat.

B **Introduce the task** Ss notice details about what the characters learn in the video. Play the first two minutes of the video. Read the instructions.

Do the task Play the video. Ss do the task.

Review answers Ss discuss their answers with the class.

Answers

1 c 2 a, d

C **Introduce the task** Ss listen and complete the sentences with language about food. Read the instructions. Ask Ss to listen for the language about food.

Do the task Play the video. Ss do the task.

Review answers Ss discuss their answers with the class. Clarify any questions about pronunciation and meaning. Play the section of the video again as necessary.

Answers

- 1 fried chicken 2 spicy sauce 3 Fish tacos
- 4 That's my favorite 5 ready to order
- 6 spicy things 7 Mexican food 8 usually
- 9 barbecue 10 noodles
- D **Introduce the task** Read the instructions aloud. Ask Ss to listen for language about food.

Do the task Play the video. Ss do the task.

Review answers Ss share their answers with the class.

Answers

1a 2c 3b 4a

E Introduce the task Read the instructions aloud.

Do the task Play the video. Ss do the task.

Review answers Ss share their answers with the class.

Answers

1 likes 2 likes 3 doesn't like 4 doesn't like

F **Introduce the task** Read the instructions aloud. When playing the video, pause occasionally to allow Ss time to write their answers.

Do the task Play the video. Ss complete the task individually.

Review answers Ss read their answers aloud to the class. Play the video again if necessary to clarify any misunderstandings.

Answers

- 1 Rick had classes three nights this week.
- 2 Rick has two projects.
- 3 Eduardo and Noemi have new soccer gear.
- 4 Eduardo eats spicy/barbecue sauce with his chicken.
- 5 Christina's favorite food is fish tacos.
- 6 Rick and Noemi don't like spicy food.

AFTER YOU WATCH p. 28

A **Introduce the task** Direct Ss to the picture and dialogue in the talk bubbles. If necessary, play the video starting at 3:42.

Do the task Ss discuss the questions in pairs and take notes

Review answers Ss discuss their answers with the class. Play this section of the video again to check answers.

Answers

- 1 Eduardo's sister, Eva, is calling him.
- 2 He doesn't know maybe something is happening with Eva or the family.
- 3 "Is everything OK?"
- 4 His life is about to change.
- 5 Answers will vary.
- B **Introduce the task** Read the instructions aloud. Review the vocabulary with the class and clarify pronunciation and understanding. Elicit the difference between quantifiers for countable and uncountable nouns.

Do the task Ss complete the task. Circulate and check for correct usage and sentence structure.

Review answers Ss will use their sentences in the next exercise.

C PAIR WORK Introduce the task Read the instructions aloud. Ask a volunteer to read the model conversation with you. Guide pairs to "argue" to reach an agreement so they can order the same thing. Encourage them to use the sentences they wrote in exercise B.

Do the task Ss discuss what they want to eat and agree on what they will both order.

Review answers Pairs share their decisions with the class and explain why.

87

TRIPS

Story summary

Eva, Eduardo's sister, is standing on a street in the city. She has all her luggage, and she is looking for Eduardo's apartment. She's looking at a notebook with the address scrawled on a page inside. The address is 247 7th Street, #3B, but her writing is bad, and she mistakes the 7 for a 2 (Second Street). Her phone doesn't work in New York yet – it's still with a Brazilian carrier. A woman notices her and, realizing she's in distress, comes over to help her. They call Eduardo on the woman's phone to get the exact address. Eduardo clears up the mistake. Eva and the woman part so Eva can make her way to Eduardo's apartment.

Language summary

Grammar	Vocabulary	Functional language
if and when	Traveling	Give advice and make suggestions
Giving reasons using to and for	Transportation	Respond to advice and suggestions

BEFORE YOU WATCH p. 29

A PREDICT Introduce the task Read the instructions aloud. Remind Ss that, in answering the questions, they are making predictions that they will check later when they watch the video.

Do the task Ss discuss the picture in pairs and make notes.

Review answers Ss share their predictions with the class. They will check their predictions in exercise A of *While you watch*.

B Introduce the task Read the instructions aloud.

Do the task Ss unscramble the words.

Review answers Ss share their answers with the class. Check that they know their meaning. Elicit more travel vocabulary from Ss and add it to the board. This leads to exercise C.

Answers

1 airplane 2 address 3 bus station 4 airport 5 taxi 6 apartment 7 blocks 8 maps 9 suitcase 10 telephone number

C **Introduce the task** Read the instructions aloud. Write the categories on the board and elicit an example.

Do the task Ss do the task individually.

Review answers Ss share their answers with the class. Write the words in the categories on the board.

Answers

Places: bus station, airport, apartment, blocks Transportation: airplane, taxi Things: address, maps, suitcase, telephone number D PAIR WORK Introduce the task Read the instructions and check for understanding.

Do the task Ss discuss with their partners.

Review answers Ss share their experiences with the class. See what Ss had in common.

WHILE YOU WATCH pp. 30-31

A **Introduce the task** Read the instructions aloud. Remind Ss of their predictions from *Before you watch*.

Do the task Play the video. Ss check their predictions.

Review answers Ss share their answers with the class.

Answers

Eva, Eduardo's sister; the East Village; maybe a long time

B **Introduce the task** Ss watch for gist and answer questions. Before playing the video, read the questions to confirm understanding.

Do the task Play the video. Ss answer the questions, making notes.

Review answers Ss share their answers with the class.

Answers

She can't find the address that she has written down. She can't read her own handwriting. A woman helps her.

C Introduce the task Read the instructions aloud.

Do the task Play the video. Ss complete the task.

Review answers Ss share their answers, reading the correct sentences aloud.

Answers

- 1 /
- 2 Eva just arrived from Brazil.
- 3 The woman lets Eva use her phone.
- 4 /
- 5 Eva is on the wrong street.
- 6 Eduardo is at the **apartment**.
- 7 🗸
- 8 🗸
- D Introduce the task Read the instructions aloud.

Do the task Play the video. So complete the task and compare their answers in pairs.

Review answers Ss share their answers with the class. Play the video again as needed.

Answers

1 W 2 W 3 EV 4 E 5 EV

E **Introduce the task** Read the instructions, then play the video from 1:04 to 1:53.

Do the task Play the video. Ss complete the task and compare their answers in pairs.

Review answers Ss share their answers with the class. Play the video again as needed.

Answers

- 1 If you show me 2 maybe I can 3 If it's a two
- 4 to find the address 5 doesn't work 6 the address
- 7 a good plan 8 If I can find
- F **Introduce the task** Ss identify the *if* clauses and match them with the result clause. If necessary, play the video from 1:04 to 1:53 again and ask Ss to identify each *if* clause and its result clause. Notice that one result clause is blank for Ss to fill in. Read the instruction and ask Ss to create a result clause for the missing one.

Do the task Play the video. Ss complete the task and compare their answers in pairs.

Review answers Ss share their answers with the class. Play the video again as needed.

Answers

1 Answers will vary. 2 a 3 c

G **Introduce the task** Read the instructions aloud. Guide Ss to read the expressions. Clarify pronunciation and meaning.

Do the task Play the video starting at 3:48. Ss listen and complete the task.

Review answers Ss check their answers with the class.

Answers

Checked:

Turn left at the corner.

Walk up five blocks.

It's about ten minutes.

Seventh Street is only five blocks away.

H **Introduce the task** Read the instructions aloud. Direct Ss to the four answers they checked in exercise G.

Do the task Play the video. Ss do the task with their partners.

Review answers Ss check the order with the class.

Answers

- 1 Seventh Street is only five blocks away.
- 2 Turn left at the corner.
- 3 Walk up five blocks.
- 4 It's about ten minutes.

AFTER YOU WATCH p. 32

A PAIR WORK Introduce the task Read the instructions aloud. Encourage Ss to be creative with the conversation.

Do the task Ss do the task with their partners. They may extend beyond what's provided in the worksheet.

Review answers Ss share their conversations with the class, then role play the conversations with their partners. Encourage expressive interpretations.

B **Introduce the task** Read the instructions aloud. Allow time for students to make notes.

Do the task Ss answer the questions in pairs and discuss their experiences as visitors.

Review answers Ss share their experiences with the class.

C PAIR WORK Introduce the task Read the instructions aloud. Stress the conditional form: If you are lost, you should ...

Do the task Ss write ideas with their partners, then change partners and compare ideas.

Review answers Ss share their ideas with the class. Write them on the board. Monitor their usage of the conditional form.

LOOKING GOOD

Story summary

Eduardo is out of sorts when Noemi arrives. Eva has her clothes and accessories everywhere in his living room. He introduces Noemi to Eva. Eva complains she can't fit her suitcases in her room, and Eduardo tells Eva that she has to follow his house rules. Eva agrees to his first rule, which is that all of her things must stay in her bedroom.

Language summary

Grammar	Vocabulary	Functional language
Comparative adjectives	Accessories	Ask for an opinion
Superlative adjectives	Appearance	Give a positive opinion
		Give a negative or neutral opinion

BEFORE YOU WATCH p. 33

A **PREDICT Introduce the task** Ss look at the pictures. Read the questions aloud.

Do the task Ss discuss their ideas in pairs.

Review answers Ss share their ideas with the class.

B Introduce the task Read the instructions with the class. Do the example together.

Do the task Ss do the task and compare their answers in pairs.

Review answers Ss share their answers with the class. Clarify any questions about pronunciation and comprehension.

Answers

1 e, V 2 c, N 3 a, N 4 f, A 5 b, N 6 d, N

C Introduce the task Ss look at the photo. Then read the instructions with the class.

Do the task Ss do the task in pairs.

Review answers Ss share their answers with the class. Clarify any questions. As a follow-up, point to objects in the classroom and elicit sentences with more or less.

Answers

- 1 bigger 2 smallest 3 more 4 smaller
- 5 biggest 6 less

WHILE YOU WATCH pp. 34-35

A Introduce the task Read the instructions aloud. Ask volunteers to read the words. Check for pronunciation and comprehension.

Do the task Ss watch the video and check the vocabulary words they hear.

Review answers Ss compare their answers in pairs and then with the class.

Answers

Checked: a dress, a hat, a necklace, a scarf, sunglasses

B Introduce the task Read the instructions aloud.

Do the task Play the video. Ss complete the task.

Review answers Ss share answers, reading the corrected sentences aloud.

Answers

- 1 Eva is Eduardo's sister.
- 2 🗸
- 3 🗸
- 4 Her bedroom is too small.
- 5 His sister's things are all over Eduardo's <u>living room</u>/ apartment.
- 6 Eva gives Eduardo a present.

C **Introduce the task** Read the instructions aloud. You may need to play the video more than once for Ss to identify both the speakers and the nouns.

Do the task Play the video. Ss complete the task and discuss the opinions with their partner.

Review answers Ss share answers with the class.

Answers

- 1 N, feather boa 2 N, Eduardo's nickname
- 3 EV, dress and hat 4 EV, dress 5 E, sunglasses
- 6 N, sunglasses
- D Introduce the task Read the instructions aloud.

Do the task Play the video. Ss complete the task and compare their answers in pairs.

Review answers Ss read their sentences aloud and correct them as a class.

Answers

- 1 guest 2 smaller 3 hat 4 right 5 more
- 6 hardest
- E PAIR WORK Introduce the task Read the instructions aloud.

Do the task Play the video. Ss discuss the questions in pairs.

Review answers Ss share their answers with the class.

Answers

- 1 follow his house rules
- 2 Eva's things stay in her bedroom.
- 3 There is just one rule.
- 4 to say thank you
- F GROUP WORK Introduce the task Read through the questions aloud.

Do the task Play the video. Ss discuss the questions with their groups.

Review answers Ss report some of their groups' experiences to the class.

AFTER YOU WATCH p. 36

A **Introduce the task** Read the instructions aloud and do the first item as a class.

Do the task Ss do the task and compare their answers in pairs.

Review answers Ss discuss their answers with the class.

Answers

1 EV 2 N 3 E 4 N 5 EV 6 E

B **GROUP WORK Introduce the task** Read the questions aloud. Review the words *formal* and *casual*.

Do the task Ss answer the questions in groups.

Review answers Ss discuss their answers with the class. Answers will vary.

C **Introduce the task** Read the questions aloud. Direct Ss to look at the picture.

Do the task Ss discuss the questions in pairs.

Review answers Ss share their answers with the class.

Answers

Eva: boa, hat, shirt, jeans Eduardo: sweatshirt, T-shirt, shorts Noemi: sweatshirt, pants Answers to other questions will vary.

D GROUP WORK Introduce the task Read the instructions aloud. Refer Ss to Eva and what she might wear to an audition (e.g., her feather boa) as an example. Encourage Ss to name accessories.

Do the task Ss share their opinions with their groups and write lists of clothing and accessories.

Review answers Ss share their answers with the class, compiling their lists on the board.

Possible answers

Relaxing at home: sweatpants, jeans, sweater, shorts, slippers, pajamas

A guest at a wedding: gown, tuxedo, tie, jewelry, dress shoes, handbag

At a business meeting: suit, jacket, skirt, dress shoes, belt, watch, glasses

At a fitness club: shorts, T-shirt, sneakers, socks, sweathand

Vacationing at the beach: shorts, sunglasses, bathing suit, sandals

91

10

RISKY BUSINESS

Story summary

Noemi is working hard when Rick enters the office with two cups of coffee. When Noemi reaches for the coffee, she hurts her back. She is in pain and can't sit down. Rick calls 911 (the emergency number) and explains the situation to the 911 operator. As they wait for the paramedics to arrive, Noemi tells Rick how she injured her back in college.

Language summary

Grammar	Vocabulary	Functional language
have to	Jobs	Offer help
Making predictions	Health problems	Ask for information about the problem
		Ask someone for help

BEFORE YOU WATCH p. 37

A PAIR WORK Introduce the task Direct Ss to the picture and read the instructions aloud.

Do the task Ss answer the questions with a partner.

Review answers Ss share their answers to the questions with the class.

B **Introduce the task** Read the vocabulary words as a class and clarify pronunciation and comprehension. Read the instructions aloud.

Do the task Ss complete the sentences, then check their answers in pairs.

Review answers Ss check their answers with the class.

Answers

- 1 emergency 2 immediately 3 paramedics 4 stressed 5 stiff 6 strange
- C PAIR WORK Introduce the task Read the instructions and the verbs in the box. Give an example if needed.

Do the task Ss write sentences in pairs using the verbs in the box.

Review answers Ss write their sentences on the board or read them aloud to check their work with the class.

Possible answers

- 1 They have to wash their hands.
- 2 They have to be careful.
- 3 They have to wear special clothes.
- 4 They have to put on gloves.
- 5 They have to stay home.

WHILE YOU WATCH pp. 38-39

A **Introduce the task** Read the instructions aloud. Give an example if needed.

Do the task Play the video. Ss do the task and compare their answers with a partner.

Review answers Ss check their answers as a class.

Answer

1e 2d 3a 4f 5b 6c

B PAIR WORK Introduce the task Read the instructions aloud. Ss read the words in the box. Check for pronunciation and comprehension.

Do the task Play the video. Ss do the task and compare their answers in pairs.

Review answers Play the video again for Ss to check answers as a class.

Answers

1 bad 2 different 3 stiff 4 stressed 5 worse 6 bad 7 hard 8 better

C Introduce the task Read the instructions aloud. Read the sentences with the class to confirm understanding.

Do the task Play the video. Ss order the sentences from 1 to 6.

Review answers Ss read their answers aloud.

Answers

- 2 Noemi's pain is killing her.
- 6 The paramedics arrive at the office.
- 5 Noemi tells Rick how she got injured in college.
- 1 Noemi reaches for her coffee.
- 3 Rick calls 911 and tells them his friend needs help.
- 4 Rick tells Noemi not to move.
- D **Introduce the task** Read the instructions aloud. Do the first sentence as an example.

Do the task Play the video. Ss correct the mistakes.

Review answers Ss read their corrected sentences aloud and check answers as a class.

Answers

Noemi hurt her neck <u>back</u> when she reached for her coffee.

I told Noemi to move stay in one place while she waited for help.

Noemi broke twisted her ankle when she played soccer in college.

She got up fell down in a strange way.

She is still having problems with her ankle back.
Noemi's back gets better worse when she is stressed.

E PAIR WORK Introduce the task Read the instructions aloud and ask Ss to think about what the word *afraid* means in this case.

Do the task Play the video. Ss circle the best answer.

Review answers Ss share their answers with the class.

Answer

c

F **Introduce the task** Read the instructions aloud. Ask Ss what type of questions a 911 operator asks?

Do the task Play the video from 1:38 to 2:18. Ss do the task.

Review answers Ss check their answers as a class.

Answers

- 1 What is your emergency 2 What is your full name
- 3 Can you tell me the problem
- 4 Is she in a safe place 5 Is that right
- 6 how soon will they be here

AFTER YOU WATCH p. 40

A PAIR WORK Introduce the task Read the instructions. Elicit examples of sentences with may/might or probably won't

Do the task Ss do the task in pairs.

Review answers Ss write their sentences on the board, sharing their ideas and correcting usage.

Possible answers

- 1 She may/might not be able to go back to work / go on her vacation. She probably won't be able to go back to work / go on her vacation.
- 2 She may/might cancel her vacation / go on her vacation later. She probably won't cancel her vacation.
- 3 She may/might ask Rick if she can work at home / cancel her vacation. She probably won't listen to the doctor.
- 4 She may/might get the work done / be in a lot of pain. She probably won't go on vacation / get her work done.
- B PAIR WORK Introduce the task Read the instructions aloud. Complete the first sentence as example.

Do the task Ss do the task in pairs.

Review answers Ask Ss to role-play the conversation and switch roles. Volunteers can perform the role play for the class.

Answers

- 1 What's wrong 2 I have a lot of pain
- 3 Where exactly is your pain
- 4 What do you want me to do 5 Can you 6 I need
- C GROUP WORK Introduce the task Read the questions aloud. Explain the difference between *stressed* and *stressful*. Give examples if needed.

Do the task Ss work in small groups to discuss the questions.

Review answers Groups report their discussions to the class.

ME, ONLINE

Story summary

Christina and Eduardo meet outside at a café. After Eduardo sits down, he asks her if she can help his sister because he knows Christina is very good at technology and social media. Christina asks Eduardo a lot of questions about Eva. She then thinks Eva should do a vlog. Eduardo thinks this is a good idea. He then sighs when he asks Christina how Eva is going to film her vlog because her phone doesn't work in New York. Christina doesn't think this is a problem at all and tells him that her work will fix Eva's phone and check her camera. Eduardo is relieved to hear this and thanks Christina. Christina tells him is it no problem because she loves this stuff.

Language summary

Grammar	Vocabulary	Functional language
Present perfect for experience	Verb-noun internet phrases	Make requests
Present perfect and simple past	Social media verbs	Respond to requests
		Ask for permission
		Refusing

BEFORE YOU WATCH p. 41

A **Introduce the task** Direct Ss to the picture. Read the directions.

Do the task Ss work with a partner to answer the questions based on what they see in the picture.

Review answers Pairs report their ideas to the class.

Possible answers

- 1 Outside a café / At a café
- 2 Eduardo, facial expressions
- 3 Christina, facial expressions
- B Introduce the task Read the instructions aloud. Remind Ss to use the context of the sentences to help them choose the best definition for the words in bold.

Do the task Ss do the task and then compare their answers in pairs.

Review answers Ss discuss their answers with the class.

Answers

2 b 3 a 4 b

C GROUP WORK Introduce the task Read the questions aloud and elicit example answers.

Do the task Ss do the task in groups, making lists of the adjectives they identify.

Review answers Ss share their answers with the class, compiling their lists on the board.

Possible answers

smart, young, confident, knowledgeable, cool

WHILE YOU WATCH pp. 42-43

A Introduce the task Direct Ss' attention to the picture and encourage them to guess the answers before playing the video.

Do the task Play the video. Ss do the task and see if their guesses were correct.

Review answers Ss share their answers with the class.

Answers

3 b 4 b 5 a 6 b

B Introduce the task Read the instructions aloud. Do the first sentence as an example if necessary.

Do the task Play the video. Ss do the task, then compare answers in pairs.

Review answers Ss share their answers with the class.

Answers

2 f 3 b 1 e 5 a C PAIR WORK Introduce the task Ss read the words in the box and then complete the sentences.

Do the task Play the video. Ss do the task and then compare answers in pairs.

Review answers Ss share their answers with the class.

Answers

1 write 2 read 3 make 4 watch

D Introduce the task Read the instructions aloud.

Do the task Play the video and instruct Ss to decide if each quote is from Christina or Eduardo. Then they check off the sayings that are making or responding to a request.

Review answers Ss share their answers with the class.

Answers

1 C 2 E 3 E 4 E 5 E 6 C 7 E 8 C Making a request: 1, 2 Responding to a request: 4, 6, 7, 8

E **Introduce the task** Read the instructions aloud. Then ask Ss to read the sentences. Check for comprehension.

Do the task Play the video. Ss do the task.

Review answers Ss share their answers with the class.

Answers

In Brazil: She's had some experience working. / She's never looked for a job before. / She's had a job. In New York: She's always online. / Her phone doesn't work. / She needs a job.

F PAIR WORK Introduce the task Read the instructions aloud.

Do the task Play the video. Ss do the task with their partners.

Review answers Ss discuss their answers with the class.

Answer

EVOLVE 2 Episode 11

a

AFTER YOU WATCH p. 44

A Introduce the task Read the instructions aloud.

Do the task Ss complete the task.

Review answers Ss share answers, reading the corrected sentences aloud.

Answers

- 1 ./
- 2 Christina and Eva haven't met.
- 3 Eduardo doesn't know how to help **Eva**.
- 4 Eva worked for her parents in Brazil.
- 5 Eduardo doesn't know about Eva's videos.
- 6.
- 7 **Christina** has an idea for a vlog.
- 8 🗸
- B **GROUP WORK Introduce the task** Ss read the questions aloud. Check for comprehension.

Do the task Ss complete the task in groups

Review answers Ss share their answers with the class.

C Introduce the task Read the instructions aloud.

Do the task Ss write their questions in pairs.

Review answers Ss use their questions in exercise D.

Possible answers:

What kinds of jobs have you had in social media? How did you learn to use social media? Where did you go to school? Have you always been interested in social media / technology? What do you like about dancing? Have you ever been in a dance show? Where have you danced before?

D PAIR WORK Introduce the task Ask Ss to have their questions from exercise C ready. Explain the instructions. Ask a volunteer to read the model conversation with you.

Do the task Ss take the roles of Christina and Eva, then ask and answer questions.

Review answers Volunteers role play for the class.

OUTDOORS

Story summary

There is dangerous weather on the way to New York. Christina, Noemi, and Rick meet at Eduardo's apartment. Rick tells everyone he has some news - he is changing careers and wants to become an architect. Rick tells Noemi that he would like her to think about taking his job as boss. Christina has to leave to pick up Marina before the storm hits, so everyone decides to meet Eva at the café.

Language summary

Grammar	Vocabulary	Functional language
be like	Weather	Ask for directions
Relative pronouns: who, which, that	Landscapes and cityscapes	Give directions

BEFORE YOU WATCH p. 45

A PAIR WORK Introduce the task Read the instructions aloud.

Do the task Ss answer the questions with their partners.

Review answers Ss share their answers with the class.

Possible answers

- 1 for the people of New York City / for dangerous weather
- 2 stormy, windy, rainy
- 3 traffic, traffic lights, buildings, signs, street lights
- 4 rainstorms, snowstorms, blizzards, floods, droughts
- B PAIR WORK Introduce the task Read the instructions aloud. Review who, which, and that if necessary.

Do the task Ss do the task, then check their answers in pairs. Then they discuss each statement and decide if they agree or disagree with it.

Review answers Ss share their answers with the class.

- 1 who/that 2 who/that 3 who/that
- 4 which/that
- C Introduce the task Read the instructions aloud.

Do the task Ss do the task, writing sentences with their own ideas.

Review answers Ss share their answers with the class. Volunteers can write their sentences on the board.

Possible answers

- 1 be careful / pay attention to a weather alert
- 2 not panic / not go outside
- 3 wear the right clothes / drive carefully
- 4 drive carefully or safely / be patient

WHILE YOU WATCH pp. 46-47

A Introduce the task Read the instructions aloud before you play the video.

Do the task Ss watch the video and do the task. You may need to pause it often or play it more than once. Ss compare their answers in pairs.

Review answers Ss share their answers with the class.

Answers

- 1 wet 2 worse 3 good 4 change 5 worried 6 reads 7 heavy, closed 8 at the café
- B Introduce the task Read the instructions before playing the video again.

Do the task Ss watch the video and do the task. Then they compare their answers in pairs.

Review answers Ss share their answers with the class.

Answers

1 best 2 help 3 stressful 4 think 5 vacation 6 walks 7 boss 8 come

C Introduce the task Read the instructions aloud.

Do the task Play the video. Ss do the task and then check their answers in pairs.

Review answers Ss share their answers with the class.

Answers

1f 2b 3d 4g 5h 6e 7c 8a

D Introduce the task Read the instructions aloud.

Do the task Play the video. Ss do the task, then check their answers in pairs.

Review answers Ss share their answers with the class. Play the video to confirm answers if necessary.

Answers

1 like 2 office 3 careers 4 think 5 set 6 pick 7 check 8 storm

E **Introduce the task** Read the instructions aloud. Challenge Ss to find the places in the video where Noemi makes these expressions.

Do the task Play the video. Ss do the task, discussing the answers with their partners.

Review answers Ss share their answers with the class and give explanations to support why Noemi might be feeling the way she feels.

Answers

1 C 2 D 3 A 4 B

AFTER YOU WATCH p. 48

A **Introduce the task** Read the instructions aloud. Ss read the phrases before they complete the conversation.

Do the task Ss do the task individually, then check answers with their partners.

Review answers Ss check their answers with the class, then role play the conversation.

Answers

- 1 Are we going in the right 2 to turn back toward
- 3 is next to 4 The subway station 5 Yes, turn left
- 6 Then drive 7 see the station on the left
- 8 Which way do I go 9 Go straight
- B GROUP WORK Introduce the task Ss discuss in groups questions relating to life and weather. Explain to Ss that scientists give hurricanes names, like "Eva", to distinguish and study different storms.

Do the task Ss do the task with their groups, discussing the questions and explaining their answers.

Review answers Ss report summaries of their discussions to the class.

Possible answers

Eduardo says his life is like Hurricane Eva because his sister Eva is messy and somewhat disrupted his life. Ss' other answers will vary.

C PAIR WORK Introduce the task Read the instructions and elicit some reasons why one might be afraid to be a boss. Ask Ss to write two reasons and then discuss the question.

Do the task Ss do the task with their partners, then discuss the question.

Review answers Ss read some of their sentences and share their ideas with the class.

Possible answers

It would be too much responsibility or too stressful. I don't want to boss people around.

24 HOURS IN TOKYO

Documentary summary

This documentary explores 24 hours in Tokyo, Japan. It begins at dawn at the Tsukiji fish market, then shows people in Tokyo doing various activities throughout the day: waking up for breakfast, commuting to work, eating lunch, enjoying a traditional tea ceremony, shopping in the Harajuku district, having a business dinner, enjoying karaoke, and watching live music. The documentary ends where it began, at the Tsukiji fish market.

Language summary

Grammar	Vocabulary	Functional language
Simple present for habits and routines (affirmative, negative, questions)	Expressions with <i>do, have,</i> and <i>make</i> Work and study items	Explain, check, and solve a technology problem
this / that one these / those ones		

BEFORE YOU WATCH p. 49

A **Introduce the task** Read the instructions aloud. This exercise pre-teaches vocabulary from the video.

Do the task Ss complete the exercise.

Review the task Ss read their answers aloud.

Answers								
1 d	2 e	3 g	4 c	5 b	6 a	7 f		

B **Review the language** Read the instructions aloud. Review forms of the simple present for habits and routines on the board.

Do the task Ss complete the exercise individually or in pairs.

Review the task Ss share their answers aloud. You can put their answers on the board in columns, organized according to the time of day.

C **Introduce the task** Read the instructions aloud. This topic previews the fish market that begins the unit documentary.

Do the task / **Review the task** Ss do the task in pairs or as a class.

D PREDICT Introduce the task Read the instructions aloud. Ask students to name things they recognize in the picture.

Do the task Ss guess what the picture shows and what the video is about.

Review the task You may want to have Ss share their predictions or keep them until the next exercise.

Answer

Correct prediction: a

WHILE YOU WATCH pp. 50-51

A **Introduce the task** Read the instructions aloud. Ss watch the video and see if their predictions were correct.

Do the task / **Review the task** Ss do the task as a class.

Answei

The place is Tsukiji fish market in Tokyo, Japan. The people are buying and selling fish.

B **Introduce the task** Read the instructions aloud. Check that Ss understand the vocabulary, e.g., *crossing*, *busy*, and *traditional*.

Do the task Play the video. Ss do the task individually.

Review the task Call out the phrases in the left column and ask volunteers to say the matching phrases from the right column.

Answers

traditional = tea ceremony the biggest in the world = Tsukiji fish market starts after 5 a.m. = the Tokyo subway one of the busiest crossings in the world = Shibuya sell for hundreds of dollars = large tuna famous for shopping = Harajuku District non-traditional = cat café C **Introduce the task** Read the instructions aloud. Check that Ss understand the vocabulary, e.g., *commute* (*commuters*) and *dome*.

Do the task Play the video. Ss do the task individually.

Review the task Say the numbers (1–9) in order and ask Ss to read the answers aloud in order.

Answers

- 2 The morning commute begins.
- 6 Meetings happen over dinner.
- 5 Fans go to the Tokyo Dome.
- 7 People head home through Shibuya.
- 8 People take a taxi home.
- 1 The fish market opens.
- 9 The fish market open up again.
- 4 People go shopping.
- 3 People eat from a bento box.
- D **Introduce the task** Read the instructions aloud. Check that Ss understand vocabulary, e.g., *fashionable*, *district*.

Do the task Play the video. Ss do the task individually.

Review the task Ss read their answers aloud.

Answers

- 1 Tsukiji fish market, restaurant workers
- 2 Harajuku District, fashionable young people
- 3 Tokyo Dome, baseball fans
- 4 Shibuya crossing, commuters
- E Introduce the task Read the instructions aloud.

Do the task Play this section of the video. Ss do the task individually.

Review the task Read the paragraph aloud. Pause at the gaps and call on volunteer Ss to read their answers aloud.

Answers

- 1 dinner 2 crowd 3 head 4 busiest 5 trains
- F **Introduce the task** Read the instructions aloud. Point out that the answers to the questions can be found in the video.

Do the task Play the video. Encourage Ss to write the answers individually and ask and answer the questions in pairs.

Review the task Ss pairs take turns asking and answering the questions aloud for the class.

Answers

- 1 It is called the Land of the Rising Sun.
- 2 They buy fish by five in the morning.
- 3 The subway starts at 5 a.m.
- 4 You can have coffee with cats at a cat café.
- 5 The Harajuku district is famous for shopping.
- 6 The trains stop at 1a.m.

AFTER YOU WATCH p. 52

A PAIR WORK Introduce the task Read the instructions aloud. Explain to Ss that the activities they write in the planner should be close to the times of day that they are mentioned in the video but don't have to be exact. Give Ss the option of writing more than six activities.

Do the task Ss write in their planners individually and compare their planners in pairs. Encourage them to ask each other questions about their activities.

Review the task Ss share their daily planners with the class.

B PAIR WORK Introduce the task Read the instructions aloud. Explain to Ss that the places in their cities only need to be *similar* to the places in Tokyo, not an exact match.

Do the task Ss write their lists individually. Then they compare answers with a partner.

Review the task Ss read their answers aloud. Encourage them to share one interesting thing about each place.

C Introduce the task Read the instructions aloud.

Do the task Ss do the task individually or in pairs.

Review the task Ss read their comparisons aloud

A YEAR OF FESTIVALS

Documentary summary

This video explores global festivals and celebrations. It shows Chinese New Year in Hong Kong; a classical music festival in Switzerland; Winter Solstice in South America; a balloon festival in Albuquerque, New Mexico; and New Year's celebrations all over the world.

Language summary

Grammar	Vocabulary	Functional language
Present continuous for future plans	Pop culture	Make and accept invitations
(affirmative, negative, questions)	Gift items	Plan where and when to meet
Object pronouns		

BEFORE YOU WATCH p. 53

A **Introduce the task** Read the instructions aloud. This exercise pre-teaches vocabulary from the video.

Do the task Ss complete the exercise individually.

Review answers Ss read their answers aloud.

Answers

- 1 hot air balloon 2 winter solstice 3 fireworks 4 costume
- B PAIR WORK Introduce the task Read the instructions aloud. Inform Ss that they can talk about a celebration that is commonly known or one that is unique in their home country.

Do the task Ss make notes about their celebrations and then share with their partners.

Review answers Ss present their celebrations to the class.

C PREDICT Introduce the task Read the instructions aloud.

Do the task Ss guess what the picture shows and predict what the video is about.

Review answers You may want to have Ss share their predictions or keep them until the next exercise.

Answer

Correct prediction: c

WHILE YOU WATCH pp. 54-55

A **Introduce the task** Read the instructions aloud. Ss watch the video and see if their predictions were correct.

Do the task / **Review answers** Ss do the task as a class.

Answer

The picture shows hot air balloons at the Balloon Fiesta in Albuquerque, New Mexico.

B **Introduce the task** Read the instructions aloud. You may want to explain that some items have more than one answer

Do the task Play the video. Ss do the task individually.

Review answers Ss read their answers aloud.

Answers

1 d 2 b, c, d, e 3 f 4 d 5 a 6 f 7 d, e 8 a

C **Introduce the task** Read the instructions aloud. Give Ss the option of rewriting the whole sentence with the correction or crossing out the error in the sentence and correcting it.

Do the task Play the video. Ss do the task individually.

Review answers Ss read their answers aloud.

Answers

- 1 People in **Hong Kong** give money, flowers, and fruit.
- 2 People come to <u>Switzerland</u> from all over the world to make music.
- 3 The winter solstice takes place on the day with the <u>fewest</u> sunlight hours.
- 4 At the winter solstice, there's music and dancing.
- 5 In <u>South</u> American countries, the month of June is in winter.
- 6 New Year's is celebrated on the last day of **December**.
- D **Introduce the task** Read the instructions aloud. Replay the video and encourage students to listen for dates.

Do the task Ss do the task individually.

Review answers Ss read their answers aloud.

Answers

- 2 winter solstice (South America)
- 1 Chinese New Year
- 4 New Year's (global)
- 3 Balloon Fiesta
- E **Introduce the task** Read the instructions aloud. Check that Ss understand the meaning of *rides*: vehicles that people can move in for fun, usually at an amusement park.

Do the task Play this section of the video. Ss do the task individually.

Review answers Ss read their answers aloud.

Answers

- 1 world 2 hot air 3 races 4 hungry
- 5 delicious 6 festival 7 Australia 8 Canada
- 9 Mexico
- F Introduce the task Read the instructions aloud.

Do the task Play the video. Ss do the task individually.

Review answers Ss read their answers aloud.

Answers

- 1 money, fruit, and flowers
- 2 piano, trumpet, and violin
- 3 South America, the United States
- 4 600 balloons
- 5 Chinese New Year and the winter solstice
- 6 melted cheese

G **Introduce the task** Read the instructions aloud. Make sure Ss understand *centuries* means "hundreds of years."

Do the task Ss do the task

Review answers Ss read their answers aloud.

Answers							
Chinese New	Interlaken Music	Winter Solstice					
Year	Festival						
✓ People	popular fall	✓ happens on					
buy lots of	festival	the day with					
flowers.		the fewest					
		sunlight					
		hours					
There's	Musicians	happens on					
a huge	from all over	the day with					
fireworks	the world	the most					
show.	play folk	sunlight					
	music.	hours					
takes place	✓ takes place	✓ The					
December	in the	celebration					
31	mountains of	is hundreds					
	Switzerland	of years old.					

AFTER YOU WATCH p. 56

A **Introduce the task** Read the instructions aloud.

Do the task Ss do the task in pairs, groups, or as a class.

Review answers Ss read their answers aloud.

B PAIR WORK Introduce the task Read the instructions aloud. Remind Ss to use the celebrations in the video for reference, but encourage them to be creative with their own ideas.

Do the task Ss do the task in pairs.

Review answers This task continues in exercise C.

C PAIR WORK Introduce the task Read the instructions aloud.

Do the task Ss do the task in pairs, then as a whole class.

Review answers Ss share their advertisements with the class. Allow time for feedback. Then take a class vote.

ocumentary 🍳 Teaching notes

THE END OF THE MALL?

Documentary summary

This video asks if people will still shop at malls in 2025. It explains that big department stores are closing, and more people are shopping online. Today's young people spend more money on experiences and less money on clothes and electronics. For malls to survive, they need to offer new things. The video ends by asking these questions: What is the mall of the future going to look like? Is it going to be a place to buy things or to buy experiences?

Language summary

Grammar	Vocabulary	Functional language
be going to	Money	Explain your language problem
Determiners	Shopping	Explain the function of the thing
		you want

BEFORE YOU WATCH p. 57

A **Introduce the task** Read the instructions aloud. Point out the exercise has two parts.

Do the task Ss do the task.

Review answers Ss read the answers aloud. Then display or project the five photos. Ss call out the numbers as you point to each one.

Answers

1 online shop 2 experience 3 department store 4 drone 5 mall Order of pictures: 5, 3, 1, 4, 2

B **Introduce the task** Read the instructions aloud. Check that Ss understand *manicure*.

Do the task Ss do the task individually.

Review answers Ss read their answers aloud.

Answers

Go shopping at the grocery store.
Get a manicure at the nail salon.
Do exercise at the gym.
Buy electronics at the department store.

C **Introduce the task** Read the instructions aloud. Tell Ss they should write items only for places they actually shop, and they only need to write a few examples for each.

Do the task Ss do the task individually, then compare their lists in pairs.

Review answers Ss say aloud where they shop and what they buy there.

D PREDICT Introduce the task Read the instructions aloud. Check that Ss understand *gadgets*.

Do the task Ss guess what the picture shows and what the video is about.

Review answers You may want to have Ss share their predictions or keep them until the next exercise.

Answer

Correct prediction: b

WHILE YOU WATCH pp. 58-59

A **Introduce the task** Read the instructions aloud. Ss watch the video and see if they guessed correctly.

Do the task / **Review answers** Play the video. Ss look for the picture on p. 57 in the video and say what it is.

Answer

The picture shows a delivery drone. The video is about the future of shopping. It asks where people will do their shopping in the year 2025.

B Introduce the task Read the instructions aloud.

Do the task Play the video. Ss do the task individually.

Review answers Ss read their answers aloud.

Answers

1 deals 2 survive 3 compete 4 hobbies

C Introduce the task Read the instructions aloud.

Do the task Play the video. Ss do the task individually.

Review answers Ss read their answers aloud.

Answers

Online shops ... let people find good deals, mail things for free, hurt sales at department stores
Shopping malls ... are closing stores, need to offer new things to survive, offer things to touch and feel in real life, must compete with the internet

D **Introduce the task** Read the instructions aloud. Give Ss the option of rewriting the whole sentence with the correction or crossing out the error in the sentence and correcting it.

Do the task Play the video. Ss do the task individually.

Review answers Ss read their answers aloud.

Answers

- 1 Many department stores in malls are **closing** stores.
- 2 Young people like to spend money on experiences.
- 3 People today spend <u>more</u> money on sports and travel.
- 4 A lot of people say online sales are <u>hurting</u> sales at the mall.
- 5 For <u>malls</u> to survive, they are going to have to offer new things.
- E **Introduce the task** Read the instructions aloud. If helpful for the sake of time, cue up the video at the 1:30 mark for Ss.

Do the task Play the video starting at 1:30. Ss do the task individually or in pairs.

Review answers Ss read their answers aloud.

Answers

Youth experiences: travel, sports, hobbies International malls: nice restaurants, grocery stores, spas and nail salons, gyms

F Introduce the task Read the instructions aloud.

Do the task Play the video. Ss do the task individually or in pairs.

Review answers Ss read their answers aloud. Check that Ss understand the phrase *real life*.

Answers

1 25 percent, 2022 2 killing, mall 3 mail, free

4 disappear completely 5 touch, real life

G PAIR WORK Introduce the task Read the instructions aloud. Review be going to.

Do the task Play the video. Ss do the task with partners, alternating between asking and answering.

Review answers Volunteer pairs share their dialogues aloud.

Answers

- 1 The big department stores are going to close.
- 2 People say online shopping is going to kill the mall.
- 3 People spend more money on food and transportation.
- 4 Malls are going to have to offer new things, like experiences.

AFTER YOU WATCH p. 60

A PAIR WORK Introduce the topic Read the instructions aloud.

Do the task Ss do the task in pairs. They should take notes while they answer the questions.

Review answers Pairs read their answers aloud.

B PAIR WORK Introduce the task Read the instructions aloud. Encourage Ss to use their imaginations and have fun.

Do the task Ss can take notes individually, then discuss the questions in pairs.

Review answers Ss present their malls of the future to the class with their partners.

C Introduce the topic Read the questions aloud.

Do the task Ss answer the questions in pairs or individually.

Review answers Ss read their answers aloud. Discuss their ideas as a class. Are the changes good or bad? Why?

Documentary Carlo Teaching notes

VACATION TIME

Documentary summary

People work and study hard, but when it's time for a vacation, they need to find a destination that is right for them. Ss listen to some vacation advice about three different places: Beijing in China, the Jersey Shore in the U.S., and Spain. All are popular vacation destinations with different things to offer. Ss learn that, with so many places to see and things to do, their next vacation might be hard to choose.

Language summary

Grammar	Vocabulary	Functional language
if and when	Traveling	Give advice and make suggestions
Giving reasons using to and for	Transportation	Respond to advice and suggestions

BEFORE YOU WATCH p. 61

A PAIR WORK Introduce the topic Read the instructions aloud. Ss look at the pictures and decide with a partner what makes these good vacation destinations and what people might do at each one.

Do the task Ss discuss their opinions with a partner.

Review the task Call on Ss to share their opinions with the class.

B **Introduce the task** Read the instructions aloud. Go over pronunciation of the words in bold, which students will hear in the video.

Do the task Ss read the sentences and then circle the correct meaning for each word in bold.

Review the task Check answers as a class.

Ans	wers					
1 a	2 b	3 a	4 b	5 b	6 a	

C PAIR WORK Introduce the task Read the instructions aloud.

Do the task With a partner, Ss agree or disagree with the statements about vacations.

Review answers Call on Ss to share their ideas with the class.

WHILE YOU WATCH pp. 62-63

A Introduce the task Read the instructions aloud.

Do the task Play the video. Ss do the task individually.

Review answers Ss compare their answers with a partner and then check answers as a class.

Ansv	wers					
1 b	2 e	3 a	4 f	5 d	6 c	

B **Introduce the task** Read the instructions aloud. For the false statements, give Ss the option of rewriting the whole sentence with the correction or crossing out the error in the sentence and correcting it.

Do the task Play the video. Ss do the task individually.

Review answers Ss read their answers aloud.

Answers

- 1 Cindy plans to do some <u>sightseeing</u> on the weekend.
- 2 🗸
- 3 The Jersey Shore is only a <u>two</u>-hour drive from where Josh and his family live.
- 4 Josh's family has a dog, so they can rent a <u>house</u> near the beach.
- 5 🗸
- 6 Some of the hikes are a little challenging.
- 7 Tina and Mark have a lot of **experience**.
- C Introduce the task Read the instructions aloud.

Do the task Play the video. Ss do the task individually.

Review answers Ss read the answers aloud.

Ansv	wers					
1 e	2 c	3 d	4 a	5 f	6 b	

104

D **Introduce the task** Read the instructions aloud. If necessary, explain to Ss that they have to categorize the activities (put them in the correct columns) *and* put them in the order they're mentioned in the video.

Do the task Play the video. Ss do the task individually.

Review answers Ask for three volunteers to read the answers for each place aloud.

Answers						
Beijing, China	Jersey Shore	Spain				
a	f	e				
h	С					
d	b					
g						

E **Introduce the task** Read the instructions aloud. If necessary, explain to Ss that the correct answer is not mentioned in the video, while the other two options *are* mentioned.

Do the task Play the video. Ss do the task individually.

Review answers Ss share their answers aloud.

Answer b

AFTER YOU WATCH p. 64

A **PAIR WORK Review the language** Read the instructions aloud. Review the grammar rules for *giving reasons using* to *and* for.

Do the task Ss do the task individually and then exchange lists with a partner. Encourage pairs to comment and ask questions about each other's lists.

Review answers Ask pairs to present their list of reasons together to the class.

Suggested Answers

People take a vacation ... to relax, to have fun, to have an adventure, to meet new people, to sightsee, for relaxation, for their health, for fun.

B PAIR WORK Introduce the task Read the instructions aloud.

Do the task Ss do the task in pairs. They should write as many things as they can think of.

Review answers Ss read their ideas aloud.

Possible answers

- 1 camera, map, hat, water bottle
- 2 sunglasses, towel, umbrella, sandals
- 3 comfortable walking shoes, camera, walking stick, water bottle, backpack
- C GROUP WORK Introduce the task Read the instructions and the questions aloud.

Do the task Lead a class discussion about each of the questions. Be sure all Ss participate. Encourage them to take notes.

Review answers Ask Ss to share the most interesting ideas they heard.

Documentary Teaching notes

RISKS ON THE JOB

Documentary summary

Students may know about some dangerous jobs. But some jobs that look easy and safe are not. The video shows three jobs that can have risks that we don't expect. The jobs of a musician, a pet store worker, and a professional athlete can have unexpected dangers. Students learn about the dangerous sides so that they can think about the risks before taking a job.

Language summary

Grammar	Vocabulary	Functional language
have to	Jobs	Offer help
Making predictions	Health problems	Ask for information about the problem
		Ask someone for help

BEFORE YOU WATCH p. 65

A **Introduce the task** Read the instructions and questions aloud.

Do the task / **Review the task** Discuss the questions as a class. Explain the vocabulary word *barista*.

B **Introduce the task** Read the instructions aloud. Point out that the exercise has two parts. Review the pronunciation of the words on the left.

Do the task Ss work individually to match the words to the definitions, then write the words in the chart.

Review the task Ss read their answers aloud.

Answers

1e 2a 3f 4c 5d 6b

Adjective	Noun	Verb
risky	risk	depend on
	training	expect
	volume	

C PAIR WORK Introduce the task Read the questions aloud. Direct Ss to the definition of *risky* in exercise B above.

Do the task Ss discuss the questions in pairs.

Review the task Ss read their answers aloud.

Possible answers

- 1 a construction worker / an electrician / a bridge worker = This is a risky job because you have to work very high from the ground.
- 2 a police officer = This is a risky job because you have to protect people in dangerous situations.

WHILE YOU WATCH pp. 66-67

A Introduce the task Read the instructions aloud.

Do the task Play the video. Ss do the task individually.

Review the task Read the answers aloud as a class.

Answers

Checked: athlete, musician, police officer, construction worker, pet store worker, taxi driver, firefighter, paramedic

B Introduce the task Read the instructions aloud.

Do the task Play the video. Ss do the task individually.

Review the task Ss take turns reading each sentence aloud with their answers.

Answers

1 clear 2 risks 3 rock star 4 risky 5 high-risk 6 before

C **Introduce the task** Read the instructions aloud. For the false statements, give Ss the option of rewriting the whole sentence with the correction or crossing out the error in the sentence and correcting it.

Do the task Play the video. Ss do the task individually.

Review the task Ss read the answers aloud.

Answers

- 1 Musicians depend on their hearing.
- 2 <u>Musicians</u> are four times more likely to have hearing problems than people in other jobs.
- 3 🗸
- 4 🗸
- 5 Construction workers get <u>fewer</u> injuries than pet store owners. / <u>Pet store owners</u> get more injuries than <u>construction workers</u>.
- 6 Athletes are strong, but they can still get injuries.
- D **Introduce the task** Read the instructions aloud. Ss will choose the words on the right to complete the sentence starters on the left.

Do the task Play the video. Ss complete the task individually.

Review the task Ss take turns reading the complete sentences aloud.

Answers

1e 2c 3a 4f 5b 6d

E **Introduce the task** Read the instructions aloud. Play the video after Ss have attempted the task

Do the task Play the video. Ss do the task individually.

Review the task Play the video for Ss to check their answers.

Answers

- 1 training 2 accidents 3 twist 4 hurt 5 injury 6 sports
- F PAIR WORK Introduce the task Read the instructions aloud. Ask for two volunteers to read the model dialogue aloud.

Do the task Play the video. Ss write their answers individually, then discuss their ideas in pairs.

Review the task Pairs present their ideas about making the jobs safer to the class.

Suggested answers

- 1 firefighter: wear safety gear, exercise, get training
- 2 musicians: wear ear plugs, practice for shorter amounts of time
- 3 athlete: play safer sports, take breaks, see a doctor regularly
- 4 chef: watch out for fires, wear protective clothing

AFTER YOU WATCH p. 68

A PAIR WORK Introduce the task Read the instructions aloud. Ss can focus on just the jobs mentioned in the video or think about other risky jobs.

Do the task Ss discuss the questions with a partner.

Review the task Ask volunteers to share their ideas with the class.

B PAIR WORK Introduce the task Read the instructions aloud.

Do the task Ss brainstorm ideas with a partner and write them down.

Review the task Ss share their answers with the rest of the class. Encourage them to write down other jobs they hear that they didn't think of.

Possible answers

animals: zookeeper, pet store worker, dog walker blood: nurse, doctor, paramedic heights: pilot, window cleaner, construction worker insects: exterminator, park ranger, landscaper loud noises: musician, disc jockey, factory worker small spaces: construction worker, electrician, miner

C GROUP WORK Introduce the task Read the instructions aloud. Tell Ss they will discuss the questions in groups.

Do the task Ss discuss the questions in groups of three or four. Encourage them to write down notes about the jobs listed and other jobs they think of.

Review the task Groups share their ideas with the class. Allow time for Ss to ask the groups questions.

Possible answers

lawyer: stress, sore back, angry clients office worker: sore back, cutting your finger, catching a cold/flu

photographer: twisting an ankle, hurting your back, loud noises, bites

taxi driver: getting in an accident, sore back, dangerous passengers

Documentary Teaching notes

EXTREME WEATHER

Documentary summary

Students learn that in some places, the landscape and the weather combine to create "extreme" weather. The video shows three kinds of extreme weather that can happen in some parts of the world. Droughts and hurricanes are a few examples of extreme weather and can cause other natural disasters such as wildfires and flooding. Students learn about some of the extreme weather that happened in North America in 2017.

Language summary

Grammar	Vocabulary	Functional language
be like	Weather	Ask for directions
Relative pronouns: who, which, that	Landscapes and cityscapes	Give directions

BEFORE YOU WATCH p. 69

A PAIR WORK Introduce the task Read the instructions aloud.

Do the task Ss describe to a partner the different landscapes they see and what the weather is like in each place.

Review the task Call on Ss to share their ideas with the

B Introduce the task Read the instructions aloud. Check that Ss understand all the vocabulary.

Do the task Ss do the task individually.

Review the task Ss read their answers aloud.

- 1 seasons 2 Wildfires 3 seasonal 4 pattern
- 5 Heavy 6 damage
- C | PAIR WORK | Introduce the task Read the instructions aloud. Tell Ss they will discuss the questions with a partner.

Do the task Ss answer the questions in pairs.

Review the task Pairs share their ideas with the class.

Possible answers

Different kinds of weather (I-r): - rainy and warm (spring), sunny and hot (summer), cool and dry (fall), cold with snow (winter)

Dangers: Too much rain (flood), dry and too much heat (drought), dry leaves and grass can burn (wildfires), heavy snow shuts down roads (blizzard), melting snow (flood)

WHILE YOU WATCH pp. 70-71

A **Introduce the task** Read the instructions aloud.

Do the task Play the video. Ss do the task individually.

Review the task Ss read the answers aloud.

Answers 2 b 1 a 3 a 4 b 5 b

B Introduce the task Read the instructions aloud.

Do the task Play the video. Ss do the task individually.

Review the task Ss read the answers aloud.

Answers

1 usually 2 part 3 landscape 4 die 5 low 6 warm

C Introduce the task Read the instructions aloud. If necessary, explain to Ss that they have to categorize the extreme weather sentences (put them in the correct columns) and put them in the order they're mentioned in the video.

Do the task Play the video. Ss do the task individually.

Review the task Ask for three volunteers to read the answers for each type of weather aloud.

	Answers						
	Drought	Flood	Hurricane				
	g	f	d				
	С	b	h				
	e						
	a						

D **Introduce the task** Read the instructions aloud. Clarify that Ss should write the kind of extreme weather in the first blank and the things that can be damaged in the other blanks.

Do the task Play the video. Ss do the task individually.

Review the task Ask volunteers to share answers with the class.

Answers

- 1 Extreme weather: hurricane/ flood; things damaged: cars, trees, houses
- 2 Extreme weather: hurricane / strong winds; things damaged: roofs, buildings, poles
- E Introduce the task Read the instructions aloud. Point out to Ss that several of the phrases in the second column could logically complete the sentence starters in the first column. Remind them that they have to listen carefully for the correct answers in the video.

Do the task Play the video. Ss do the task individually.

Review the task Ss read their answers aloud.

Answers 1 c 2 e 3 d 4 b 5 f 6 a

F Introduce the task Read the instructions aloud.

Do the task Play the video. Ss choose the best statement individually.

Review the task Ss share their answers aloud.

Answer

In some places of the world, extreme weather can happen.

AFTER YOU WATCH p. 72

A PAIR WORK Introduce the task Read the instructions and questions aloud.

Do the task Ss answer the questions with a partner.

Review the task Ask volunteers to share their answers with the rest of the class.

B **GROUP WORK Introduce the task** Read the instructions and the questions aloud.

Do the task Lead a class discussion about each of the questions. Be sure all Ss participate. Encourage them to take notes.

Review answers Ask Ss to share the most interesting things they heard.

C GROUP WORK Introduce the task Read the instructions aloud.

Do the task Ss work in small groups of three or four and come up with a plan.

Review the task Ask groups to present their plans to the class. Encourage others to ask questions about the plan.

DRAMA

Episode 1: Connections

Eduardo Look at that rain! Is it bad out there?

Eduardo Yeah. It's really bad Wow. It smells

great.

Rick Oh, good. It's my grandparents' favorite.

They make it all the time in South Korea. ...

Hey, is that mine?

Eduardo No. That's mine. That's yours.

Rick Thanks. Where are Noemi and Christina?

This is ready.

(Rick's phone rings)

Eduardo They're here!

Rick Yep. It's Noemi. Hey, Noemi.

Noemi Rick, where's Eduardo? Where's his phone?

We're downstairs in the rain! Open the

door!

Rick Eduardo, what's wrong with your phone? **Eduardo** Oh, no! Five calls! No sound! ... Um, yes?

Can I help you?

Christina Come on, Eduardo! Let us in! **Eduardo** Do you have food with you?

Noemi We have dessert!

Eduardo Dessert? Mmm. What is it?

Christina/Noemi EDUARDO!!!

Eduardo OK, OK. (sound of buzzer as Eduardo buzzes

them in)

Christina We're here! Let us in!

Eduardo Well, hello, ladies! And how are you this

evening?

Christina Fine. There's a lot of rain out there! **Eduardo** No, no! Over here. Umbrellas go here.

Christina Very Eduardo.

Eduardo Hey! What do you mean?

Christina Everything has its place in your apartment.

Eduardo OK, true.

Rick Come on. Dinner's ready.

Christina What's this?

Rick It's my favorite! Yoon family special ... with

rice and vegetables. Ta-da!

Noemi Oh, great! I love this!

Eduardo Oh! You know the Yoon family special? **Rick** I cook it a lot, and I always make extra for

Noemi. OK, guys. Let's eat!

Episode 2: Work and study

Noemi Ugh. Another Monday morning. Where do I

start? ... Oh, no! My calendar! Really!

Rick Noemi? Is that you? Is everything OK?

Noemi Yeah! I'm here! Everything's fine.

Rick Hey, I can't hear you very well. It's the

printer! What?

Noemi It's fine! Rick What?

I SAID, it's ... Ugh! No problem. I can text Noemi

you.

Rick What? Noemi It's fine! **Text message** It's fine!

Noemi OK, what am I doing? ... Oh, yeah. ... Wait.

> Are these new orders, too? ... Oh! I don't know. (pulls out her phone to text Rick)

Text message Hey, are these new?

Noemi "Yes. From my parents. In South Korea."

Really? ... (texting) OK. It's their business. And

they pay me!

(text message dings) Ugh, Rick. What does Noemi

he want now? ... (reading text) "There's more. Sorry." ... More? There are more

orders? ... (text message dings)

Text message [photo of papers on Rick's desk]

Noemi What is all that about?

Text message ???

Text message Wait a minute.

Text message Waiting...

Text message WAITING!!!

OK.... Noemi! Rick

Noemi What?

Those orders! Rick

Noemi These?

Rick Yes! They're the wrong ones. You need

these ones.

Noemi Oh, OK. And these?

Rick Not important. Start with these ones.

Noemi What about that picture? Rick The picture? What about it?

What are all those models? And that Noemi

textbook?

Rick Ah! Well, ... those are for my course.

Your course? What course? Noemi

Rick My design course.

Noemi Wait, what? A design course?

Rick Yeah. On Tuesday and Thursday nights. I

want to do something different, Noemi.

This isn't my business.

I know, but it's your parents' business, and Noemi

you're their son, so

Rick Yeah, and the job is OK, ... but I love design

and architecture.

Noemi Ah, and you don't love labels.

Rick Right. I do not love labels.

Noemi OK, Rick. Let's do some work. Then we can

get more coffee, and you can tell me all

about this design course.

Rick OK. Sounds good. Oh, no!

Noemi Yeah. Hard morning! I want that vacation! I

NEED that vacation!

Rick Maybe I need a vacation, too!

Episode 3: Let's move

Christina OK. So it's one and two and three ...

Noemi OK, ... one and two and three...

Christina Yes! And right and stop. Now turn! Good!

(phone rings) Oh! Sorry, Noemi. It's my daughter. Hi, honey? Are you at Aunt Lisa's?

•••

Noemi Oh, Eduardo!

Eduardo Oh, hey, Noemi! How's it going? **Noemi** Good, thanks! It's nice to see you.

Eduardo Yeah, it's great to see you, too. What are

you doing?

Noemi I'm learning some dance steps with

Christina.

Eduardo Oh! Is Christina here, too?

Noemi Yeah. Over there, on the phone with her

daughter. We come here a lot.

Eduardo Well, guess what? I come here, too. It has

a pool. I swim sometimes, and I also lift

weights now.

Noemi Oh, yeah? That's a lot of exercise.

Eduardo Yeah, well, I'm in a race.

Noemi You are?

Eduardo Yeah! It's next month.

Noemi Really? That's soon! Are you ready?

Eduardo It is soon. And, no, I'm not ready! ... I don't

know this gym very well. Can you give me

a tour?

Noemi Sure. I can show you around. Eduardo

Thanks a lot, Noemi.

Noemi Water?

Eduardo Thanks. So, dance?

Noemi Oh, I just want some exercise. But

Christina's great. I like it.

Eduardo Is she your teacher?

Noemi Yes and no. We watch a dance vlogger.

Eduardo What's a dance vlogger?

Noemi Well, it's a woman, Tanith. She's a dancer,

and she makes dance videos. There's a new

dance every day.

Eduardo Wow. Every day? Really? That's a lot.

Noemi I know, right? Christina watches her videos

every day. She loves them. But I only watch

them with her on Tuesdays.

Eduardo Yeah, every day is for *real* dancers.

Noemi Hey! OK, OK. I'm not a *real* dancer! But I'm

good. Well, pretty good. Hey, did we have a

plan for this Friday?

Eduardo The Friday night food trucks? Well, yes, we

did. And it's nice of you to ask me, Noemi!

Noemi Ha! Yes, OK. I'm asking you.

Eduardo It's this Friday?

Noemi Yep. So, do you want to go?

Eduardo Do you? **Noemi** I do! Yeah!

Eduardo Great. Then I do, too.

Noemi Great. ... Well, I need to ...

Eduardo Dance. I know.

Noemi Oh! But I didn't give you a tour!

Eduardo It's fine. Next time. Go!

Noemi OK, OK! Here I go! See you later.

Eduardo See you Friday! ... See you Friday.

Episode 4: Good times

Christina (answering the phone) Rick? Thanks for

calling me back.

Rick Hi, Christina. What's up?

Christina What's up? Well ... the party, Rick! Rick Ha, I know! So, are you ready?

Christina Almost. Eduardo is here.

Rick Oh, tell him "hi."

Christina He can hear you, Rick.

Rick Oh. Hi, Eduardo.

Eduardo Hi, Rick.

Rick Hey, Noemi still doesn't know?

Eduardo Nope. She has no idea.

Christina Rick, you're bringing the pizzas, right? Yeah, no problem. I know the best pizza Rick

place. It's on my way. What else?

Um I think we have everything. The cake, a Christina

bouquet of flowers, the gift card ...

Rick What gift card?

Christina What? You don't have the gift card?

Wait, wait, I have the gift card. It's music. Eduardo

Noemi loves music.

Rick Music? Great idea!

Eduardo Yeah. All we need is Noemi for her big

birthday surprise!

Christina Yeah! Where is she right now? Do you

know?

Eduardo I do. She's at the gym. Wait, hold on. She

was at the gym, but this post is about an

hour old.

Hmm. Oh, no! Um, Rick, can go to the gym Christina

and tell us if she's there?

Rick But, she'll see me! What am I going to tell

her about the pizzas?

Christina Uhh, tell her that they're for you. You're

really hungry.

Rick Good idea! OK. See you soon!

Eduardo (noticing a new post on his phone) Oh!

Noemi just left the gym. She just posted,

"Great workout!"

Christina Oh! So she's probably leaving there. I'm

texting Rick to tell him NOT to go to the

So is Noemi coming here after the gym? Eduardo

Christina Yes! I asked her to come over to meet

my new office assistant. She helped me

choose him.

Eduardo Ah, but he won't be here.

Christina Nope. He's starting next week. Can I help

you with that?

Eduardo Thanks.

Rick Hey, it's me! With the pizzas. Christina Did you get my message?

Rick What message?

Christina About Noemi. She left the gym.

Rick I know. I was there, but she wasn't. Is she

coming now?

Christina I don't know. Eduardo Where is she? Noemi Where's who?

AII Surprise! Happy birthday!

Noemi Really? For me?

Eduardo Oh, and we all got this for you.

Noemi What's this? Rick Open it!

Wow! You guys! And you bought me a Noemi

cake, too!

Christina Yeah, Noemi. It's your birthday. We love

you!

Noemi Aw. What a nice surprise. Rick Really? It was a surprise?

Yes, really. ... OK, look. I need a photo of Noemi

this.

Christina Good idea ... Eduardo?

Eduardo I got it! ... OK. **Christina** Oh, get the sign.

Eduardo OK. ... You come here ... OK, everybody

ready? Say "cheese!"

All Cheese!

(sound of camera)

Eduardo Perfect.

Episode 5: Firsts and lasts

Noemi Hey, Christina! Lunch is here!

Christina Hi, Noemi.

Noemi Wow! A real photo album? With real

photos!

Christina Yeah, it's a gift for my dad! For Father's Day.

But it's a lot of work!

Noemi I can see that! Can I help?

Christina Yes, please! But can we do this and then

have lunch?

Noemi OK. Good idea. We'll work faster! So tell me

about this gift.

Christina Well, my parents love photo albums. When

I was little, they made one for every big event: my first year of school, my 16th birthday, my first year at college, when I graduated... When Marina was born and they became grandparents, they made a

big one.

Noemi I understand that. Those are big events in

your family.

Christina Yes, but they also made an album when I

learned to drive and got my first car, and another one when I got my first apartment.

Noemi Ha, OK, I see. They really love photo

albums.

Christina Yes! But *this* album is all about my parents'

trip to New York last summer.

Noemi What did you do with your parents in New

York on day one?

Christina Day one. Hmm. Oh! We went to Central

Park. It was beautiful.

Noemi Great. OK. What about day two?

Christina Hmm, day two we went to ... Fifth Avenue.

No, wait, we went to Times Square first. To

get tickets.

Noemi To see a play?

Christina Yes! My parents got tickets for all of us.

Marina was so happy that day.

Noemi OK, Times Square, Fifth Avenue, and a

Broadway show. Got it. Day three?

Christina Day three, we went to the Statue of Liberty

on the boat.

Noemi Oh, I LOVE the Statue of Liberty. It's so cool.

Christina It really is. On day four, we went to the

Empire State Building. My mom thought it was dangerous to go up so high, but at the top, she loved it. Then we went shopping

and had an amazing lunch.

Noemi OK. Day five?

Christina Well, on day five, my parents left. Marina

was so sad.

Noemi Wow, you did a lot! Well, this is good,

Christina!

Christina Now what?

Noemi Now we look at the photos and organize

them into days. One group for each day. Then, for each day, we'll choose ten

photos.

Christina OK!

• • •

Noemi So, there it is! There are the 50 pictures for

your photo album.

Christina Great! Fifty is perfect.

Noemi Oh, look at the time! Back to work.

Christina Oh, no, really? Well, thank you, Noemi. I

mean it.

Noemi Here's your sandwich.

Christina You fix my life, AND you bring me lunch.

You're amazing!

Noemi What are friends for?

Christina Well, you're a *good* friend. Say hi to Rick for

me!

Noemi OK. See you soon.

Episode 6: Buy now, pay later

(sound of Rick's phone ringing on other side of Eduardo's door)

Eduardo Rick?

Rick (from other side of door) Yeah, sorry. My

phone never stops. Can I come in?

Eduardo Sure. Door's open.

Rick Wow. What is this? "Eduardo's House of

Soccer"?

Eduardo Ha ha. Very funny. I needed to order

some new soccer gear, and I found this website – Non-stop Soccer. And there

were so many great sales!

Rick Uh-oh.

Eduardo What do you mean "uh-oh"?

Rick Look at all of this extra stuff! Did you

really want to buy all this? Are you

going to use all of it?

Eduardo I'm going to return most of it.

Rick (picking up a sports juice bottle) Ooh!

Can I have one?

Eduardo Yeah, sure. Go ahead. **Rick** So, how did this happen?

Eduardo I needed some new soccer gear, I

ordered online, and it's great.

Rick What about this? Can you return this? **Eduardo** I hope so. I don't need a net! But it

came with the ten soccer balls.

Rick Ah-ha! Now I see. It was free with the

soccer balls.

Eduardo Yeah, exactly.

Rick But ten soccer balls?

Eduardo I know! It was an online thing. I only

wanted three, but it was ten for the price of three. I had to do it! And then with teb soccer balls, the net was free

... and those T-shirts.

Rick No way! Are there ten T-shirts, too?

Eduardo Yeah. How did you know?

Rick Eduardo, this is for a soccer *team* – ten

balls, ten T-shirts, a net. Wait. Did you

get one or two nets?

EduardoTwo! One is still inside the box.RickI see. Wow. And the sports drinks?EduardoYeah, that was another online thing.RickBut you don't need all these! You're just

one player!

Eduardo I know, I know. But hey, I saved five

dollars on those!

Rick Oh, well, if you saved five dollars

Eduardo It was the soccer balls!

Rick So now what?

Eduardo I'm going to return most of the balls, all

of the T-shirts, and one of the nets.

(sound of knocking at the door)

Eduardo Uh-oh. **Rick** Who is it?

..

Delivery guyEduardo Sousa?EduardoYou found me.Delivery guySign here, please.EduardoAnd who is this from?Delivery guyNon-stop Soccer.

EduardoOh, no. Non-stop Soccer is non-stop.Delivery guyGood luck with the game! Go team.RickEduardo, you have a problem.

Eduardo You think?

Rick No more online shopping for you! **Eduardo** OK, OK. Help me with these return

labels.

Rick And then we're closing your account at

Non-stop Soccer. ... This stuff is *good*!

Episode 7: Eat, drink, be happy

Noemi Ugh, Rick. That was a *long* day! I am so glad

it's Friday.

Rick Yeah, me, too. Work was crazy this week

and I had classes three nights this week and I have to do two projects for next week.

Noemi Two projects for one design course? That's a

lot.

Rick Here. **Noemi** Thanks.

Noemi I love eating outside. And it's my first time

here!

Rick Yeah? I went last month. The food is good.

Noemi Well, that's good!

Rick When's Christina coming?

Noemi Soon I hope. But I don't have a text from her

yet. Oh, and what about Eduardo?

Rick What about him, Noemi? **Noemi** Hey! Come on. Be nice.

Rick Eduardo, my man, how's it going?

Eduardo Hey, Rick! I'm all right, man, I'm all right.

You?

Rick Good. Good. **Eduardo** Hey, Noemi.

Noemi Hi, Eduardo! You made it!

Eduardo Yes, yes I did. Tonight is also soccer night!

And I have my new gear!

Noemi Cool! I just bought some new gear, too.

Eduardo For soccer? You play soccer?

Noemi Yeah! Defender on my college team,

actually.

Eduardo Well, all right. Are you going to join us

then? We need more players.

Noemi Great! Count me in.

Rick Yeah, right, well, before we all go play

soccer, can we eat?

Eduardo Yes, let's eat! So, what do we have tonight?

What do you think, guys?

Noemi Hmm, I'm not sure. I'm a vegetarian, you

know.

Eduardo No, I didn't know. So, no barbecue for you

then, huh?

Noemi No, but the noodle dishes look good. **Christina** Oh! I am so sorry I'm late, you guys! Busy

busy day. Hey, this is great!

Noemi I told you, Christina! Aren't you glad you

came now?

Christina Totally. Hmm. It all looks so good!

Eduardo That's for sure. And I am really hungry. That

fried chicken looks fantastic! And that spicy

sauce they make. Perfect.

Christina Ooh, Mexican! Fish tacos with grilled

salmon. That's my favorite. Rick, are you

ready to order?

Rick There are too many choices. I can't decide!

Christina Well, do you like to eat spicy things?

Rick Not really.

Christina So maybe Mexican food isn't a good choice

for you. It's usually pretty spicy. I like spicy

food, so...

Eduardo Same thing with barbecue. It's not the same

without the spicy sauce.

Rick All right. So it's noodles for me then, too!

Eduardo You guys are so boring! ... This chicken is

delicious!

Here, try some, Noemi! The sauce, not the

chicken.

Noemi Just the sauce. ... Wow. Hot! But really

good.

Eduardo Right?

Rick Need some help with that, Eduardo?

Eduardo I got it. I got it. ... Yes? Hello? ... Eva? ...

Back in a minute, guys.

Christina Hey, what's up with Eduardo?

Rick I don't know. He's talking to his sister Eva, so

maybe something's happening with her or

their family.

Christina Eduardo? Is everything OK?

Eduardo Well, my life is about to change.

Episode 8: Trips

Eva 257 Second Street. Hmm ...

Woman Excuse me?

Eva Oh!

Woman Sorry! You just look ... well ... Are you a

tourist? Are you lost? Can I help you?

Yes. I just got out of a taxi. Where am I?

Woman In the East Village.

Eva Oh, good. The East Village.Woman Where are you going, honey?Eva Uh, to my brother's apartment.

Woman Do you know the address?

Eva Yes! I wrote it here before I left Brazil, but I

can't read it now!

Woman If you show me the address, maybe I can

help you. ... Is this a two or a seven?

Eva I think... two.

Woman OK, great. If it's a two, then you're on the

right street.

Eva Oh, good!

Woman Let's use the phone to find the address.Eva Thank you! My phone doesn't work here.

Woman Oh?

Eva It's my phone from Brazil. It doesn't work

here.

Woman Hmm. I don't see the address on the map.

... I know! We can call your brother on my

phone.

Eva Yes, yes! This is a good plan. Thank you. ...

If I can find his number...

Woman You have a lot of notebooks!

Eva Yes, they help me organize my life. A-ha! I

have it.

Woman What's the number? **Eva** 917-555-2650.

...

Eduardo Hello? Eva Hello!

Eduardo Uh, hello. Who is this, please? **Eva** It's me, Edu! Your sister!

Eduardo Eva!

Eva Yes, Eva! How many people are you waiting

for?

Eduardo But you're calling from a local number. Are

you at the airport? Do you want me to pick

you up?

Eva No, I'm in the city now. But I'm lost! This nice

woman is helping me.

Eduardo Oh, that's so nice! Thank you, ma'am. ...

That's right! Your phone doesn't work here.

Eva I know, I forgot, too. But it's OK. I'm talking

to you now. Edu, can you please tell me your address. I can't read it here!

Eduardo Haha. Yep, that's my sister Eva. It's 257

Seventh Street, apartment 3B.

Woman *Seventh* Street? Like the number seven?

Eduardo Yeah, Seventh Street.

Eva Edu, are you sure it's Seventh Street? This

really looks like a two.

Eduardo Eva, I know my address. It's 257 Seventh

Street, number 3B. So, do you know where

you're going now?

Eva Yes, we do.

Eduardo Great. See you soon. And thank you so

much, ma'am.

Woman You're welcome. I'm happy to help.

Eva OK, I'm coming! Bye-bye, Edu. – You were

right! It's Seventh Street, not Second Street!

Woman Well, we're on Second street now, Seventh

street is only five blocks away. Look ... Turn left at the corner and walk up five blocks to Seventh Street. I don't know if 257 is left or right. You'll have to look at the numbers when you're there. It's about ten minutes.

OK?

Eva OK. Thank you! You are very kind.

Woman No problem! Good luck, honey.

Episode 9: Looking good

Noemi Hi, Eduardo! Are you ready?

Eduardo Uh, yeah.

Noemi Well, can I come in?

Eduardo Oh, yes! Sorry. ... This is my sister, Eva. Eva?

Eva Oh. *Sim?* – Oh, hi! **Noemi** Hi! I'm Noemi.

Eva Hi, Noemi. Nice to meet you.

Eduardo What's all this, Eva? We have a visitor. **Eva** Oh, sorry. My suitcases don't fit in my

bedroom.

Eduardo What? They don't fit?

Eva No, it's really small in there. It's smaller than

my bedroom at home.

Eduardo You're a guest here!

Eva I know. I know. But what can I do? There's

no space.

Eduardo No space? For what? What *are* all of these

things?

Noemi Wow cool!

Eva See! Your friend likes them! **Noemi** What are these for, Eva?

Eva They're for my audition! Do you like it? **Noemi** Yes! An audition? You're going to be in a

show? TV or theater?

Eduardo Wait! What audition? You have an audition? **Eva** Well, not yet. But soon! I'm here to act! I'm

an actor, Edu!

Eduardo Ugh. Look, that's great, Eva, but if you are

going to live here, you can't have your things all over the apartment. I mean, I live

here, too!

Eva Come on, Edu. What's your problem?

Noemi "Edu"? I like it! Edu. Edu.

Eduardo My problem is your hat, your scarf, your

clothes, your makeup, your necklace ... and whatever THIS is... are all over my

apartment!

Eva What do you think of this, Noemi? Does

this dress go with this hat? Is the dress too

colorful?

Noemi It's beautiful, Eva. But your brother is right. **Eva** Yes, I know. . . . Oh, Edu. You were more

relaxed before you moved to New York.

Eduardo Oh, come on, Eva. What do you mean? I

don't want to live in a mess. If you live here,

you follow the house rules, OK?

Eva And what are the house rules, big brother?

Eduardo Well, rule number 1: *Your* things go in *your*

bedroom. Not in my bedroom. Not in the kitchen. And NOT in the living room. Look,

I'm sorry, Eva. It's just that ...

Eva It's OK. I'm fine. I'll take care of it. **Eduardo** OK. We'll leave you alone then.

Eva Oh, Edu?
Eduardo Yeah?

Eva This is for you. A present. For letting me stay

here with you.

Eduardo Oh, thanks, Eva. ... Oh, wow! ... Sunglasses!

I love them!

Noemi They're nice!

Eduardo Thanks, Eva. Really.

Eva What are the other house rules?

Eduardo Oh! There's just that one.

Eva Good! Because it's going to be the hardest

one!

Episode 10: Risky business

Rick Hey, Noe – Oh! That was close!

Noemi Yes, it was. Too close. Be careful, Rick. I did

that last week and I lost my desk calendar with all of my notes on it. This time it might be all of these orders! ... So is that for me?

Rick Yes! Where do you want it? **Noemi** Here ... let me ... Ow!

Rick Noemi! Are you OK? What's the matter?

Noemi Owwww!

Rick Noemi, where exactly does it hurt? **Noemi** It's my back. The pain is killing me!

Rick How can I help you?

Noemi Just give me a minute here. I'll be OK. ...

Owww!

Rick Noemi! What's happening? ... I'm calling

911.

Noemi No! You don't have to call 911.

Rick Yes, I do. I don't know what else to do. If

you hurt your back badly, we have to get

you to a hospital immediately.

Noemi No. No. I don't have to go to the hospital.

Rick Look. I'm calling 911, OK?

Noemi Rick!

Rick They'll send the paramedics. They'll know

what to do to help you.

Noemi Ugh... OK. OK.

. . .

Operator Nine-one-one operator. What is your

emergency?

Rick Well ... well, my friend ... she needs help.

Operator OK. What is your full name?

Rick Rick. Uh, I mean, Richard Yoon.

Operator OK, Mr. Yoon. Can you tell me the problem?

Rick Yes. It's my friend. She can't move. Something's wrong with her back.

Operator OK. Is she in a safe place?

Rick Yes, she is.

Operator OK. Don't move her. The paramedics are

on their way. I see you're at Yoon Printing

House. Is that right?

Rick Yes, we both work here. Hey, how soon will

they be here?

Operator Probably about five minutes, Mr. Yoon.

Rick OK. Thank you.

Noemi Are they coming, Rick?

Rick Yes, don't worry. They'll be here very soon.

Noemi OK. Maybe I can ...

Rick No! Don't move! You have to stay in one

place. Please, Noemi. I know it hurts, but

you can't move.

Noemi OK. Ugh. Why did I have to play soccer in

college!

Rick This injury is from college?

Noemi Yeah. Can you believe it? I was a captain of

a soccer team. It was the last game of the year. Twisted my ankle and fell in a strange way and bang! I hurt my back really bad.

And the rest is history.

Rick That's terrible. Maybe this is a different

problem. I mean, that was so long ago.

Noemi Yeah. And look! I'm still having problems

with it. Most of the time, I just have a stiff neck, but it gets worse when I feel stressed.

Rick Well, then you have to stop feeling so

stressed. I mean when I was in college, I had this really bad year. My stomach was bad all the time. I just had to stop working

so hard.

(Rick's phone rings) Oh, they're here! – Yes?

Yes, we're on the second floor. – Stay!

Noemi Ha! Yeah, OK. I'll just stay here.

Rick We're up here! – I'm afraid you may have to

change your vacation plans, Noemi.

Noemi No way! I will be better for my vacation.

You'll see!

Rick I know you will!

Episode 11: Me, online

Eduardo Hey, Christina!

Christina Hey, Eduardo! How's it going?

Eduardo Good, thanks. And you?

Christina Great!

Eduardo Hey, thanks for meeting me here.

Christina Yeah. So what can I help you with, Eduardo?

Eduardo Well, I know you're good at technology,

social media, stuff like that. So, I thought, maybe you can help me. Actually, help my

sister.

Christina Oh, yeah! Your sister is here now. What's her

name again?

Eduardo Eva.

Christina Yes, Eva. How is everything going with Eva?

Eduardo Well, to be honest, it's been a little difficult.

She's never been the easiest person to live

with.

Christina What do you mean?

Eduardo Well ... it's hard for her to focus on ... her

life here. She needs a job.

Christina Has she ever had a job?

Eduardo Well, kind of. In Brazil, she worked in my

parents' store. So she's worked, but she's

never looked for a job before.

Christina But she's had a job. She has some

experience as an employee. That's

important.

Eduardo Yeah, but, I don't think she was the best

employee.

Christina Has she looked at any online job sites here?

Eduardo That's the other problem. She's always

online, but I don't think she's looking for a job. She's an actor, and her online image is important. But I don't know if she's thinking

about that.

Christina You're right. Your online image is important,

especially if you're looking for a new job. And for your sister, she can use social media and her online image to help find a job. Has

she ever uploaded any videos?

Eduardo I don't know. Is it important?

Christina Yes, if she wants to show her work. She's an

actor! She has to be on camera! ... Hey! I know! Why doesn't she do a vlog?

Eduardo A vlog? Really?

Christina Yeah. Her life is interesting. People like to

watch videos about other people. I watch this dance vlog every day because I like to

dance.

Eduardo Oh, yeah. Noemi told me about that.

Christina So what about an actor's vlog?

Eduardo Huh. I've never heard of an actor's vlog. **Christina** Well, why not? Something like: "From Brazil

to New York: An Actor's Guide"!

Eduardo Wow! That's not a bad idea, Christina.

Christina Yeah?

Eduardo But how? I mean, how could she film it?

Christina With her phone!

Eduardo Ah ...

Christina What's wrong?

Eduardo That's the other problem. Her phone

doesn't work here. It's on a Brazilian number. I haven't had the time to take her

to a phone store to get a new one.

Christina Eduardo! That's easy to fix. She doesn't need

a new phone. Send her to my office.

Eduardo Really?

Christina Yeah! We'll fix her phone, check her camera,

and film her first vlog.

Eduardo Wow. That's great. Thank you so much,

Christina.

Christina No problem. I love this stuff!

Eduardo OK. She'll call you tonight. I promise. I have

to go, but thank you so much.

Christina No problem, Eduardo. It'll be fun!

Eduardo You're the best, Christina. Bye.

Christina Bye.



Episode 12: Outdoors

Eduardo Well, hello!

Rick Hello! Well, I'm ready for the storm! Noemi We can see that. What's it like out there

Rick Wet, but not too bad. But the sky looks really stormy. It's going to be bad later

tonight.

Noemi Hey, where were you today, Rick? You

weren't at the office.

Rick Yeah. I know. I... well, I have some news.

Christina Oh. What's up?

Rick Well, you know I'm taking that design

course, right.

Noemi Yes, Rick, we know all about that. Rick Wait. This is about you too, Noemi.

Noemi What do you mean, Rick?

Well, I've decided to change careers. I'm Rick

going to be an architect!

Eduardo What? Really? That's cool, but what about

your parents? I mean, you're running their business. What are they going to say?

I haven't told them yet, but I have to do this. Rick

I love my design course. It's me. The label

business isn't me.

Christina Wow! That is big news.

But, wait, Rick, what does this mean for the Noemi

business? What about me? My job?

Rick Well, I've thought about it a lot, Noemi.

Would you like to be the new boss?

Noemi Me? The boss?

Rick Yes, you. You're doing an amazing job.

You're much better at this work than I am.

Noemi But I'm not a Yoon, Rick. What will your

parents say?

Rick They love you, Noemi. You know that. They

> think you're the best. We all do. You could hire an assistant, someone who can really help, and that would make the job less stressful. Look, just think about it. You're going to the Adirondacks next week for vacation. You can take some long walks, think about what it's like to be the boss.

Decide when you come back.

Noemi Wow. That's a lot to think about on

vacation.

Eduardo I think it's great, Noemi.

Noemi Thanks, Eduardo. **Eduardo** Good for you!

Noemi What about you? Are you doing OK? **Eduardo** Do you mean about my sister?

Noemi Yeah.

Rick Ooh! Yeah, Eduardo? How's it going with

Eduardo Yeah, it's good now. Christina is helping her

> with her online image. She even helped her set up a vlog, and she's gotten a thousand

followers! It's amazing!

Noemi Christina, that's fantastic!

Christina It's nothing, really. Eva's a nice person. I'm

happy to help her if I can. Is she going to be home soon, Eduardo? She wanted me to show her a few more things, but I have to

pick up my daughter soon.

Eduardo I don't know. She had an audition today.

Rick Really? That's cool! And she has a vlog now, too? Maybe I'll, uh, you know, check that

(sound of thunder from outside)

Christina Wow. Thunder and lightning! I have to go

now, guys. I'm worried about Marina. Her dance class is over at eight, but this storm is

out, to, uh, you know, to see what it's like.

going to be here soon.

(their cell phones buzz)

Text message Weather alert for New York City.

Hurricane Eva is on the way. Heavy traffic and

bridges closed.

Rick Hurricane Eva?

Eduardo Hurricane Eva – that's like my life!

Christina Here I go, into the storm! Anyone want to

join me?

Eduardo Yeah! Let's all meet Eva at the café. I'll send

her a text.

Rick OK! Great idea!

Eduardo All right, guys, are you ready? Let's go.

Rick Yeah, let's do this!

Eduardo Hey, don't forget this! Your new life is in

Rick Yes, yes, it is. And I'm ready!



VIDEO SCRIPTS

DOCUMENTARY

Unit 2: 24 Hours in Tokyo

Japan is called "Land of the Rising Sun". But in Tokyo, some people are awake before the sun and everyone else. By 3:00 in the morning, the Tsukiji fish market opens—the biggest fish market in the world. By 5:00 in the morning, workers buy fish for their restaurants. Large tuna like these can sell for hundreds of dollars.

Meanwhile, other people in Tokyo wake up and have breakfast. In Tokyo, the subway doesn't start until 5 in the morning, and the train drivers start their day. Around 7 a.m., the morning commute begins. Over eight million people take the subway trains every day. But the amazing thing is, the trains are almost always on time! At noon, workers often have a "bento box" for lunch. But sometimes people enjoy a traditional Japanese tea ceremony, or ... a visit to a non-traditional "cat café"! Here, you can enjoy a cup of tea and a kitten.

In the afternoon, young people crowd into the Harajuku district, famous for its shopping and fun fashions. As the sun sets over Tokyo Tower in the evening, fans go to the Tokyo Dome to watch their favorite baseball team.

Because a lot of people work late, important meetings often take place over dinner. Perhaps these people are eating some fish from the Tsukiji market!

Karaoke is a popular activity after dinner. And the young people who went to Harajuku earlier in the day now crowd into clubs to watch live music.

When it's late at night, people head home through Shibuya, one of the busiest crossings in the world. If they are later than 1 a.m., they miss the trains, but they can take a taxi. And two hours later, the fish market opens up again.

Unit 4: A year of festivals

Around the world, in every season, people go to festivals. Late January to early February in Hong Kong is an exciting time. It's Chinese New Year!

Before the New Year starts, people buy flowers from the flower markets. People give gifts of money, fruit, and flowers. There are dragons dancing, and, at the end, a huge fireworks show!

In the beautiful mountains of Switzerland, you can visit a spring festival in the town of Interlaken. At the Classical Music Festival, young artists from all over the world come and perform in concerts. They play the piano, ... the trumpet, ... and the violin. And they enjoy Swiss food, like a melted cheese dish, called *fondue*.

In South American countries like Ecuador and Peru, the month of June is winter. And on June 24 people celebrate the winter solstice, or the day with the fewest sunlight hours. The celebration is an important ceremony from centuries ago in the ancient Incan Empire. There's music, dancing, and costumes ... and of course, more fireworks.

Finally, a unique festival takes place in New Mexico, in the United States. In early October, people from all over the world come to see the hot air balloons at the Albuquerque Balloon Fiesta. There are over 600 balloons, balloon races, and rides. At Albuquerque's Old Town, hungry visitors can enjoy delicious Mexican food. And then, at the end of every year, many countries celebrate the same festival. The last day of December is when you can see fireworks in Australia, ... Singapore, ... the UK, ... Brazil, ... the USA, ... Canada, ... and Mexico. Happy New Year!

Unit 6: The end of the mall?

It's the year 2025. Where are you going to do your shopping? Online? By drone delivery? At a mall? Probably not. And here's why.

Lately, big department stores in malls are closing their doors. In fact, 25 percent of the malls in the U.S. are going to close by the year 2022. A lot of people say online shopping is killing the mall. Certainly, online shopping is hurting sales at the mall.

Online shopping lets people find good deals, and online shops often mail things to you for free. How can stores compete with that?

People also spend more on transportation ... and food these days, too. That leaves less money for the kinds of things you buy at the mall: like clothes, ... electronics, ... and fun things you don't need.

And young people today prefer to spend money on experiences, not things. They spend on travel, ... sports, ... and hobbies.

For malls to survive, they are going to have to offer new things, like they already do in some countries: nice restaurants, ... grocery stores, ... spas and nail salons ... gyms and more.

So are malls going to disappear completely? Probably not. People still like to go to the store ... and touch and see things in real life. But what is the mall of the future going to look like? Is it going to be mostly a place to buy things, or to buy experiences?

Photocopiable © Cambridge University Press 2019

Unit 8: Vacation time

If you're like most people, you're really busy, and you work or study a lot. Finally, there's time for a vacation! But which vacation is right for you? Here's the advice we gave about three different places.

Cindy is from New York City. And she's a lawyer. She's going on a business trip to Beijing, China, for a week. She plans to stay for an extra weekend to do some sightseeing. With only a weekend in Beijing, Cindy should see the Forbidden City ... and Tiananmen Square on that Saturday. Then she can take a taxi to the Temple of Heaven. On Sunday, she should see the Great Wall of China. And after all that sightseeing, Cindy will be hungry, of course. She should try some delicious Peking roast duck. She can look in a guidebook for restaurants, or she can ask her Chinese coworkers for the best local

Josh and his family live in New Jersey in the USA. They don't want to go far away for vacation. For them, we're suggesting a trip to the Jersey Shore. It's only a two-hour drive from where they live. They have a dog, so they can rent a house near the beach. Also, they don't need to go to restaurants, because they can cook at the house. And the whole family can go to the boardwalk ... and enjoy the activities ... and the delicious snacks.

And finally, Tina and Mark want an adventure for their vacation. They like hiking, so we're suggesting a trip to Spain. There are many beautiful places in this country to hike. Some of the hikes are a little challenging. But Tina and Mark have a lot of experience, and they're excited to use their new equipment.

With so many places to see and so many things to do, the choice for *your* next vacation won't be easy. Happy traveling!

Unit 10: Risks on the job

There are a lot of different jobs, such as an office worker, ... a police officer, ... and a driver. Are these jobs risky? Maybe.

Of course, the danger of some jobs is sometimes very clear. Like the job of a firefighter. Or a bridge worker. Or a paramedic.

But some jobs have risks we don't expect. For example, the job of a musician. Musicians depend on their hearing. But because they have to perform all the time – and at high volumes – they often have problems with their hearing. Professional musicians are four times more likely to have problems with their hearing than people in other jobs. The job of a rock star has its risks.

What are some other risky jobs? What about ... a pet store worker! They have all kinds of injuries on the job, like cuts and bites. In the U.S., there are over 10,000 injuries to pet store owners every year. That's four times as many injuries as construction workers get!

Professional athletes also have high-risk jobs. Athletes are strong, but they can still get injuries. Athletes have to work very hard when they're training. Sometimes accidents happen and athletes can twist an ankle, hurt their shoulders or arms, or get a head injury. And an injury for an athlete can mean they won't ever play sports again.

So next time you think about someone's job, think about some of the risks. Jobs can look easy or safe, but there can be dangerous sides to them, too. And you will have to think about that risk before you take the job.

Unit 12: Extreme weather

Seasonal weather usually follows a pattern, but it depends on where you live.

In some parts of the world, it is rainy for part of the year or else it's very dry and hot. In other places, there are four seasons, and one season usually includes snow. In some places, the landscape and the weather combine to create "extreme" weather.

In places like California and Australia, if there isn't any rain for a long time, a drought can happen. High temperatures can make it worse. Plants die. Lakes dry up. If it gets windy, sand storms can happen. Dry heat and wind can cause fires, like the wildfires in California in 2017. And then, sometimes, droughts can last for a very long time. It takes years of rain to end a drought. But then there can be too much rain! Heavy rain or melting snow can cause floods. Places where the ground is low and near a river can flood. That's why Houston, Texas, flooded after Hurricane Harvey in 2017. Floods can cause a lot of damage. Cars and houses are all in danger in a flood. It took a long time to clean up after this flood.

And then, there are hurricanes. A hurricane is a tropical storm that has very high winds. Hurricanes usually happen over oceans that are warm. When the wind begins to spin, the warm water spins with it and becomes very powerful.

Hurricane Irma caused a lot of damage to the Caribbean islands. Can you guess when? Yes, in 2017. North America certainly saw a lot of extreme weather that year. And all over the world, extreme weather seems to be on the rise. But one good thing about the weather is that it will always change.

This page has intentionally been left blank.

This page has intentionally been left blank.